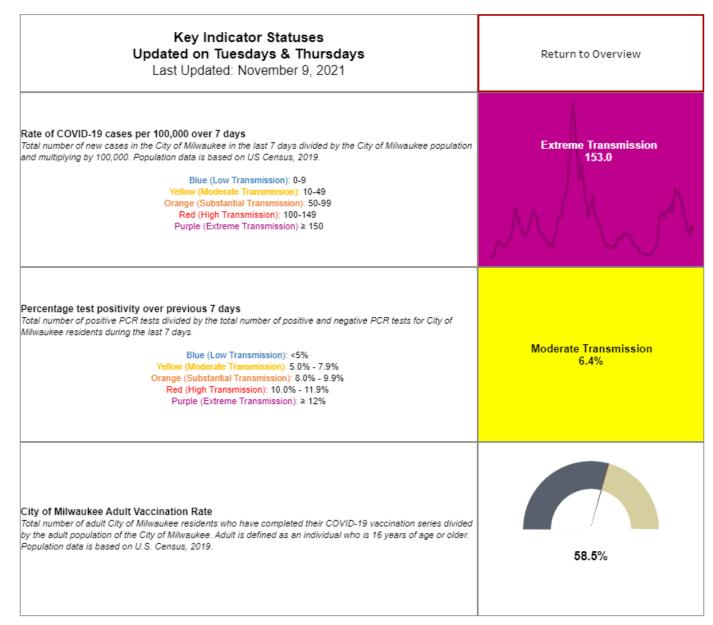
CITY OF MILWAUKEE HEALTH DEPARTMENT COVID UPDATE KIRSTEN JOHNSON, MPH, CPH, CHES COMMISSIONER OF HEALTH

Public Safety & Health Committee | November 2021





*Note that these metrics are preliminary and may be improved based on best practices for the City of Milwaukee *Metrics exclude last 4 days of data due to delays in reporting.

COVID-19 DASHBOARD

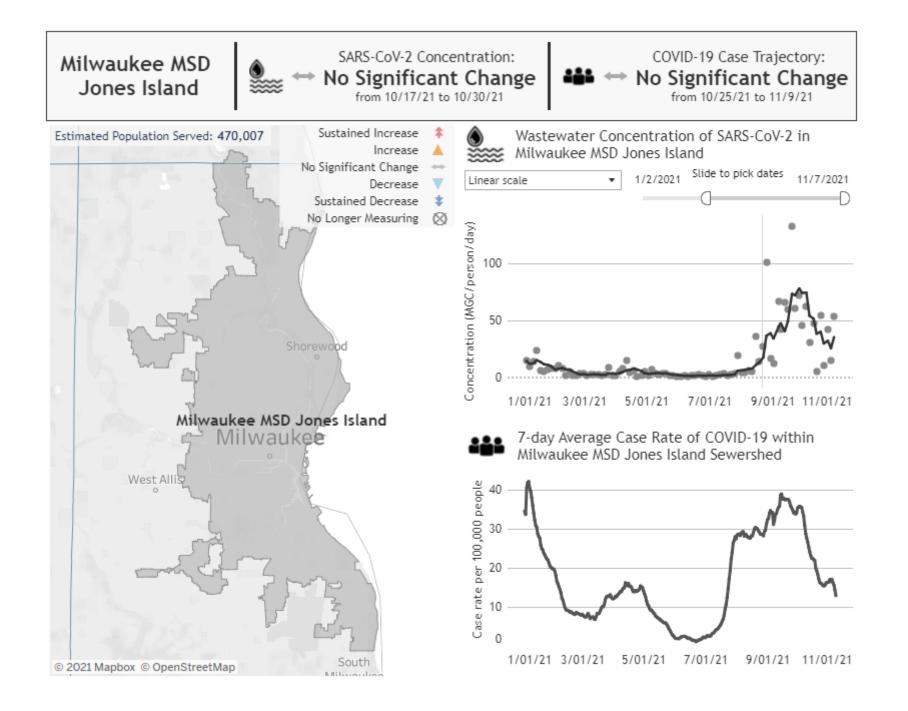
Moving Milwaukee Forward Safely Gating Metric Review September 9-November 10



| Metric | Status – Sep. 9 | Status – Sep. 16 | Status – Sep. 23 | Status – Sep. 30 | Status – Oct. 7 | Status – Oct. 14 | Status – Oct. 21 | Status – Oct. 28 | Status – Nov. 4 | Status – Nov. 10 |
|--|---|--|---|---|---|---|--|--|--|--|
| | | т | his metric determin | nes current disease | burden. Increased | burden increases | rates of transmissi | on | | |
| Rate of COVID-19 cases per 100,000 over 7 days | Purple Extreme Transmission 254.5 | Purple Extreme Transmission 277.6 | Purple Extreme Transmission 351.6 | Purple Extreme Transmission 313.5 | Purple Extreme Transmission 290.6 | Purple Extreme Transmission 242.8 | Purple Extreme Transmission 181.6 | Red High Transmission 135.2 | Red High Transmission 126.6 | Purple Extreme Transmission 158.8 |
| | | This met | tric determines per | cent positivity. Pe | rcent positivity ind | icates test availabil | ity and transmissio | on trends | | |
| Percentage test positivity over 7 days | Orange Substantial Transmission 9.6% | Red High Transmission 10.0% | Orange Substantial Transmission 9.1% | Orange Substantial Transmission 8.6% | Orange Substantial Transmission 8.5% | Orange Substantial Transmission 8.3% | Yellow Moderate Transmission 6.9% | Yellow Moderate Transmission 5.5% | Yellow Moderate Transmission 5.8% | Yellow Moderate Transmission 6.6% |
| | | Vacci | nation rate is calcu | lated based on the | City of Milwaukee | 's adult population | (individuals 16 or | older) | | |
| City Adult Vaccination Rate | 54.1% | 54.8% | 55.5% | 56.2% | 56.8% | 57.4% | 58.0% | 58.3% | 58.4% | 58.5% |

Data Source: Wisconsin Immunization Registry (WIR) and Wisconsin Electronic Disease Surveillance System (WEDSS)

The metrics used to determine re-opening phases was updated on 3/18/2021 based on CDC guidance (https://www.cdc.gov/coronavirus/2019-ncov/community/schools-childcare/indicators.html) and best practices for Milwaukee



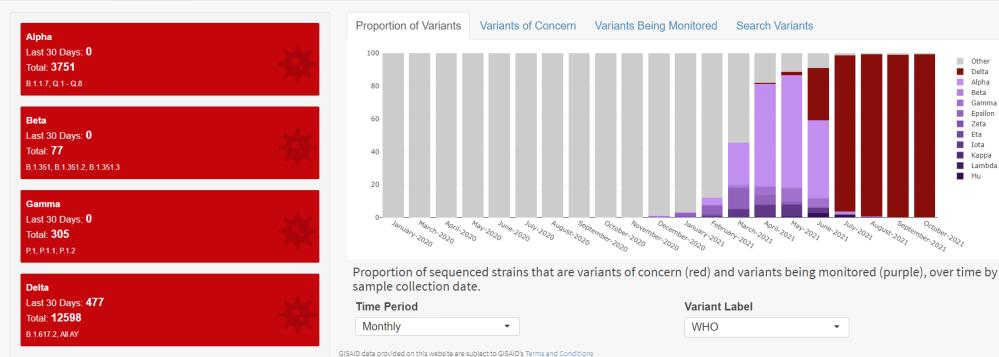
VARIANTS IN WI B.1617.2 – 99.5% OF CASES IN OCTOBER

Wisconsin State Laboratory of Hygiene INIVERSITY OF WISCONSIN-MADISON

Wisconsin SARS-CoV-2 (hCoV-19) Genomic Dashboard

enabled by data from GISAID

Sequencing Report Variant Report Geographical Report About the Data



Other

Delta

Alpha

Zeta

Eta Iota

Kappa

Lambda Mu Mu

Beta Gamma Ensilor

April-2021 May-2021

June-2021 JUIY-2021

-

August-2021

September-2021

·ober-2021

VACCINE

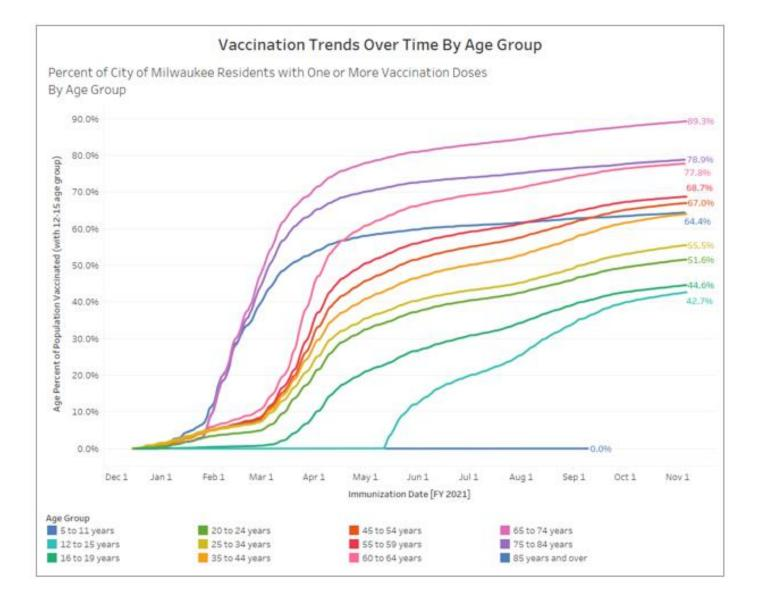
City of Milwaukee

- 58.5% Adults Fully Vaccinated
- 63.5% Adults Single Dose
- 42.7% 12-15 Year Olds with at least one dose
- \$25 Incentive offered until gone for 2nd dose

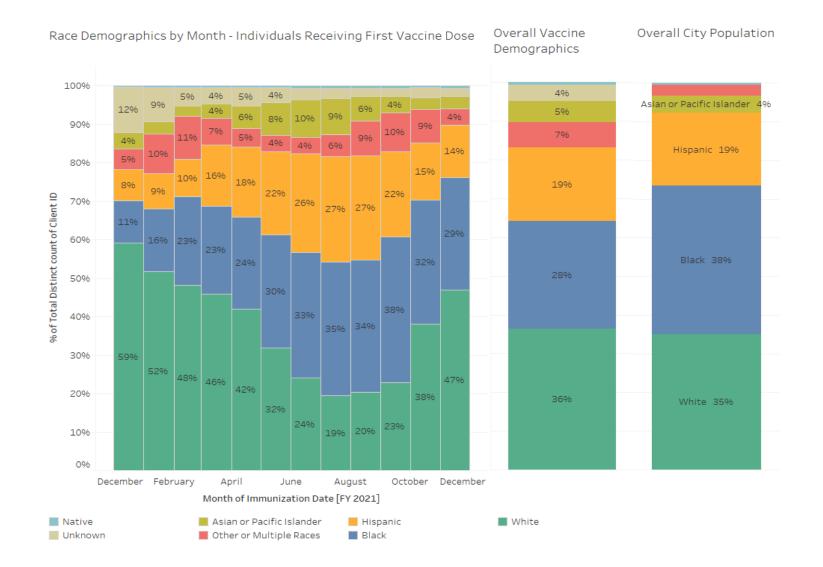


LIVING YOUR BEST LIFE.

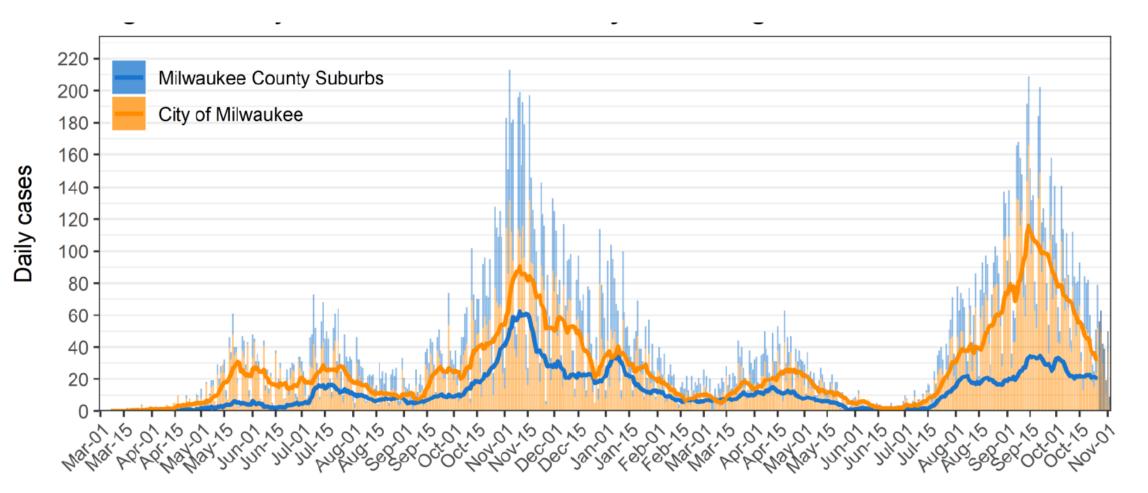
COVID-19 VACCINATIONS



VACCINE DEMOGRAPHICS



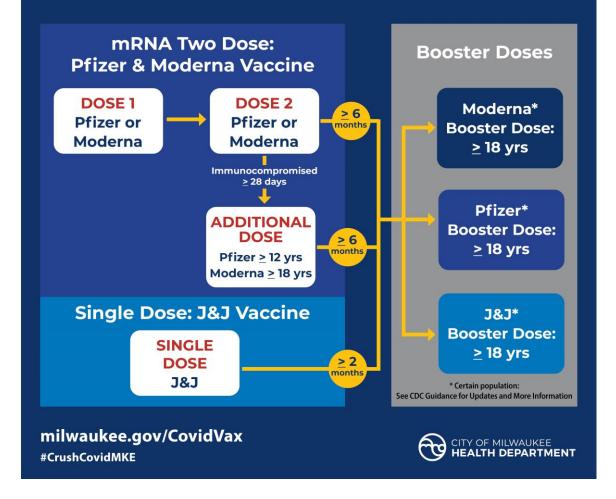
DAILY CASES IN MKE COUNTY UNDER 18



Specimen collection date

BOOSTERS

COVID-19 Vaccine Recommendations With Additional and Booster Doses



Milwaukee Bucks COVID-19 Vaccine Clinic

Get your COVID-19 vaccine in the home of the World Champion Milwaukee Bucks and take a fan photo with the coveted Championship Trophy!

Saturday, November 13 10 a.m. – 2 p.m. Fiserv Forum Atrium

CITY OF MILWAUKEE

#CrushCovidMKE

URINCI

QUESTIONS?

