CITY OF MILWAUKEE HEALTH DEPARTMENT COVID UPDATE

KIRSTEN JOHNSON, MPH, CPH, CHES

COMMISSIONER OF HEALTH



Key Indicator Statuses Updated on Tuesdays & Thursdays

Last Updated: September 28, 2021

Return to Overview

Rate of COVID-19 cases per 100,000 over 7 days

Total number of new cases in the City of Milwaukee in the last 7 days divided by the City of Milwaukee population and multiplying by 100,000. Population data is based on US Census, 2019.

Blue (Low Transmission): 0-9
Yellow (Moderate Transmission): 10-49
Orange (Substantial Transmission): 50-99
Red (High Transmission): 100-149
Purple (Extreme Transmission) ≥ 150

Extreme Transmission 323.1

Percentage test positivity over previous 7 days

Total number of positive PCR tests divided by the total number of positive and negative PCR tests for City of Milwaukee residents during the last 7 days.

Blue (Low Transmission): <5%
Yellow (Moderate Transmission): 5.0% - 7.9%
Orange (Substantial Transmission): 8.0% - 9.9%
Red (High Transmission): 10.0% - 11.9%
Purple (Extreme Transmission): ≥ 12%

Substantial Transmission 9.0%

City of Milwaukee Adult Vaccination Rate

Total number of adult City of Milwaukee residents who have completed their COVID-19 vaccination series divided by the adult population of the City of Milwaukee. Adult is defined as an individual who is 16 years of age or older. Population data is based on U.S. Census, 2019.



56.0%

*Note that these metrics are preliminary and may be improved based on best practices for the City of Milwaukee

*Metrics exclude last 4 days of data due to delays in reporting.

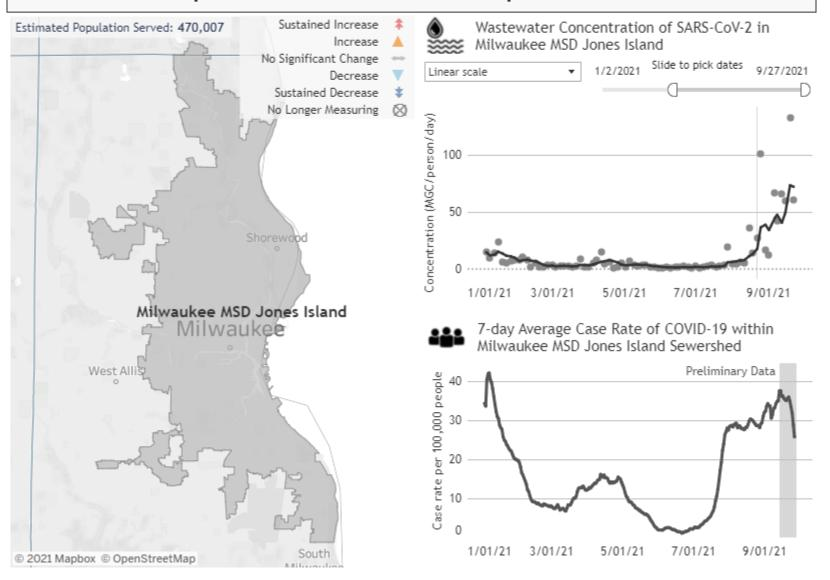
COVID-19 DASHBOARD



Milwaukee MSD Jones Island

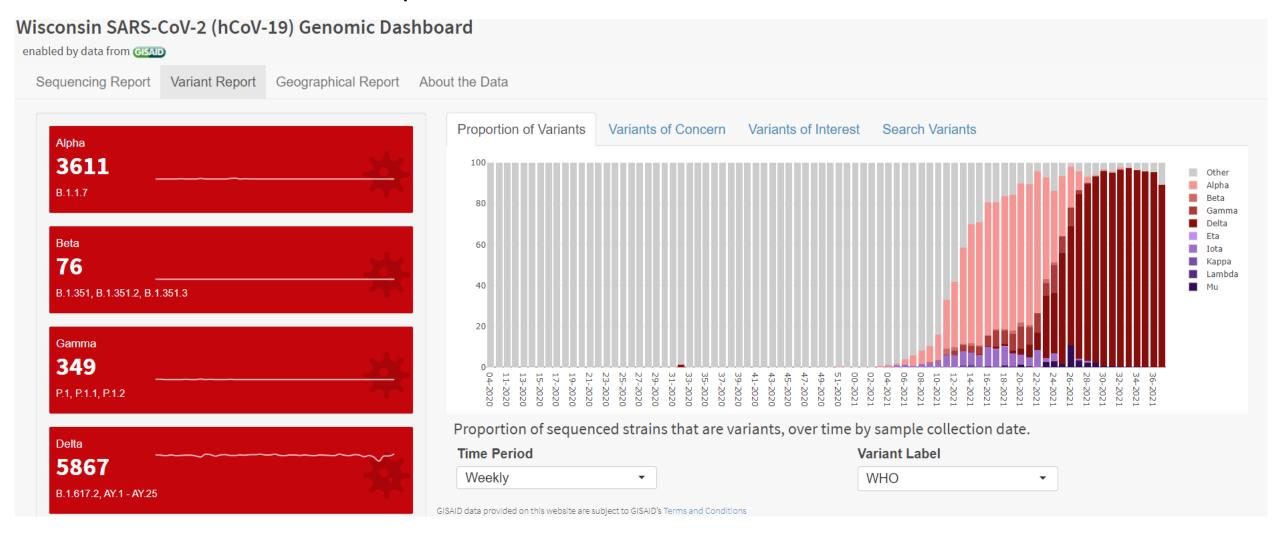






VARIANTS IN WI

• B.1.617.2 – 95% in past week



VACCINE

City of Milwaukee

- 56% Adults Fully Vaccinated
- 61.6% Adults Single Dose
- 39.3% 12-15 Year Olds with at least one dose

- 411 Mobile Clinics, 11,714 doses
- 542 doses Door-to-Door





INCENTIVE (SEPT. 23)

FIRST DOSE COMPARISON

Site	9.12.21-9.18.20	9.19.21-9.25.21
Southside Health Center	139	327 (+188)
Northwest Health Center	95	270 (+175)



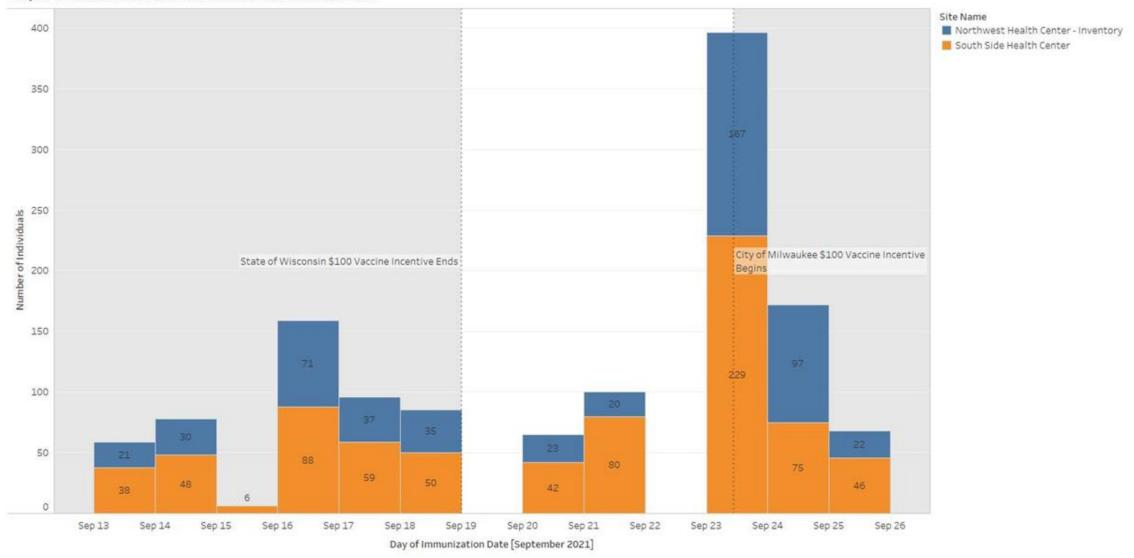
VACCINE BOOSTERS

DHS Supports the FDA Authorization of Pfizer Boosters

- The following populations **SHOULD** receive a booster at least 6 months after receiving second dose
 - 65 years and older
 - All residents of long-term care
 - 50-64 years with certain underlying medical conditions
- The following populations MAY receive a booster
 - 18-49 years with certain underlying medical conditions
 - 18-64 years who are at increased risk due to job or institutional settings



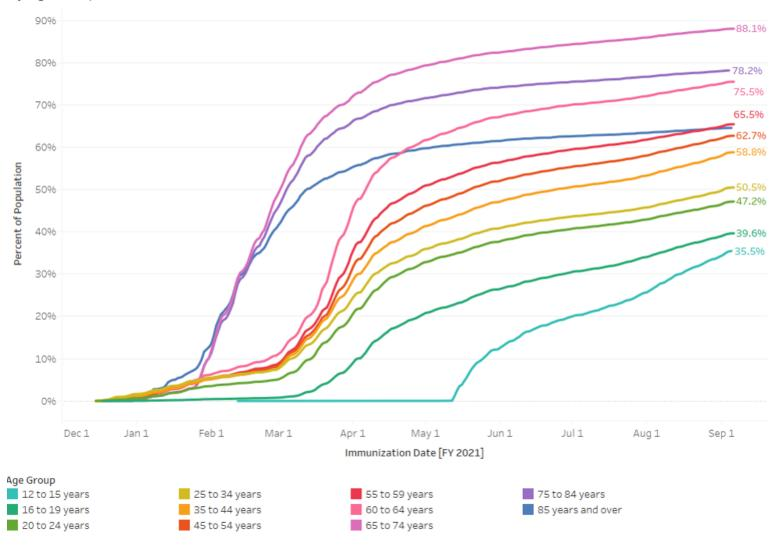
City of Milwaukee Resident Vaccinations at Selected Sites



COVID-19 VACCINATIONS

Vaccination Trends Over Time By Age Group

Percent of City of Milwaukee Residents with One or More Vaccination Doses By Age Group



COVID IN MKE CHILDREN

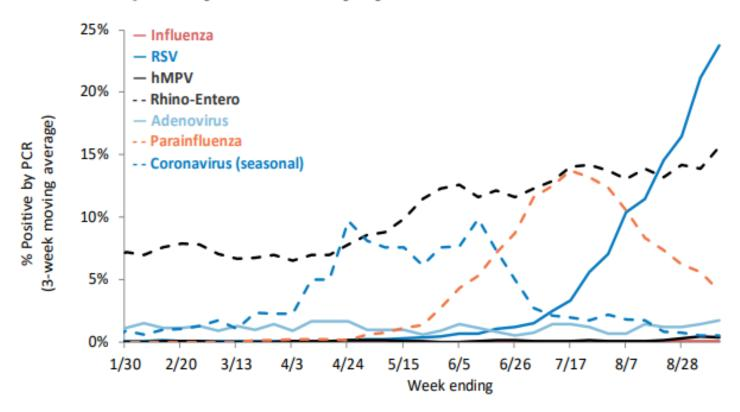
UPDATED SEPT. 29

- CHW continues to see high number of hospitalizations due to respiratory viruses, including COVID.
- Average # daily hospitalizations testing positive for respiratory viruses is increasing.
- Wisconsin continues to see rising # COVID-19 cases in kids.
- Pediatric hospitalization rate for COVID-19 is now close to the highest WI has seen, previous high was Nov 2020.

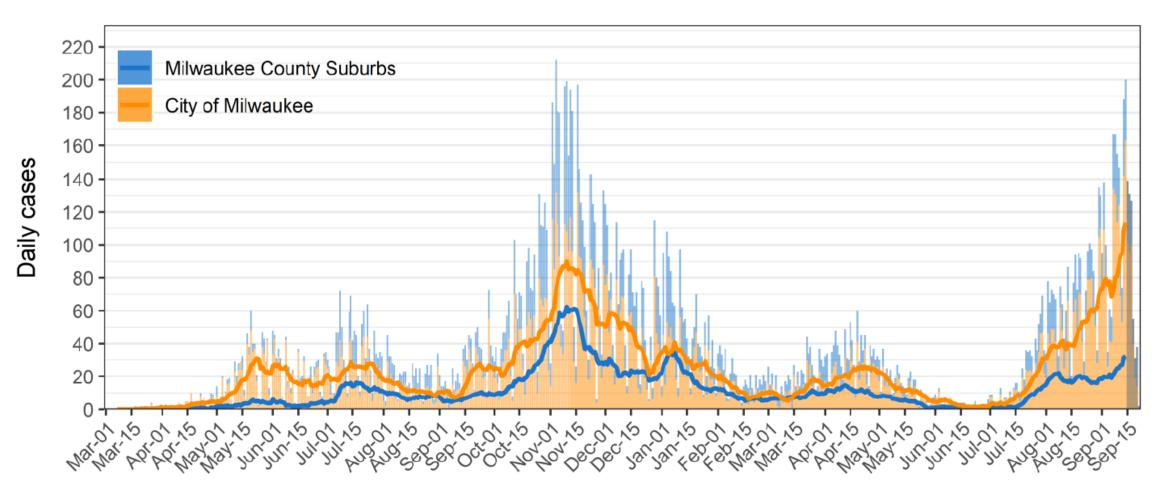


WISCONSIN LABORATORY SURVEILLANCE FOR RESPIRATORY VIRUSES BY PCR

Trends in respiratory virus activity by PCR

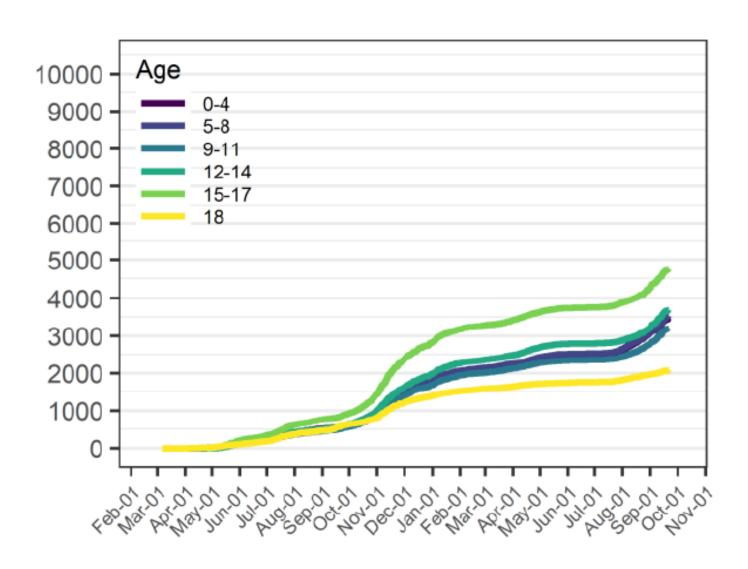


DAILY CASES IN MKE COUNTY UNDER 18



Specimen collection date

CUMULATIVE CONFIRMED CASES BY AGE



QUESTIONS?

