





FACADE REPAIR AND PREVENTIVE **MAINTENANCE - PHASE 1 (2021) OF THE**

ASCENSION COLUMBIA ST. MARY'S HOSPITAL MILWAUKEE, WISCONSIN

CONSTRUCTION DOCUMENTS FEBRUARY 2021





ASCENSION COLUMBIA ST. MARY'S HOSPITAL 2301 NORTH LAKE DRIVE MILWAUKEE, WISCONSIN 53211

FACILITY MANAGER & OWNERS REPRESENTATIVE

St Medxcel

MEDXCEL FACILITY MANAGEMENT 7702 WOODLAND DRIVE, SUITE 200 INDIANAPOLIS, INDIANA 46278



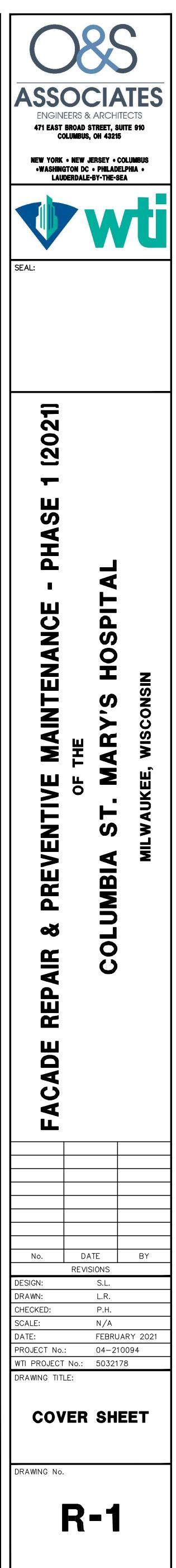


ARCHITECT/ENGINEER

CONSTRUCTION MANAGER

wti WEATHERPROOFING TECHNOLOGIES, INC 3735 GREEN ROAD BEACHWOOD, OHIO 44122





DRAWING LIST

R - 1	COVER SHEET	BA 1	<u>SE BID</u> PHASE 1 REPAIRS
R - 2	TITLE SHEET	1.	WALL INVESTIGAT
R - 3	HERITAGE CENTER SOUTH ELEVATION	2.	REPOINT SELECT
R - 4	HERITAGE CENTER NORTH ELEVATION	0	
R - 5	HERITAGE CENTER WEST ELEVATION	3.	REBUILD SECTION
R - 6	WOMEN'S HOSPITAL PART EAST ELEVATION	4.	REPAIR OF SELEC
R - 7	WOMEN'S HOSPITAL PART EAST ELEVATION		CLEANING FREE C
R - 8	WOMEN'S HOSPITAL PART SOUTH ELEVATION	5.	REPLACEMENT O
R - 9	WOMEN'S HOSPITAL PART WEST ELEVATION		AND LINTELS
R - 10	WOMEN'S HOSPITAL PART WEST ELEVATION	6.	REMOVE AND REF
R - 11	WOMEN'S HOSPITAL PART NORTH ELEVATION	7.	PATCH REPAIR OF MATERIALS AT HE
R - 12	WOMEN'S HOSPITAL PART NORTH ELEVATION	8.	REPLACEMENT O
R - 13	MAIN HOSPITAL PART SOUTH ELEVATION	9.	REMOVE AND REP
R - 14	MAIN HOSPITAL PART SOUTH ELEVATION	10.	PROVIDE ACCESS WALLS. INCLUDE
R - 15	MAIN HOSPITAL WEST ELEVATION		CLOSE UP INSPEC
R - 16	MAIN HOSPITAL PART NORTH ELEVATION		
R - 17	MAIN HOSPITAL PART NORTH ELEVATION		
R - 18	MAIN HOSPITAL EAST & WEST ELEVATIONS		
R - 19	SECTIONS & DETAILS - SHEET 1		
R - 20	SECTIONS & DETAILS - SHEET 2		
R - 21	EXISTING CONDITIONS PHOTOS - SHEET 1		
R - 22	EXISTING CONDITIONS PHOTOS - SHEET 2		

SYMBOLS

PLAN TITLE	
PLAN IDENTIFICATION	
SECTION CUT	SECTION/DETAIL TITLE
SECTION IDENTIFICATION X R-X DRAWING WHERE SECTION IS LOCATED	SECTION/DETAIL IDENTIFICATION X SECTION/DETAIL TITLE R-X SCALE: DRAWING WHERE SECTION/DETAIL IS LOCATED



MARY'S HOSPITAL/AREA OF WORK

SCOPE OF WORK - PHASE 1 (2021)

S ARE PRIMARILY LOCATED AT THE HERITAGE CENTER AND CURTAIN TION AT SELECTED LOCATIONS OF THE MAIN HOSPITAL. THE REMAINING EXCLUDED FROM PHASE 1 WORK.

TED SCALED, DEBONDED AND CRACKED MORTAR JOINTS AT HERITAGE

INS OF FACE BRICK AT LOCATIONS OF WALL CRACKS AT HERITAGE

CTED SECTIONS OF CORRODED LINTEL & SHELF ANGLES AT HERITAGE ING REMOVING BRICK COURSES TO EXPOSE STEEL, MECHANICALLY OF CORROSION, PAINTING WITH PROTECTIVE COATINGS, FLASHING, AND

OF HEAVY TO SEVERELY CORRODED SECTIONS OF STEEL SHELF ANGLES

EPLACE INDIVIDUALLY CRACKED & SPALLED BRICKS AT HERITAGE

OF SPALLED SECTIONS OF STONE USING SPECIALIZED STONE PATCH ERITAGE CENTER

DF SELECTED STONE PANELS AT HERITAGE CENTER

EPLACE ALL FACADE JOINT SEALANTS AT HERITAGE CENTER

S AND OPENINGS FOR CURTAIN WALL STUDY AT MAIN HOSPITAL CURTAIN E REMOVAL OF SELECTED MULLION COVERS AND PRESSURE PLACE FOR CTION BY THE ENGINEER.

LOCATION MAP

ASCENSION COLUMBIA ST.

THE FOLLOWING NOTES SHALL APPLY UNLESS NOTED OTHERWISE ELSEWHERE IN CONTRACT DOCUMENTS:

1. ALL DESIGN AND CONSTRUCTION SHALL BE IN ACCORDANCE WITH THE MOST RECENT EDITION OF THE WISCONSIN STATE BUILDING CODE AS ADOPTED BY THE STATE BOARD OF BUILDING REGULATIONS AND STANDARDS. ALL CONSTRUCTION SHALL ALSO COMPLY WITH THE REQUIREMENTS OF LOCAL LAWS, REGULATIONS AND AUTHORITIES HAVING JURISDICTION OVER THE PROJECT.


2. DRAWINGS ARE INTENDED TO SHOW GENERAL ARRANGEMENTS. DESIGN AND EXTENT OF WORK ARE PARTLY DIAGRAMMATIC. AS SUCH, THEY ARE NOT INTENDED TO BE SCALED FOR ROUGHING-IN MEASUREMENTS OR TO SERVE AS SHOP DRAWINGS. THE CONTRACTOR IS RESPONSIBLE FOR VERIFYING ALL DIMENSIONS AND EXISTING CONDITIONS PRIOR TO START OF WORK.

3. WHEN CONTRACT DOCUMENTS INCLUDE INFORMATION PERTAINING TO THE CONDITIONS OF THE FACILITY INCLUDING SURFACE OBSERVATIONS, MATERIAL TESTING AND OTHER PRELIMINARY INVESTIGATION, SUCH INFORMATION REPRESENTS ONLY THE OPINION OF THE ENGINEER AS TO THE LOCATION, CHARACTER, OR QUANTITY OF THE MATERIALS OR CONDITIONS, AND IS ONLY INCLUDED FOR THE CONVENIENCE OF THE BIDDER. THE OWNER/ENGINEER ASSUMES NO RESPONSIBILITY WHATSOEVER WITH RESPECT TO THE SUFFICIENCY OR ACCURACY OF THE INFORMATION, AND THERE IS NO GUARANTEE EITHER EXPRESSED OR IMPLIED, THAT THE INFORMATION/CONDITIONS INDICATED ARE REPRESENTATIVE OF THOSE EXISTING THROUGHOUT THE WORK, OR THAT UNANTICIPATED DEVELOPMENTS MAY NOT OCCUR AND/OR EXIST.

4. UPON ENCOUNTERING CONDITIONS DIFFERING MATERIALLY FROM THOSE INDICATED IN THE CONTRACT DOCUMENTS, THE CONTRACTOR SHALL PROMPTLY NOTIFY THE ENGINEER AND CONSTRUCTION INSPECTOR BEFORE SUCH CONDITIONS ARE DISTURBED. THE ENGINEER SHALL PROMPTLY INVESTIGATE SAID CONDITIONS AND REPORT TO THE OWNER, WITH A RECOMMENDED COURSE OF ACTION. IF CONDITIONS DO MATERIALLY DIFFER AND CAUSE AN INCREASE OR DECREASE IN CONTRACT COST OR TIME REQUIRED FOR COMPLETION OF ANY PORTION OF THE WORK, A CHANGE ORDER WILL BE INITIATED AS PER CONTRACT REQUIREMENTS.

5. ONLY WORK INCLUDED IN THE CONTRACT DOCUMENTS IS AUTHORIZED, AND THE CONTRACTOR SHALL DO NO WORK OTHER THAN THAT DESCRIBED THEREIN OR IN ACCORDANCE WITH APPROPRIATELY AUTHORIZED AND APPROVED CHANGE ORDERS.

6. ANYTHING SHOWN ON DRAWINGS AND NOT MENTIONED IN THE SPECIFICATIONS OR VICE VERSA, AS WELL AS ANY INCIDENTAL WORK WHICH IS OBVIOUSLY NECESSARY TO COMPLETE THE PROJECT WITHIN THE LIMITS ESTABLISHED BY THE DRAWINGS AND SPECIFICATIONS. ALTHOUGH NOT SHOWN ON OR DESCRIBED THEREIN, SHALL BE PERFORMED BY THE CONTRACTOR AS A PART OF THEIR CONTRACT.



WOMEN'S HOSPITAL

GENERAL NOTES

7. THE PLANS MAY BE SUPPLEMENTED BY STANDARD AND WORKING DMES NECESSARY IN THE BEST INTEREST OF TH DUE TO CIBCUMSTANCES NOT KNOWN AT THE TIME OF NDITION SURVEY AND/OR ARISING BE NECESSARY TO INCREASE OR DECREASE THE QUANTITIES OF WORK TO BE PERFORMED IN ACCORDANCE WITH SUCH CHANGES

AERIAL VIEW

8. THE CONTRACTOR SHALL PROVIDE ALL NECESSARY MEANS, METHODS AND EQUIPMENT FOR PROTECTING THE BUILDING, EQUIPMENT, MATERIALS AND PERSONNEL FROM FIRE DAMAGE THROUGHOUT THE COURSE OF HIS WORK. METHODS AND EQUIPMENT ARE SUBJECT TO APPROVAL BY THE FIRE DEPARTMENT OF THE CITY OF MILWAUKEE.

9. THE CONTRACTOR SHALL COMPLY WITH ALL OSHA SAFETY AND HEALTH LAWS AND REGULATIONS. THE CONTRACTOR SHALL ALSO COMPLY WITH ALL OF THE MOST RECENT APPLICABLE LAWS, ORDINANCES, RULES, REGULATIONS AND ORDERS OF ANY PUBLIC AGENCY AND/OR AUTHORITY HAVING JURISDICTION OVER THE PROJECT IN ORDER TO PROTECT PERSONS AND/OR PROPERTY FROM DAMAGE, INJURY OR LOSS. THE CONTRACTOR SHALL ALSO ASSURE THAT ALL THEIR SUBCONTRACTORS CONFORM TO ALL HEALTH AND SAFETY LAWS AND REGULATIONS.

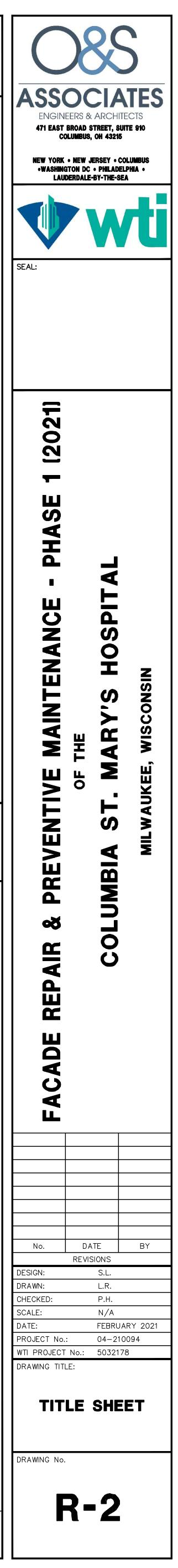
10. THE CONTRACTOR SHALL PROVIDE ALL BARRICADES, SHORING, BRACING, SAFETY NETTING, ETC. BENEATH THE STRUCTURE REQUIRED FOR SAFETY AND PROPER EXECUTION OF THE WORK.

11. THE CONTRACTOR SHALL REVIEW ALL EXISTING CONDITIONS TO DETERMINE ALL SERVICES (ELECTRICAL AND MECHANICAL) WHICH MIGHT BE AFFECTED BY THE REPAIR WORK. THE CONTRACTOR SHALL MAKE ALL NECESSARY TEMPORARY CONNECTIONS TO MAINTAIN EXISTING SERVICES TO ALL AREAS OF THE BUILDING AND OTHER AREAS NOT IN THE CONTRACT AFFECTED BY THE WORK. UPON COMPLETION OF REPAIRS THE CONTRACTOR SHALL MAKE PERMANENT CONNECTIONS TO ALL SERVICES WHICH HAD BEEN TEMPORARILY MAINTAINED.

12. ALL EXISTING MATERIALS IN THE BUILDING WHICH MAY CAUSE HEALTH AND/OR SAFETY HAZARDS TO THE OWNER, THEIR EMPLOYEES, TENANTS OR THE CONTRACTOR AND THEIR EMPLOYEES OR SUBCONTRACTORS DURING THE ENTIRE PERIOD OF CONSTRUCTION SHALL BE SAFELY REMOVED BY THE OWNER PRIOR TO THE START OF THE WORK AND PROPERLY DISPOSED OF IN A LEGAL FASHION. THE CONTRACTOR IS NOT RESPONSIBLE FOR IDENTIFYING OR SAFELY REMOVING ANY EXISTING MATERIAL WITHIN THE BUILDING WHICH MAY BE HAZARDOUS TO HUMAN HEALTH. THE CONTRACTOR SHALL, HOWEVER COORDINATE AND MAKE AN EFFORT WITH THE OWNER IN PROVIDING A SAFE WORK PLACE FOR ALL CONSTRUCTION WORKERS AND SUBCONTRACTORS IN A MANNER, BUT NOT LIMITED TO NOTIFYING THE OWNER OF ANY POTENTIALLY HAZARDOUS MATERIALS OR CONDITIONS THEY MAY FIND IN THE BUILDING AFTER THEY SIGN THE CONTRACT AND START THEIR WORK.

13. ANY UTILITY LINES ABANDONED OR NO LONGER IN SERVICE THAT MIGHT INTERFERE WITH THE PROJECT SHALL BE IDENTIFIED BY THE CONTRACTOR AND REMOVED FROM THE REPAIR AREA BY THE OWNER, UNLESS NOTED OTHERWISE, PRIOR TO THE START OF WORK BY THE CONTRACTOR.







- WORK SHOWN ON DRAWINGS IS DIAGRAMMATIC ONLY. ACTUAL REPAIR LOCATIONS TO BE DETERMINED IN THE FIELD BY THE ENGINEER. FOR CLARITY SEVERAL OF THE WORK ITEMS ARE SHOWN WITH LESS MAGNITUDE THAN IS ACTUALLY PRESENT IN THE FIELD.
- DO NOT SCALE OF DRAWINGS. VERIFY ALL DIMENSIONS IN THE FIELD.
- CONTRACTOR SHALL PROVIDE BARRIERS, SIGNAGE, FENCING, ETC. AS NEEDED TO ISOLATE REPAIR AREAS FROM PUBLIC.
- . CONTRACTOR SHALL PROTECT ALL EXISTING MEP, APPURTENANCES, ETC. FOR THE DURATION OF CONSTRUCTION SO AS NOT TO DISTURB SERVICE.
- . CONTRACTOR TO VERIFY ALL EXISTING CONDITIONS IN THE FIELD AND IMMEDIATELY INFORM THE ENGINEER OF ANY DISCREPANCIES.
- 6. FOR PHOTOGRAPHIC ILLUSTRATION OF TYPICAL EXISTING CONDITIONS, SEE SHEETS R-21 & R-22







2 PART-SOUTH ELEVATION

R-3 SCALE: 1/8 = 1'-0"

	LEGEND
1 LINTEL/SHELF ANGLE	REPAIR SELECTED CORRODED LINTELS/SHELF ANGLES AS PER DETAIL 1/R-19
2 ///// BR	REMOVE AND REPLACE SELECTED DAMAGED FACE BRICKS AS PER DETAIL 2/R-19
3 TP	REPOINT SELECTED DAMAGED MORTAR JOINTS AS PER DETAIL 4/R-19
	REMOVE AND REPLACE ALL FACADE SEALANTS.
(4) JS/GLAZING	JG= REPLACE POLYURETHANE SEALANTS AT CONTROL JOINTS, WINDOWS AND DOOR FRAMES, ETC. AS PER DETAIL 3/R-20
	GLAZING= WET SEAL DETERIORATED GLAZING SEALS/GASKETS W/ SILICONE SEALANT AS PER DETAIL 4/R-20
5 — MC —	REMOVE AND REPLACE CORRODED METAL COPING AS PER DETAIL 6/R-20
6 PC	PATCH REPAIR PRECAST CONCRETE FACADE PANELS, COLUMNS, ETC. AS PER DETAILS 1A\$2/R-20
	STONE PATCH REPAIR SPALLED AND CRACKED STONE PANELS AS PER DETAIL IB/R-20
8 WR	POWERWASH CLEAN AND SEAL THE ENTIRE MASONRY FACADE, EXPOSED AGGREGATE PRECAST CONCRETE PANEL
9 EIFS/TERM	REPAIR SELECTED DAMAGED AREAS OF EIFS CLADDING. EIFS=EIFS PATCH REPAIRS AT CRACKED & DAMAGED AREAS AS PER DETAIL 5/R-19 TERM=REPAIR EIFS TERMINATIONS AS PER DETAIL 6/R-19
	POWERWASH CLEAN AND COAT CONCRETE FACADES AT THE WOMEN'S HOSPITAL WITH A NEW ELASTOMERIC WATERPROOFING COATING, COAT EIFS AREAS WITH NEW WATERPROOFING EIFS TOPCOAT

SCOPE OF WORK - PHASE 1 (2021) (CALLOUTS FOR PHASE 1 WORK ARE SHOWN IN RED)

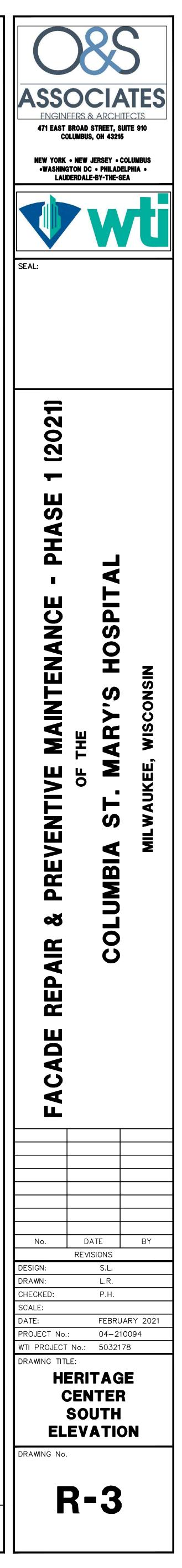
<u>STRUCTURAL REPAIRS</u>

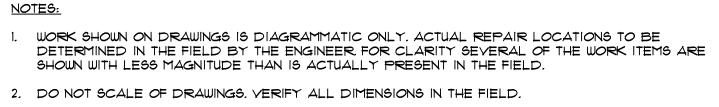
- REPOINT SELECTED DAMAGED MORTAR JOINTS
- . REBUILD BRICK ALONG VERTICAL WALL CRACKING
- . REPAIR SELECTED CORRODED LINTELS/SHELF ANGLES. REPLACE ANGLES AS DIRECTED BY THE ENGINEER ONCE THE STEEL HAS BEEN EXPOSED
- 4. REMOVE AND REPLACE INDIVIDUAL CRACKED BRICKS
- 5. REPAIR/REPLACE SPALLED AND CRACKED STONE PANELS

WATERPROOFING & MISCELLANEOUS WORK

REMOVE AND REPLACE ALL FACADE SEALANTS INCLUDING AT CONTROL JOINTS, DOOR AND WINDOW FRAMES, PENETRATIONS, ETC.



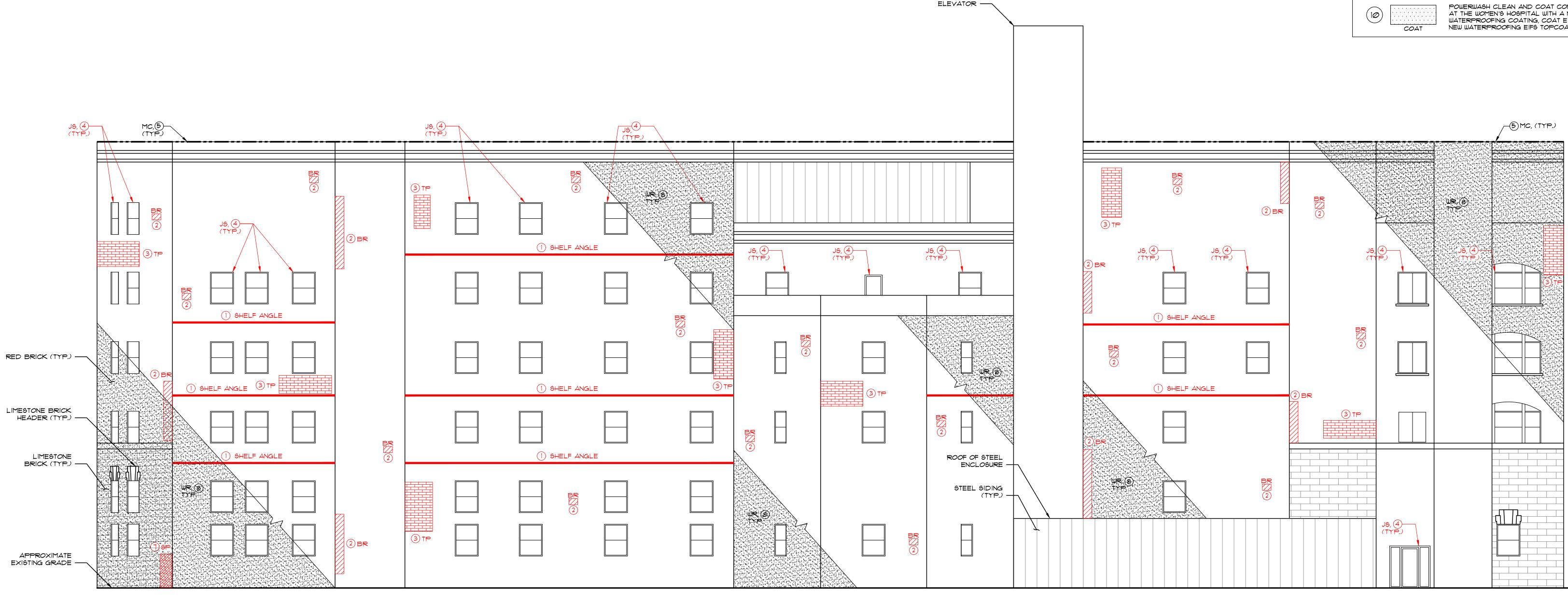




- . CONTRACTOR SHALL PROVIDE BARRIERS, SIGNAGE, FENCING, ETC. AS NEEDED TO ISOLATE REPAIR AREAS FROM PUBLIC.
- 4. CONTRACTOR SHALL PROTECT ALL EXISTING MEP, APPURTENANCES, ETC. FOR THE DURATION OF CONSTRUCTION SO AS NOT TO DISTURB SERVICE.

5. CONTRACTOR TO VERIFY ALL EXISTING CONDITIONS IN THE FIELD AND IMMEDIATELY INFORM THE ENGINEER OF ANY DISCREPANCIES.

6. FOR PHOTOGRAPHIC ILLUSTRATION OF TYPICAL EXISTING CONDITIONS, SEE SHEETS R-21 & R-22



NORTH ELEVATION

R-4 SCALE: 1/8 = 1'-0"

SCOPE OF WORK - PHASE 1 (2021)

<u>STRUCTURAL REPAIRS</u>

- REPOINT SELECTED DAMAGED MORTAR JOINTS
- 2. REBUILD BRICK ALONG VERTICAL WALL CRACKING

- 4. REMOVE AND REPLACE INDIVIDUAL CRACKED BRICKS
- WATERPROOFING & MISCELLANEOUS WORK
- WINDOW FRAMES, PENETRATIONS, ETC.

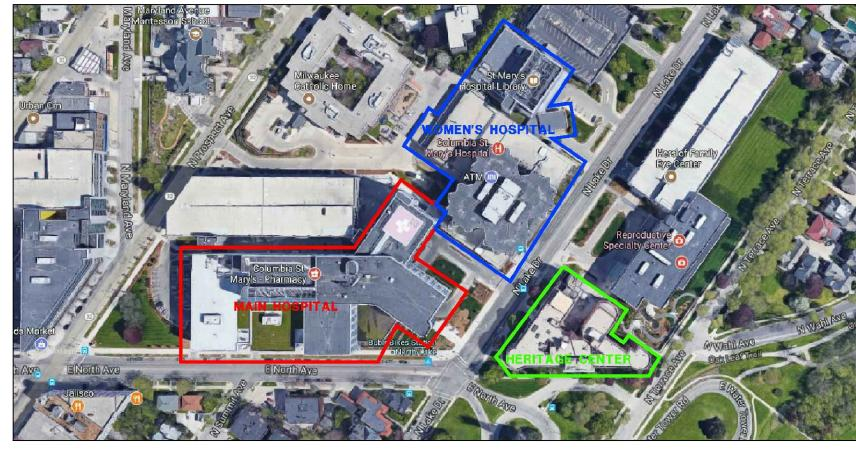
(CALLOUTS FOR PHASE 1 WORK ARE SHOWN IN RED)

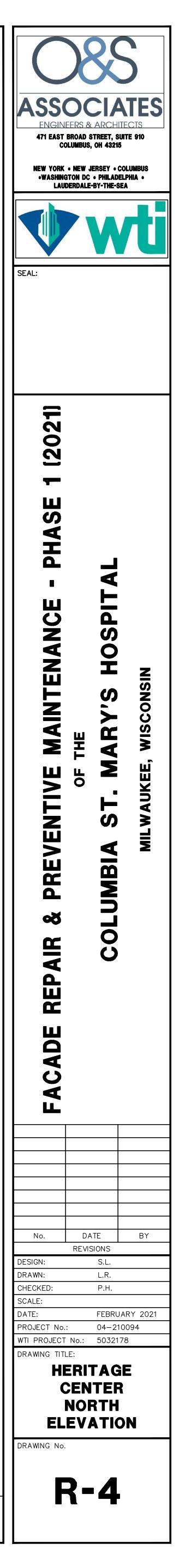
3. REPAIR SELECTED CORRODED LINTELS/SHELF ANGLES. REPLACE ANGLES AS DIRECTED BY THE ENGINEER ONCE THE STEEL HAS BEEN EXPOSED

5. REPAIR/REPLACE SPALLED AND CRACKED STONE PANELS

REMOVE AND REPLACE ALL FACADE SEALANTS INCLUDING AT CONTROL JOINTS, DOOR AND

	LEGEND
1 LINTEL/SHELF ANGLE	REPAIR SELECTED CORRODED LINTELS/SHELF ANGLES AS PER DETAIL 1/R-19
2 ///// BR	REMOVE AND REPLACE SELECTED DAMAGED FACE BRICKS AS PER DETAIL 2/R-19
3 TP	REPOINT SELECTED DAMAGED MORTAR JOINTS AS PER DETAIL 4/R-19
4 JS/GLAZING	REMOVE AND REPLACE ALL FACADE SEALANTS. JS= REPLACE POLYURETHANE SEALANTS AT CONTROL JOINTS, WINDOWS AND DOOR FRAMES, ETC. AS PER DETAIL 3/R-20
	GLAZING= WET SEAL DETERIORATED GLAZING SEALS/GASKETS W/ SILICONE SEALANT AS PER DETAIL 4/R-20
5 — MC —	REMOVE AND REPLACE CORRODED METAL COPING AS PER DETAIL 6/R-20
6 PC	PATCH REPAIR PRECAST CONCRETE FACADE PANELS, COLUMNS, ETC. AS PER DETAILS 1A\$2/R-20
	STONE PATCH REPAIR SPALLED AND CRACKED STONE PANELS AS PER DETAIL IB/R-20
	POWERWASH CLEAN AND SEAL THE ENTIRE MASONRY FACADE, EXPOSED AGGREGATE PRECAST CONCRETE PANEL
(9) EIFS/TERM	REPAIR SELECTED DAMAGED AREAS OF EIFS CLADDING. EIFS=EIFS PATCH REPAIRS AT CRACKED & DAMAGED AREAS AS PER DETAIL 5/R-19 TERM=REPAIR EIFS TERMINATIONS AS PER DETAIL 6/R-19
	POWERWASH CLEAN AND COAT CONCRETE FACADES AT THE WOMEN'S HOSPITAL WITH A NEW ELASTOMERIC WATERPROOFING COATING, COAT EIFS AREAS WITH NEW WATERPROOFING EIFS TOPCOAT





- WORK SHOWN ON DRAWINGS IS DIAGRAMMATIC ONLY, ACTUAL REPAIR LOCATIONS TO BE DETERMINED IN THE FIELD BY THE ENGINEER. FOR CLARITY SEVERAL OF THE WORK ITEMS ARE SHOWN WITH LESS MAGNITUDE THAN IS ACTUALLY PRESENT IN THE FIELD.
- 2. DO NOT SCALE OF DRAWINGS, VERIFY ALL DIMENSIONS IN THE FIELD.
- 3. CONTRACTOR SHALL PROVIDE BARRIERS, SIGNAGE, FENCING, ETC. AS NEEDED TO ISOLATE REPAIR AREAS FROM PUBLIC.
- 4. CONTRACTOR SHALL PROTECT ALL EXISTING MEP, APPURTENANCES, ETC. FOR THE DURATION OF CONSTRUCTION SO AS NOT TO DISTURB SERVICE.
- 5. CONTRACTOR TO VERIFY ALL EXISTING CONDITIONS IN THE FIELD AND IMMEDIATELY INFORM THE ENGINEER OF ANY DISCREPANCIES.

6. FOR PHOTOGRAPHIC ILLUSTRATION OF TYPICAL EXISTING CONDITIONS, SEE SHEETS R-21 & R-22



LIMESTONE BRICK HEADER (TYP.)

APPROVAL

SCOPE OF WORK - PHASE 1 (2021)

<u>STRUCTURAL REPAIRS</u>

- REPOINT SELECTED DAMAGED MORTAR JOINTS
- REBUILD BRICK ALONG VERTICAL WALL CRACKING
- ENGINEER ONCE THE STEEL HAS BEEN EXPOSED
- 4. REMOVE AND REPLACE INDIVIDUAL CRACKED BRICKS
- 5. REPAIR/REPLACE SPALLED AND CRACKED STONE PANELS
- WATERPROOFING & MISCELLANEOUS WORK
- WINDOW FRAMES, PENETRATIONS, ETC.

ICALLOUTS FOR PHASE 1 WORK ARE SHOWN IN RED

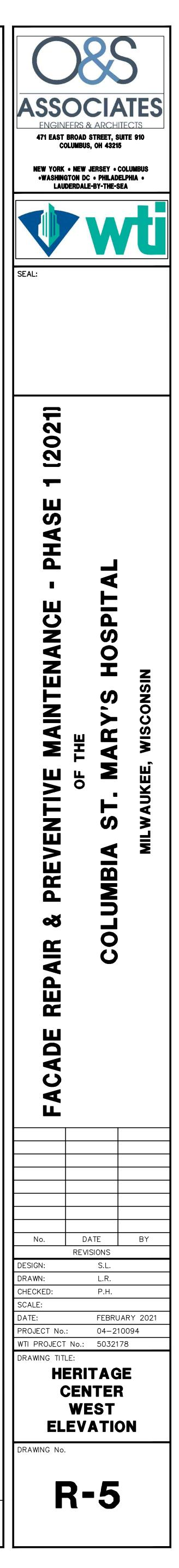
REPAIR SELECTED CORRODED LINTELS/SHELF ANGLES. REPLACE ANGLES AS DIRECTED BY THE


REMOVE AND REPLACE ALL FACADE SEALANTS INCLUDING: AT CONTROL JOINTS, DOOR AND

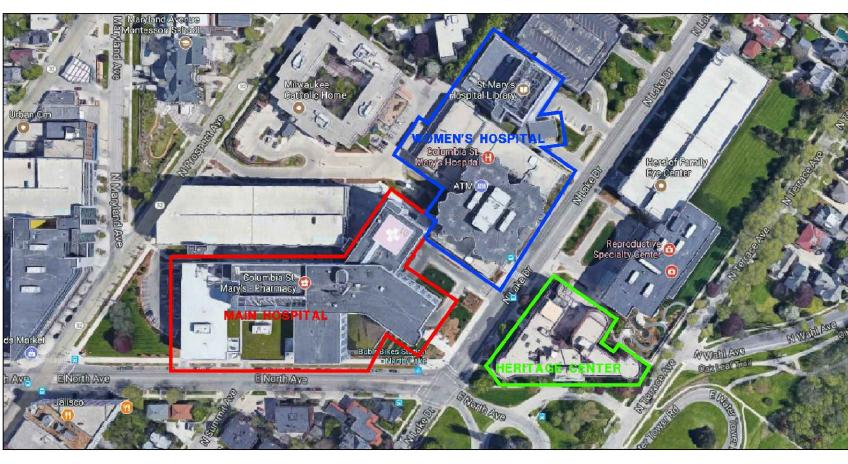
	LEGEND
1 LINTEL/SHELF ANGLE	REPAIR SELECTED CORRODED LINTELS/SHELF ANGLES AS PER DETAIL 1/R-19
2 ///// BR	REMOVE AND REPLACE SELECTED DAMAGED FACE BRICKS AS PER DETAIL 2/R-19
3 3 T	REPOINT SELECTED DAMAGED MORTAR JOINTS AS PER DETAIL 4/R-19
4 JS/GLAZING	REMOVE AND REPLACE ALL FACADE SEALANTS. JS= REPLACE POLYURETHANE SEALANTS AT CONTROL JOINTS, WINDOWS AND DOOR FRAMES, ETC. AS PER DETAIL 3/R-20
	GLAZING= WET SEAL DETERIORATED GLAZING SEALS/GASKETS W/ SILICONE SEALANT AS PER DETAIL 4/R-20
5 — MC —	REMOVE AND REPLACE CORRODED METAL COPING AS PER DETAIL 6/R-20
6 PC	PATCH REPAIR PRECAST CONCRETE FACADE PANELS, COLUMNS, ETC. AS PER DETAILS 1A\$2/R-20
	STONE PATCH REPAIR SPALLED AND CRACKED STONE PANELS AS PER DETAIL IB/R-20
	POWERWASH CLEAN AND SEAL THE ENTIRE MASONRY FACADE, EXPOSED AGGREGATE PRECAST CONCRETE PANEL
(9) EIFS/TERM	REPAIR SELECTED DAMAGED AREAS OF EIFS CLADDING. EIFS=EIFS PATCH REPAIRS AT CRACKED & DAMAGED AREAS AS PER DETAIL 5/R-19 TERM=REPAIR EIFS TERMINATIONS AS PER DETAIL 6/R-19
	POWERWASH CLEAN AND COAT CONCRETE FACADES AT THE WOMEN'S HOSPITAL WITH A NEW ELASTOMERIC WATERPROOFING COATING, COAT EIFS AREAS WITH NEW WATERPROOFING EIFS TOPCOAT

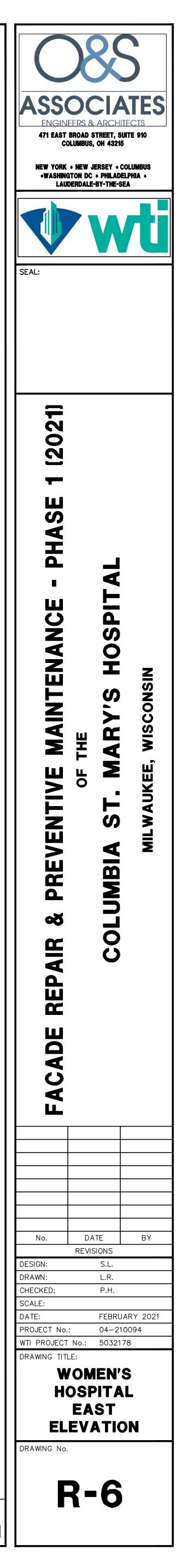
COLOR, AND TEXTURE OF EXISTING. REPAIR SUBSTRATE, WEATHER BARRIERS ETC. AS REQUIRED. SUBMIT SHOP DRAWINGS FOR APPROVAL

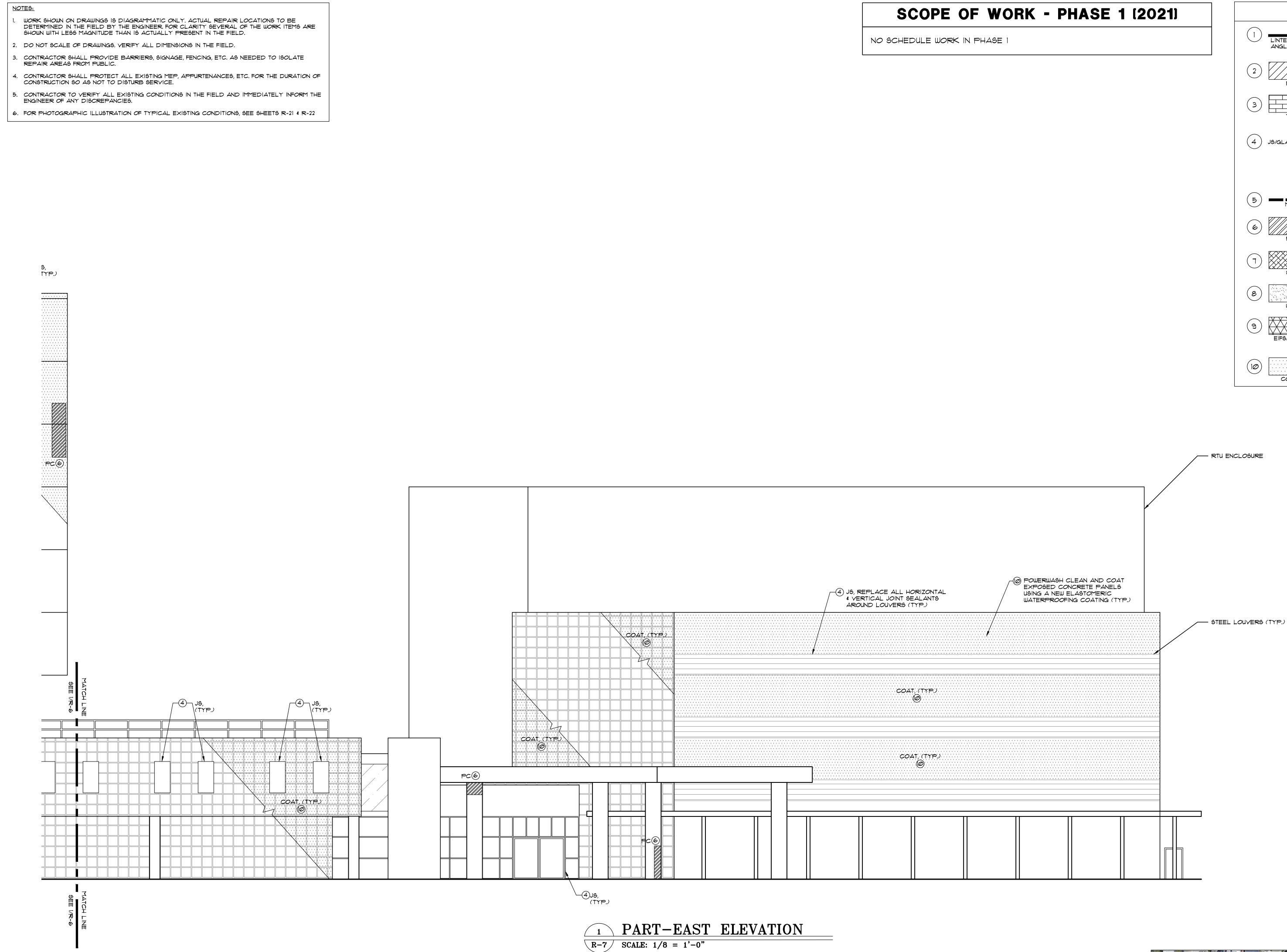






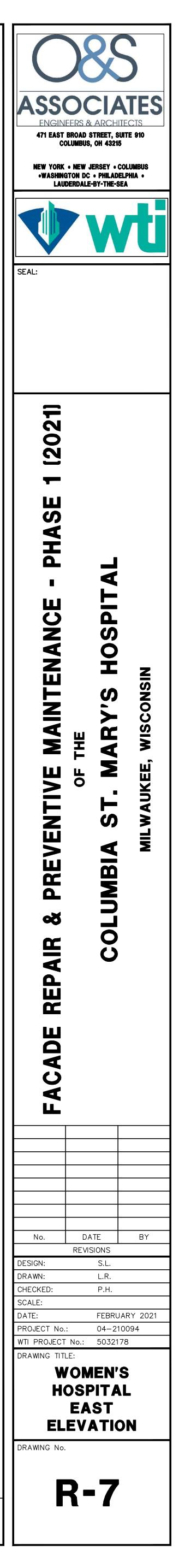






	LEGEND
1 LINTEL/SHELF ANGLE	REPAIR SELECTED CORRODED LINTELS/SHELF ANGLES AS PER DETAIL 1/R-19
2 ///// BR	REMOVE AND REPLACE SELECTED DAMAGED FACE BRICKS AS PER DETAIL 2/R-19
	REPOINT SELECTED DAMAGED MORTAR JOINTS AS PER DETAIL 4/R-19
4 JS/GLAZING	REMOVE AND REPLACE ALL FACADE SEALANTS. JS= REPLACE POLYURETHANE SEALANTS AT CONTROL JOINTS, WINDOWS AND DOOR FRAMES, ETC. AS PER DETAIL 3/R-20
	GLAZING= WET SEAL DETERIORATED GLAZING SEALS/GASKETS W/ SILICONE SEALANT AS PER DETAIL 4/R-20
5 — MC —	REMOVE AND REPLACE CORRODED METAL COPING AS PER DETAIL 6/R-20
6 PC	PATCH REPAIR PRECAST CONCRETE FACADE PANELS, COLUMNS, ETC. AS PER DETAILS 1A\$2/R-20
	STONE PATCH REPAIR SPALLED AND CRACKED STONE PANELS AS PER DETAIL IB/R-20
8 8 1 1 1 1 1 1 1 1 1 1 1 1 1 1 1 1 1 1	POWERWASH CLEAN AND SEAL THE ENTIRE MASONRY FACADE, EXPOSED AGGREGATE PRECAST CONCRETE PANEL
9 EIFS/TERM	REPAIR SELECTED DAMAGED AREAS OF EIFS CLADDING EIFS=EIFS PATCH REPAIRS AT CRACKED & DAMAGED AREAS AS PER DETAIL 5/R-19 TERM=REPAIR EIFS TERMINATIONS AS PER DETAIL 6/R-19
	POWERWASH CLEAN AND COAT CONCRETE FACADES AT THE WOMEN'S HOSPITAL WITH A NEW ELASTOMERIC WATERPROOFING COATING, COAT EIFS AREAS WITH NEW WATERPROOFING EIFS TOPCOAT

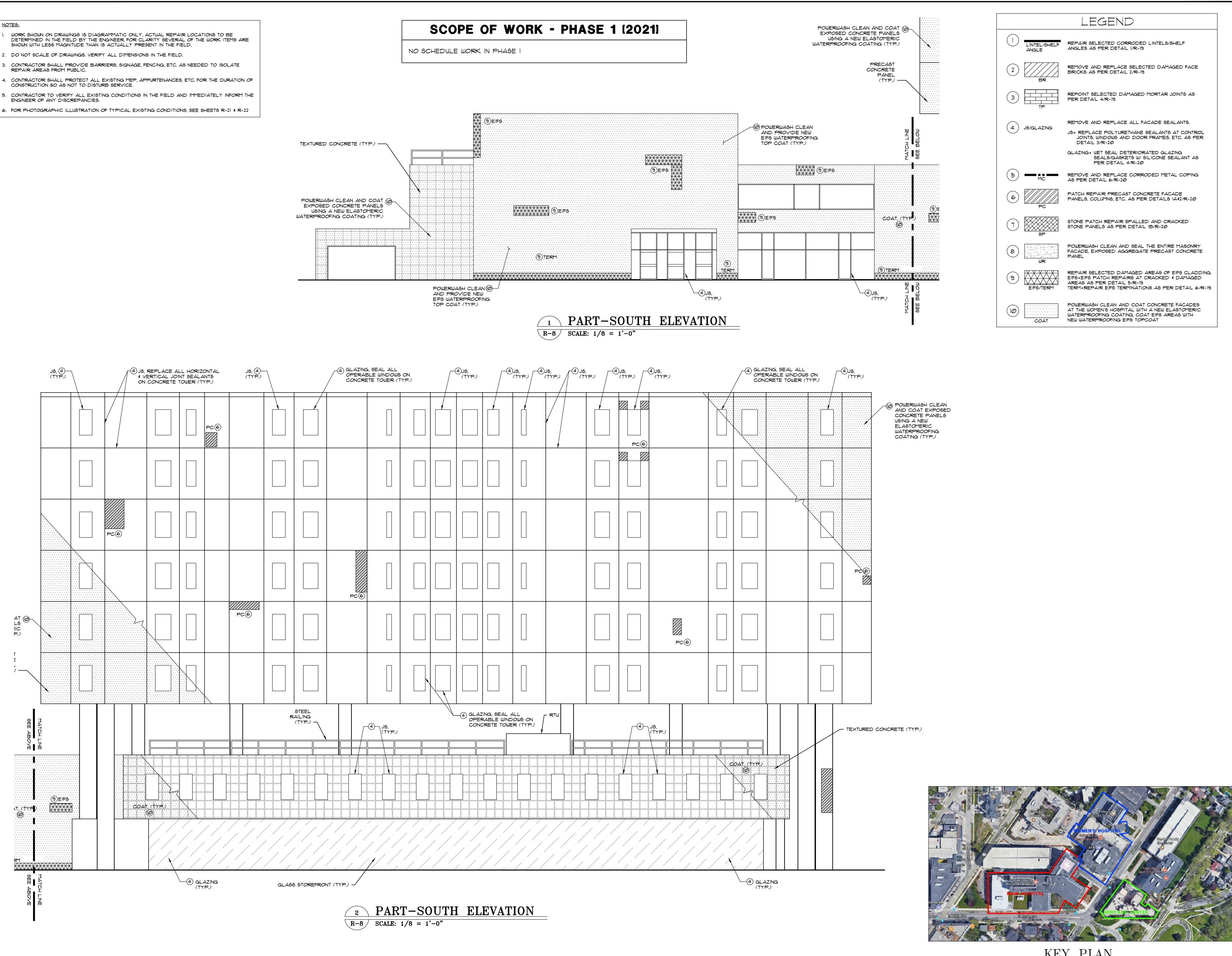


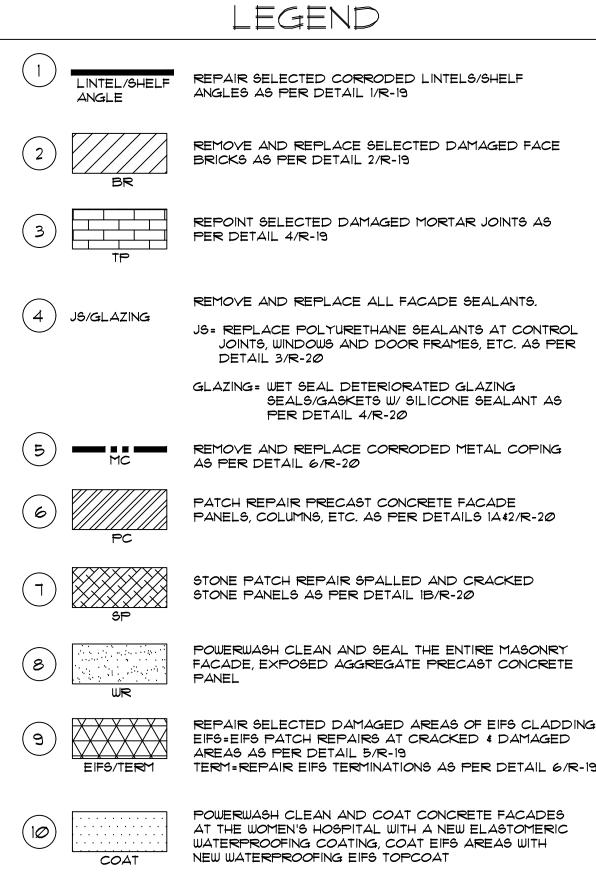


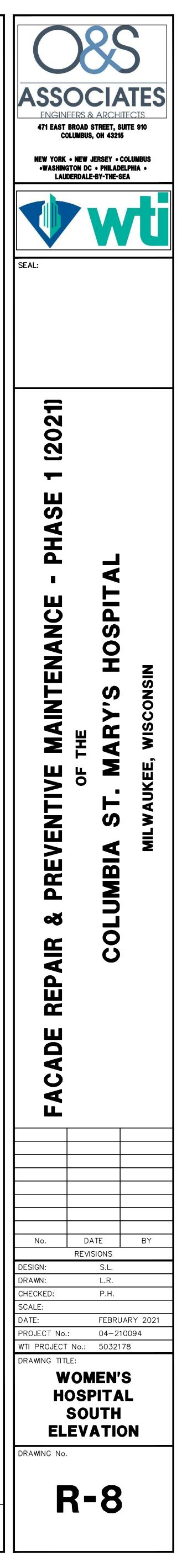
- SHOWN WITH LESS MAGNITUDE THAN IS ACTUALLY PRESENT IN THE FIELD.

- CONSTRUCTION SO AS NOT TO DISTURB SERVICE.
- ENGINEER OF ANY DISCREPANCIES.
- 6. FOR PHOTOGRAPHIC ILLUSTRATION OF TYPICAL EXISTING CONDITIONS, SEE SHEETS R-21 & R-22

[1		 	 	
	· · · ·	 	 	•••
[.]			 	· · ·
	····			
		 	 	• •
	•			
	1			
	1			
	1			







ENGINEER OF ANY DISCREPANCIES.

WORK SHOWN ON DRAWINGS IS DIAGRAMMATIC ONLY. ACTUAL REPAIR LOCATIONS TO BE DETERMINED IN THE FIELD BY THE ENGINEER. FOR CLARITY SEVERAL OF THE WORK ITEMS ARE SHOWN WITH LESS MAGNITUDE THAN IS ACTUALLY PRESENT IN THE FIELD. . DO NOT SCALE OF DRAWINGS. VERIFY ALL DIMENSIONS IN THE FIELD.

3. CONTRACTOR SHALL PROVIDE BARRIERS, SIGNAGE, FENCING, ETC. AS NEEDED TO ISOLATE REPAIR AREAS FROM PUBLIC.

4. CONTRACTOR SHALL PROTECT ALL EXISTING MEP, APPURTENANCES, ETC. FOR THE DURATION OF

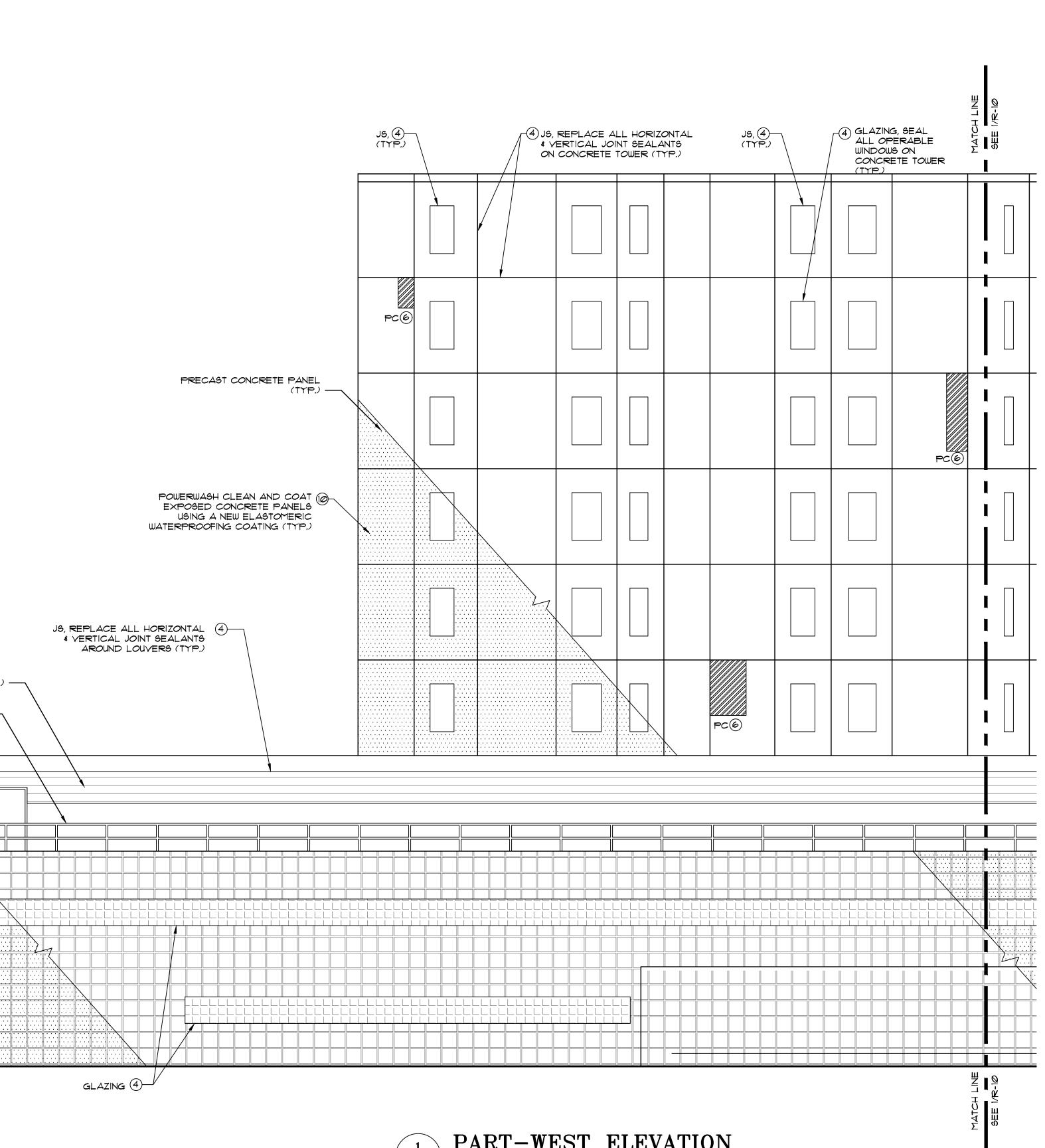
CONSTRUCTION SO AS NOT TO DISTURB SERVICE. 5. CONTRACTOR TO VERIFY ALL EXISTING CONDITIONS IN THE FIELD AND IMMEDIATELY INFORM THE

6. FOR PHOTOGRAPHIC ILLUSTRATION OF TYPICAL EXISTING CONDITIONS, SEE SHEETS R-21 & R-22

LOUVER (TYP.) ---

STEEL RAILING (TYP.) ----TEXTURED CONCRETE (TYP.) -SQUARE GLASS WINDOW (TYP.) -POWERWASH CLEAN AND COAT EXPOSED CONCRETE PANELS USING A NEW ELASTOMERIC WATERPROOFING COATING (TYP.) X ·:||.·.·|| APPROXIMATE EXISTING GRADE -

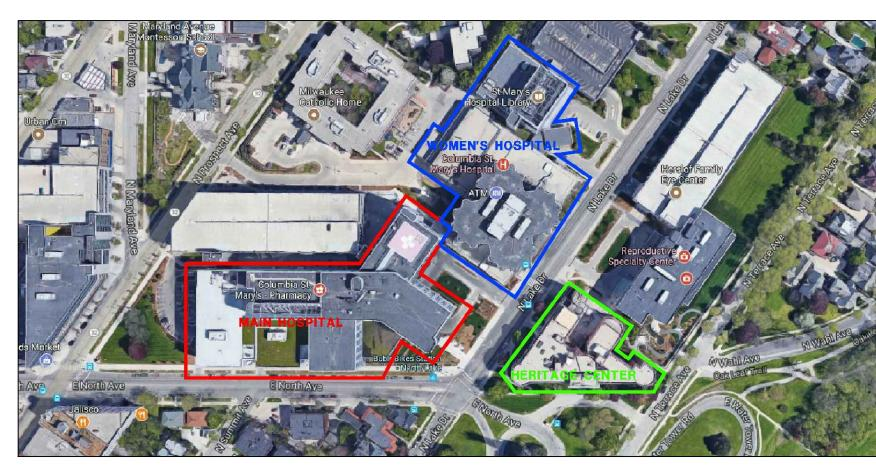
NO SCHEDULE WORK IN PHASE 1

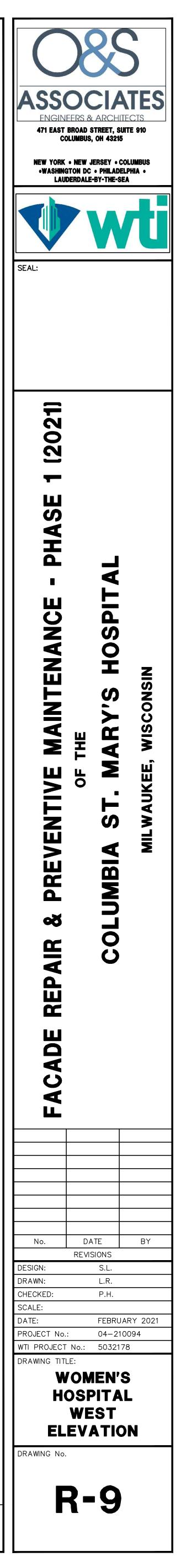


1 PART-WEST ELEVATION **R-9** SCALE: 1/8 = 1'-0"



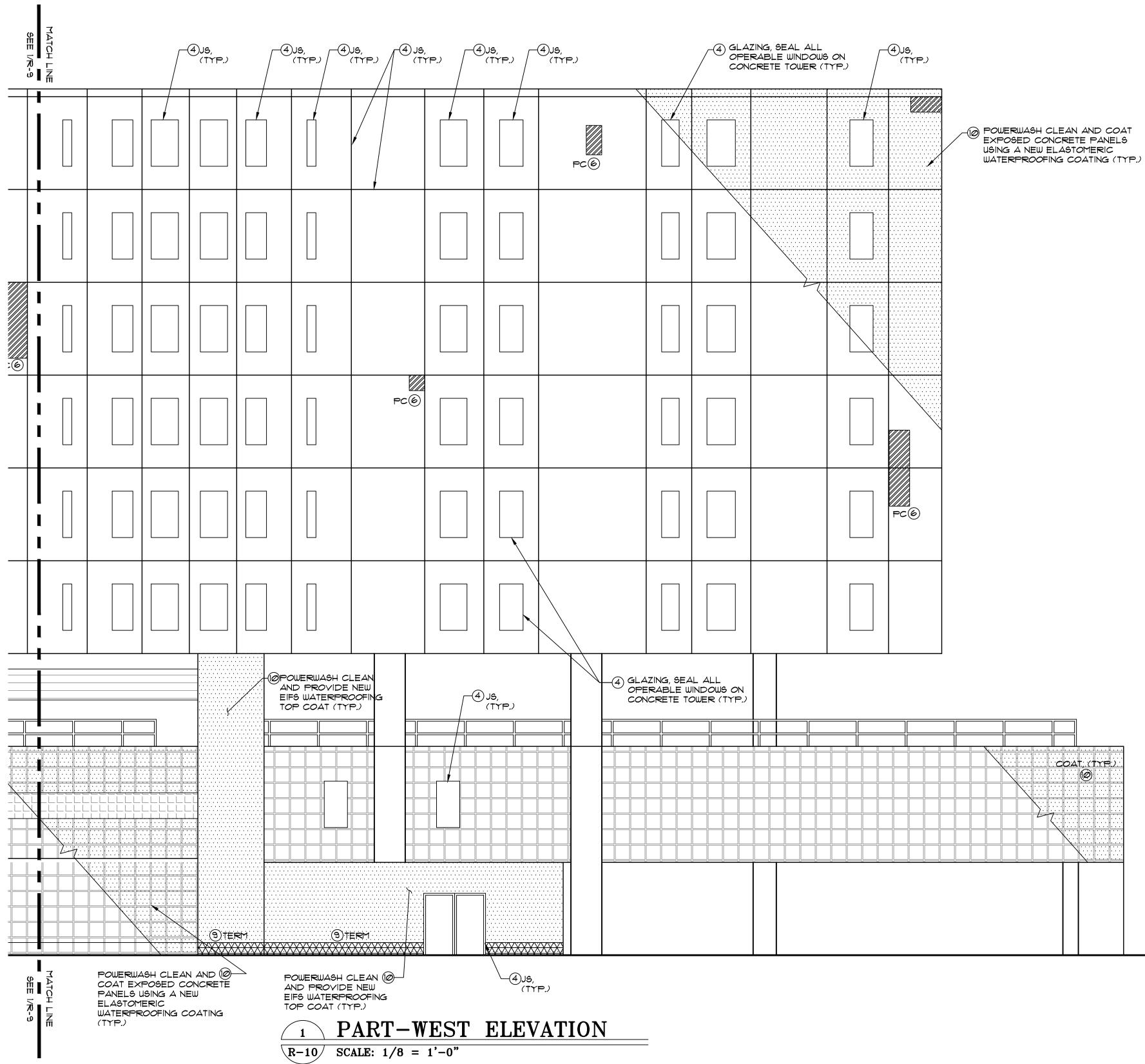
	LEGEND
1 LINTEL/SHELF ANGLE	REPAIR SELECTED CORRODED LINTELS/SHELF ANGLES AS PER DETAIL 1/R-19
2 ///// BR	REMOVE AND REPLACE SELECTED DAMAGED FACE BRICKS AS PER DETAIL 2/R-19
3 TP	REPOINT SELECTED DAMAGED MORTAR JOINTS AS PER DETAIL 4/R-19
4 JS/GLAZING	REMOVE AND REPLACE ALL FACADE SEALANTS. JS= REPLACE POLYURETHANE SEALANTS AT CONTROL JOINTS, WINDOWS AND DOOR FRAMES, ETC. AS PER DETAIL 3/R-20
	GLAZING= WET SEAL DETERIORATED GLAZING SEALS/GASKETS W/ SILICONE SEALANT AS PER DETAIL 4/R-20
5 - MC	REMOVE AND REPLACE CORRODED METAL COPING AS PER DETAIL 6/R-20
6 PC	PATCH REPAIR PRECAST CONCRETE FACADE PANELS, COLUMNS, ETC. AS PER DETAILS 1A\$2/R-20
	STONE PATCH REPAIR SPALLED AND CRACKED STONE PANELS AS PER DETAIL IB/R-20
8 8 WR	POWERWASH CLEAN AND SEAL THE ENTIRE MASONRY FACADE, EXPOSED AGGREGATE PRECAST CONCRETE PANEL
9 EIFS/TERM	REPAIR SELECTED DAMAGED AREAS OF EIFS CLADDING EIFS=EIFS PATCH REPAIRS AT CRACKED & DAMAGED AREAS AS PER DETAIL 5/R-13 TERM=REPAIR EIFS TERMINATIONS AS PER DETAIL 6/R-19
	POWERWASH CLEAN AND COAT CONCRETE FACADES AT THE WOMEN'S HOSPITAL WITH A NEW ELASTOMERIC WATERPROOFING COATING, COAT EIFS AREAS WITH NEW WATERPROOFING EIFS TOPCOAT





- WORK SHOWN ON DRAWINGS IS DIAGRAMMATIC ONLY, ACTUAL REPAIR LOCATIONS TO BE DETERMINED IN THE FIELD BY THE ENGINEER. FOR CLARITY SEVERAL OF THE WORK ITEMS ARE SHOWN WITH LESS MAGNITUDE THAN IS ACTUALLY PRESENT IN THE FIELD.
- 2. DO NOT SCALE OF DRAWINGS. VERIFY ALL DIMENSIONS IN THE FIELD.
- . CONTRACTOR SHALL PROVIDE BARRIERS, SIGNAGE, FENCING, ETC. AS NEEDED TO ISOLATE REPAIR AREAS FROM PUBLIC.
- 4. CONTRACTOR SHALL PROTECT ALL EXISTING MEP, APPURTENANCES, ETC. FOR THE DURATION OF CONSTRUCTION SO AS NOT TO DISTURB SERVICE.
- 5. CONTRACTOR TO VERIFY ALL EXISTING CONDITIONS IN THE FIELD AND IMMEDIATELY INFORM THE ENGINEER OF ANY DISCREPANCIES.

6. FOR PHOTOGRAPHIC ILLUSTRATION OF TYPICAL EXISTING CONDITIONS, SEE SHEETS R-21 & R-22

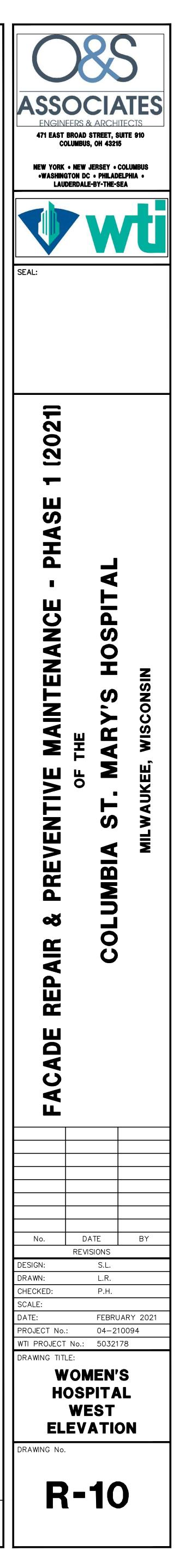


SCOPE OF WORK - PHASE 1 (2021)

NO SCHEDULE WORK IN PHASE 1

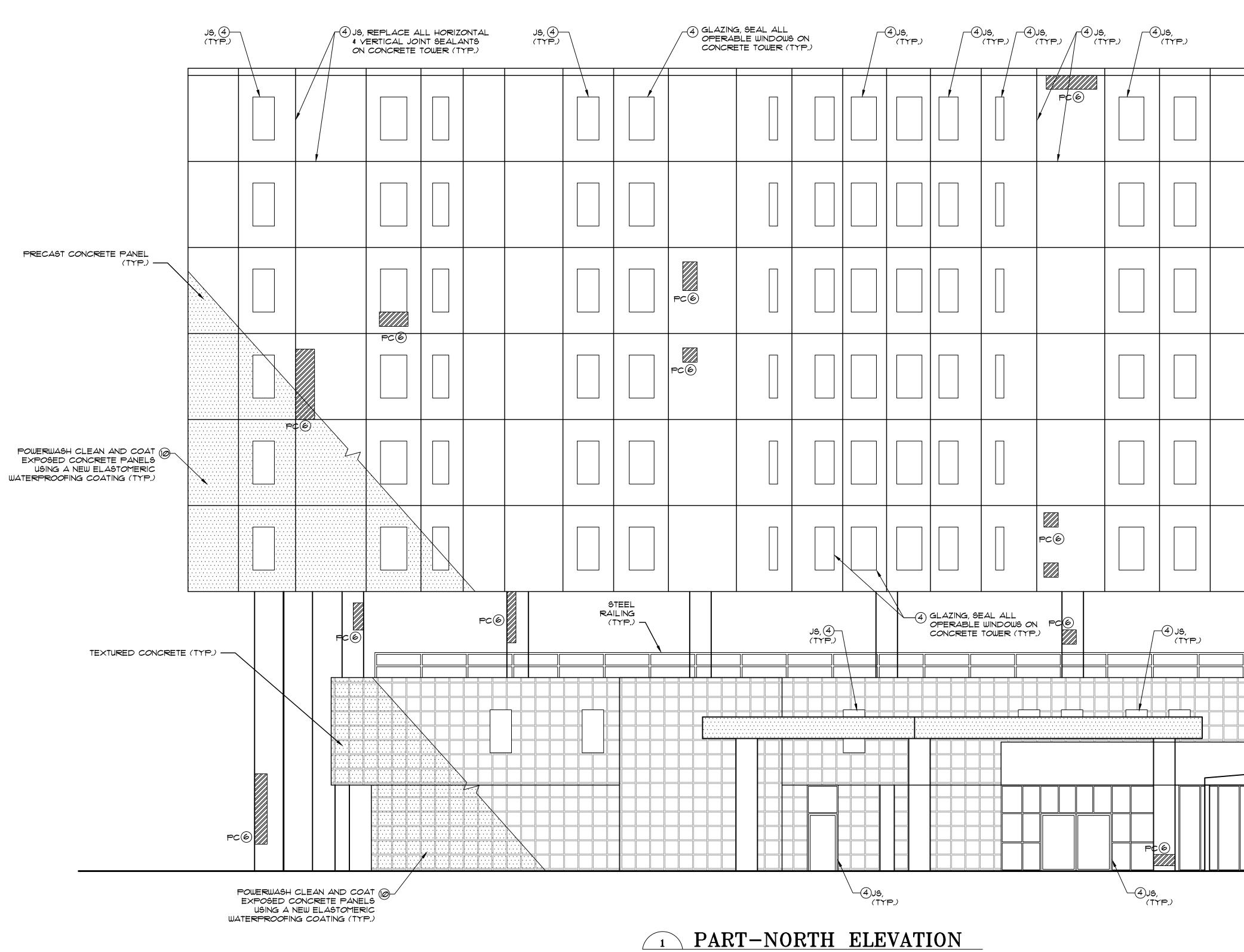
	LEGEND
1 LINTEL/SHELF ANGLE	REPAIR SELECTED CORRODED LINTELS/SHELF ANGLES AS PER DETAIL 1/R-19
2 ///// BR	REMOVE AND REPLACE SELECTED DAMAGED FACE BRICKS AS PER DETAIL 2/R-19
3 TP	REPOINT SELECTED DAMAGED MORTAR JOINTS AS PER DETAIL 4/R-19
4 JS/GLAZING	REMOVE AND REPLACE ALL FACADE SEALANTS. JS= REPLACE POLYURETHANE SEALANTS AT CONTROL JOINTS, WINDOWS AND DOOR FRAMES, ETC. AS PER DETAIL 3/R-20
	GLAZING= WET SEAL DETERIORATED GLAZING SEALS/GASKETS W/ SILICONE SEALANT AS PER DETAIL 4/R-20
5 - MC	REMOVE AND REPLACE CORRODED METAL COPING AS PER DETAIL 6/R-20
6 PC	PATCH REPAIR PRECAST CONCRETE FACADE PANELS, COLUMNS, ETC. AS PER DETAILS 1A\$2/R-20
	STONE PATCH REPAIR SPALLED AND CRACKED STONE PANELS AS PER DETAIL IB/R-20
8 8 WR	POWERWAGH CLEAN AND SEAL THE ENTIRE MAGONRY FACADE, EXPOSED AGGREGATE PRECAST CONCRETE PANEL
(9) EIF3/TERM	REPAIR SELECTED DAMAGED AREAS OF EIFS CLADDING EIFS=EIFS PATCH REPAIRS AT CRACKED & DAMAGED AREAS AS PER DETAIL 5/R-19 TERM=REPAIR EIFS TERMINATIONS AS PER DETAIL 6/R-19
	POWERWASH CLEAN AND COAT CONCRETE FACADES AT THE WOMEN'S HOSPITAL WITH A NEW ELASTOMERIC WATERPROOFING COATING, COAT EIFS AREAS WITH NEW WATERPROOFING EIFS TOPCOAT





- WORK SHOWN ON DRAWINGS IS DIAGRAMMATIC ONLY, ACTUAL REPAIR LOCATIONS TO BE DETERMINED IN THE FIELD BY THE ENGINEER. FOR CLARITY SEVERAL OF THE WORK ITEMS ARE SHOWN WITH LESS MAGNITUDE THAN IS ACTUALLY PRESENT IN THE FIELD.
- 2. DO NOT SCALE OF DRAWINGS. VERIFY ALL DIMENSIONS IN THE FIELD.
- 3. CONTRACTOR SHALL PROVIDE BARRIERS, SIGNAGE, FENCING, ETC. AS NEEDED TO ISOLATE REPAIR AREAS FROM PUBLIC.
- 4. CONTRACTOR SHALL PROTECT ALL EXISTING MEP, APPURTENANCES, ETC. FOR THE DURATION OF CONSTRUCTION SO AS NOT TO DISTURB SERVICE.
- 5. CONTRACTOR TO VERIFY ALL EXISTING CONDITIONS IN THE FIELD AND IMMEDIATELY INFORM THE ENGINEER OF ANY DISCREPANCIES.

6. FOR PHOTOGRAPHIC ILLUSTRATION OF TYPICAL EXISTING CONDITIONS, SEE SHEETS R-21 & R-22



SCOPE OF WORK - PHASE 1 (2021)

NO SCHEDULE WORK IN PHASE 1

R-11 SCALE: 1/8 = 1'-0''

	LEGEND
1 LINTEL/SHELF ANGLE	REPAIR SELECTED CORRODED LINTELS/SHELF ANGLES AS PER DETAIL 1/R-19
2 ///// BR	REMOVE AND REPLACE SELECTED DAMAGED FACE BRICKS AS PER DETAIL 2/R-19
(3) (1) (1) (1) (1) (1) (1) (1) (1) (1) (1	REPOINT SELECTED DAMAGED MORTAR JOINTS AS PER DETAIL 4/R-19
	REMOVE AND REPLACE ALL FACADE SEALANTS.
(4) JS/GLAZING	JS= REPLACE POLYURETHANE SEALANTS AT CONTROL JOINTS, WINDOWS AND DOOR FRAMES, ETC. AS PER DETAIL 3/R-20
	GLAZING= WET SEAL DETERIORATED GLAZING SEALS/GASKETS W/ SILICONE SEALANT AS PER DETAIL 4/R-20
5 — MC	REMOVE AND REPLACE CORRODED METAL COPING AS PER DETAIL 6/R-20
6 PC	PATCH REPAIR PRECAST CONCRETE FACADE PANELS, COLUMNS, ETC. AS PER DETAILS 1A\$2/R-20
	STONE PATCH REPAIR SPALLED AND CRACKED STONE PANELS AS PER DETAIL IB/R-20
8 WR	POWERWASH CLEAN AND SEAL THE ENTIRE MASONRY FACADE, EXPOSED AGGREGATE PRECAST CONCRETE PANEL
9 EIFS/TERM	REPAIR SELECTED DAMAGED AREAS OF EIFS CLADDING EIFS=EIFS PATCH REPAIRS AT CRACKED & DAMAGED AREAS AS PER DETAIL 5/R-19 TERM=REPAIR EIFS TERMINATIONS AS PER DETAIL 6/R-19

POWERWASH CLEAN AND COAT CONCRETE FACADES

AT THE WOMEN'S HOSPITAL WITH A NEW ELASTOMERIC

WATERPROOFING COATING, COAT EIFS AREAS WITH

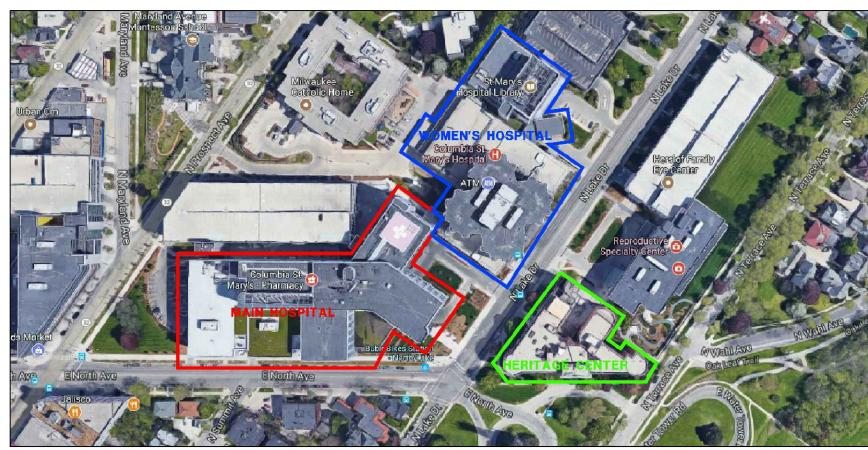
NEW WATERPROOFING EIFS TOPCOAT

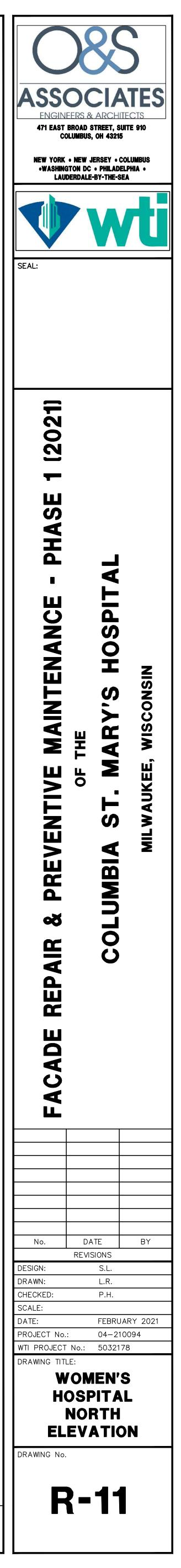
PC6 ____ PC6

Ada?

(10)

COAT







2. DO NOT SCALE OF DRAWINGS. VERIFY ALL DIMENSIONS IN THE FIELD.

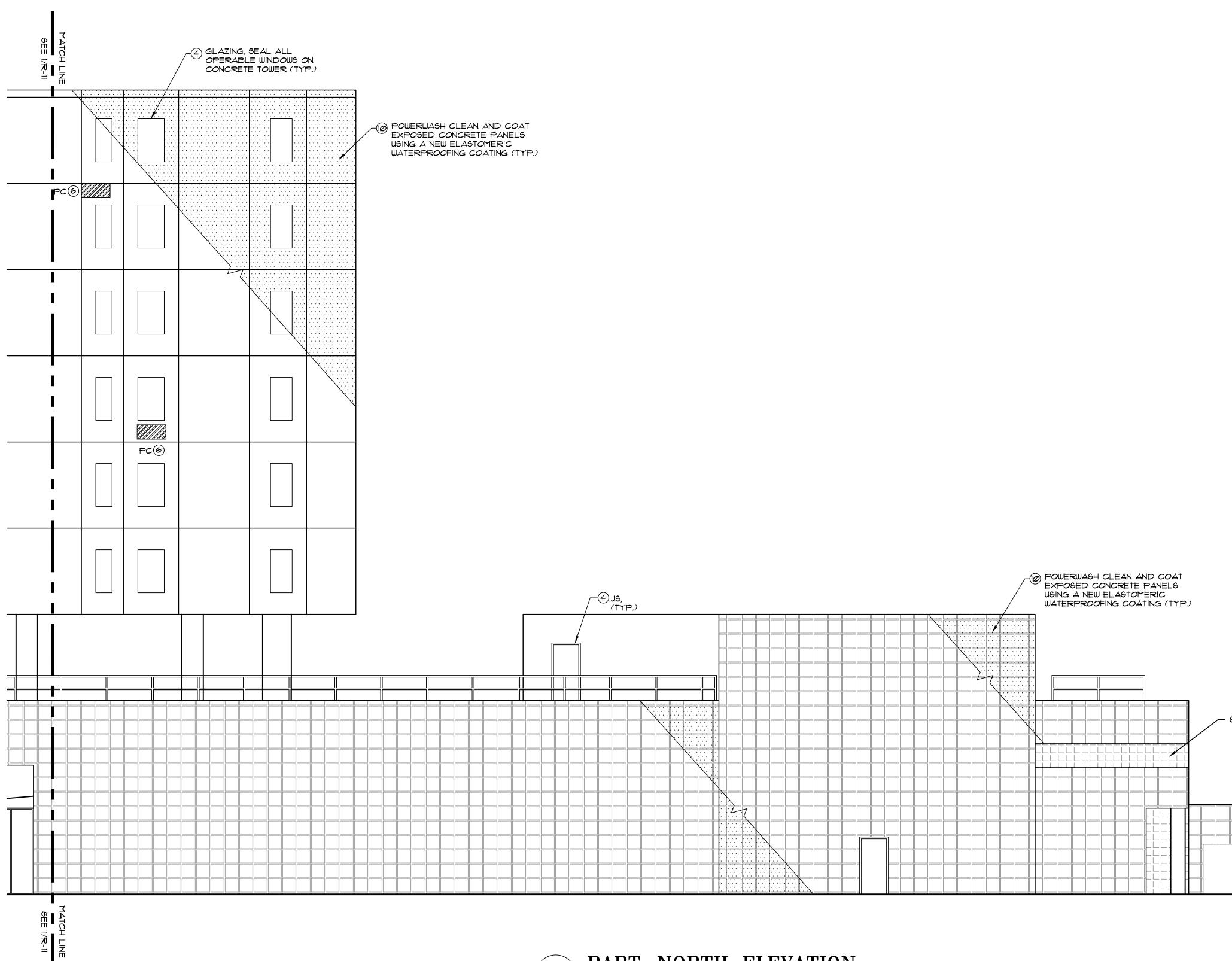
NOTES:

3. CONTRACTOR SHALL PROVIDE BARRIERS, SIGNAGE, FENCING, ETC. AS NEEDED TO ISOLATE REPAIR AREAS FROM PUBLIC.

4. CONTRACTOR SHALL PROTECT ALL EXISTING MEP, APPURTENANCES, ETC. FOR THE DURATION OF CONSTRUCTION SO AS NOT TO DISTURB SERVICE.

5. CONTRACTOR TO VERIFY ALL EXISTING CONDITIONS IN THE FIELD AND IMMEDIATELY INFORM THE ENGINEER OF ANY DISCREPANCIES.

6. FOR PHOTOGRAPHIC ILLUSTRATION OF TYPICAL EXISTING CONDITIONS, SEE SHEETS R-21 & R-22



SCOPE OF WORK - PHASE 1 (2021)

NO SCHEDULE WORK IN PHASE

AT S	
TP.)	

1 PART-NORTH ELEVATION

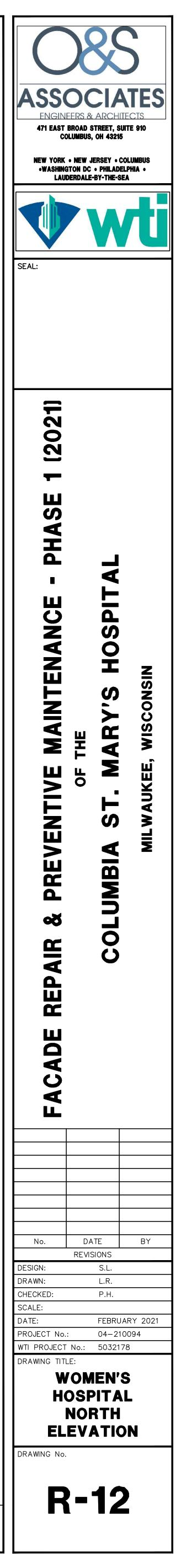
R-12 SCALE: 1/8 = 1'-0"

3	E	1

	LEGEND
1 LINTEL/SHELF ANGLE	REPAIR SELECTED CORRODED LINTELS/SHELF ANGLES AS PER DETAIL 1/R-19
2	REMOVE AND REPLACE SELECTED DAMAGED FACE BRICKS AS PER DETAIL 2/R-19
3 TP	REPOINT SELECTED DAMAGED MORTAR JOINTS AS PER DETAIL 4/R-19
4 JS/GLAZING	REMOVE AND REPLACE ALL FACADE SEALANTS. JS= REPLACE POLYURETHANE SEALANTS AT CONTROL JOINTS, WINDOWS AND DOOR FRAMES, ETC. AS PER DETAIL 3/R-20
	GLAZING= WET SEAL DETERIORATED GLAZING SEALS/GASKETS W/ SILICONE SEALANT AS PER DETAIL 4/R-20
5 - MC	REMOVE AND REPLACE CORRODED METAL COPING AS PER DETAIL 6/R-20
6 PC	PATCH REPAIR PRECAST CONCRETE FACADE PANELS, COLUMNS, ETC. AS PER DETAILS 1A\$2/R-20
	STONE PATCH REPAIR SPALLED AND CRACKED STONE PANELS AS PER DETAIL IB/R-20
	POWERWAGH CLEAN AND SEAL THE ENTIRE MAGONRY FACADE, EXPOSED AGGREGATE PRECAST CONCRETE PANEL
	REPAIR SELECTED DAMAGED AREAS OF EIFS CLADDING EIFS=EIFS PATCH REPAIRS AT CRACKED & DAMAGED AREAS AS PER DETAIL 5/R-19 TERM=REPAIR EIFS TERMINATIONS AS PER DETAIL 6/R-19
	POWERWASH CLEAN AND COAT CONCRETE FACADES AT THE WOMEN'S HOSPITAL WITH A NEW ELASTOMERIC WATERPROOFING COATING, COAT EIFS AREAS WITH NEW WATERPROOFING EIFS TOPCOAT

- SQUARE GLASS WINDOW (TYP.)





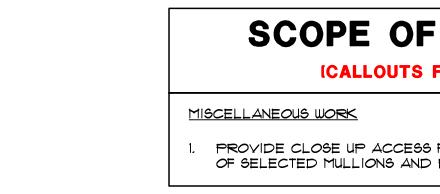
- WORK SHOWN ON DRAWINGS IS DIAGRAMMATIC ONLY. ACTUAL REPAIR LOCATIONS TO BE DETERMINED IN THE FIELD BY THE ENGINEER. FOR CLARITY SEVERAL OF THE WORK ITEMS ARE SHOWN WITH LESS MAGNITUDE THAN IS ACTUALLY PRESENT IN THE FIELD.
- 2. DO NOT SCALE OF DRAWINGS, VERIFY ALL DIMENSIONS IN THE FIELD.
- . CONTRACTOR SHALL PROVIDE BARRIERS, SIGNAGE, FENCING, ETC. AS NEEDED TO ISOLATE REPAIR AREAS FROM PUBLIC.
- 4. CONTRACTOR SHALL PROTECT ALL EXISTING MEP, APPURTENANCES, ETC. FOR THE DURATION OF CONSTRUCTION SO AS NOT TO DISTURB SERVICE.
- 5. CONTRACTOR TO VERIFY ALL EXISTING CONDITIONS IN THE FIELD AND IMMEDIATELY INFORM THE ENGINEER OF ANY DISCREPANCIES.

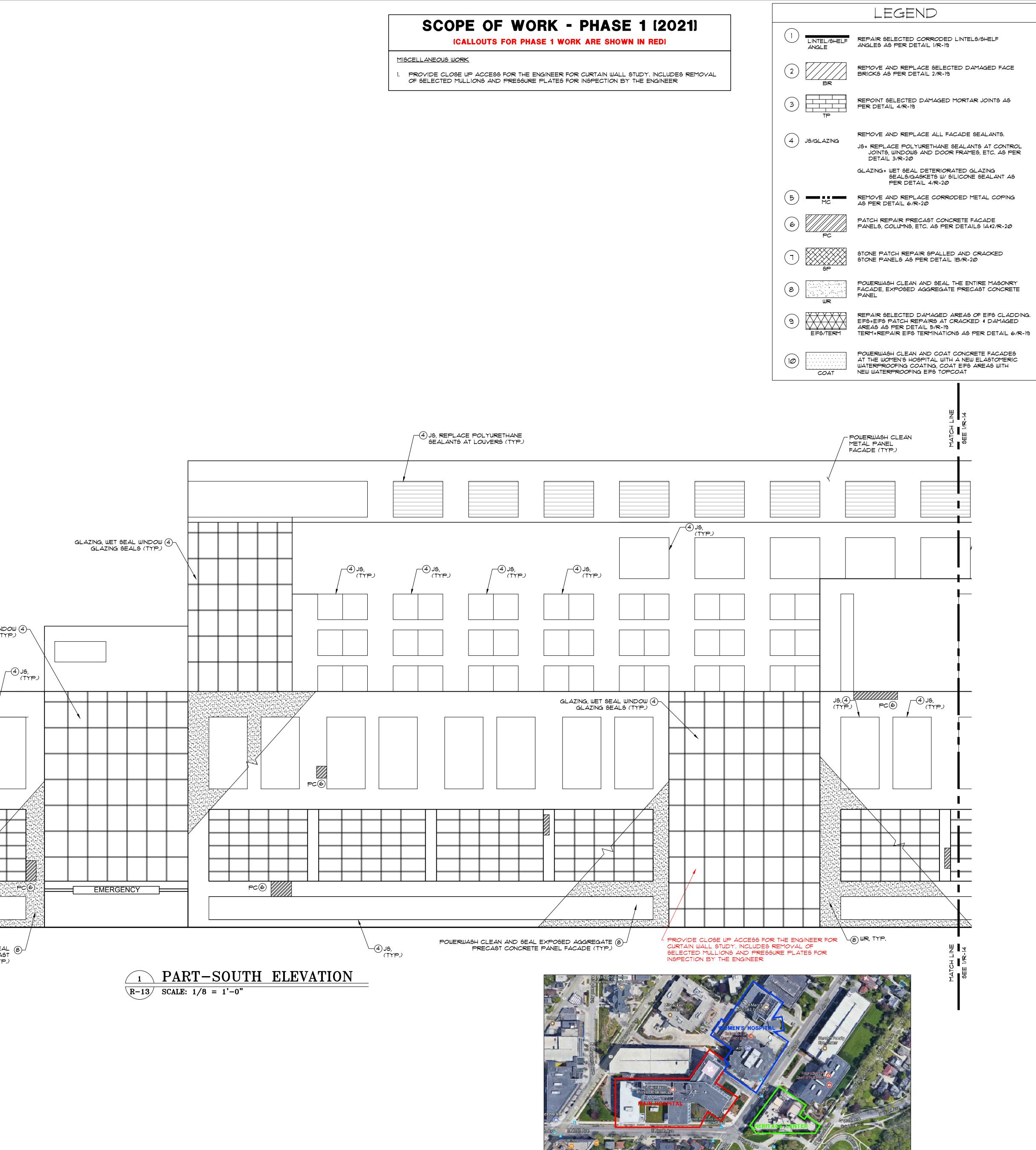
6. FOR PHOTOGRAPHIC ILLUSTRATION OF TYPICAL EXISTING CONDITIONS, SEE SHEETS R-21 & R-22

GLAZING, WET SEAL WINDOW (4)-GLAZING SEALS (TYP.)

۲			/		/								
						PCO							
													T
									╡╞			\sum	
									=				╞
		PC6								4	$\langle \cdot \rangle$		

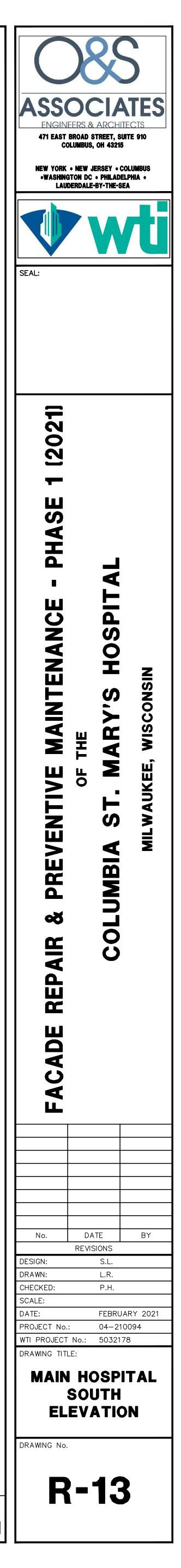
POWERWASH CLEAN AND SEAL B EXPOSED AGGREGATE PRECAST CONCRETE PANEL FACADE (TYP.)

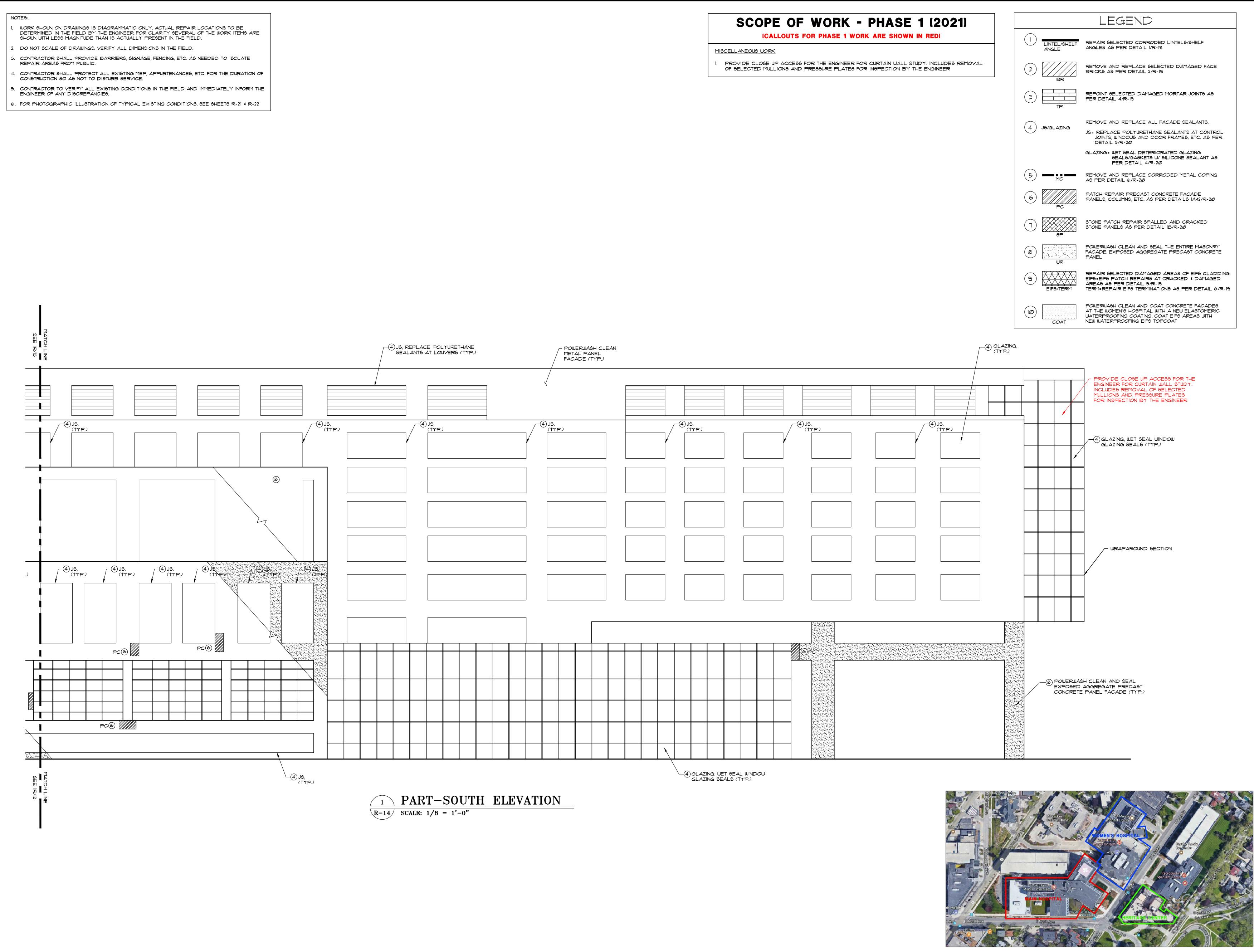


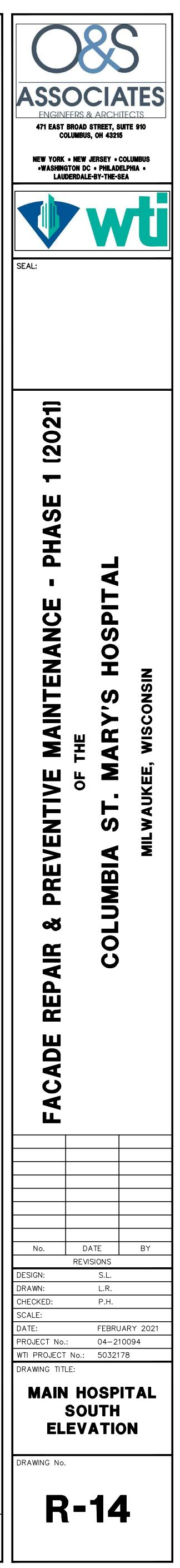


<u>KEY PLAN</u>

FUR PRICING ONLY. NOT FOR CONSTRUCTION

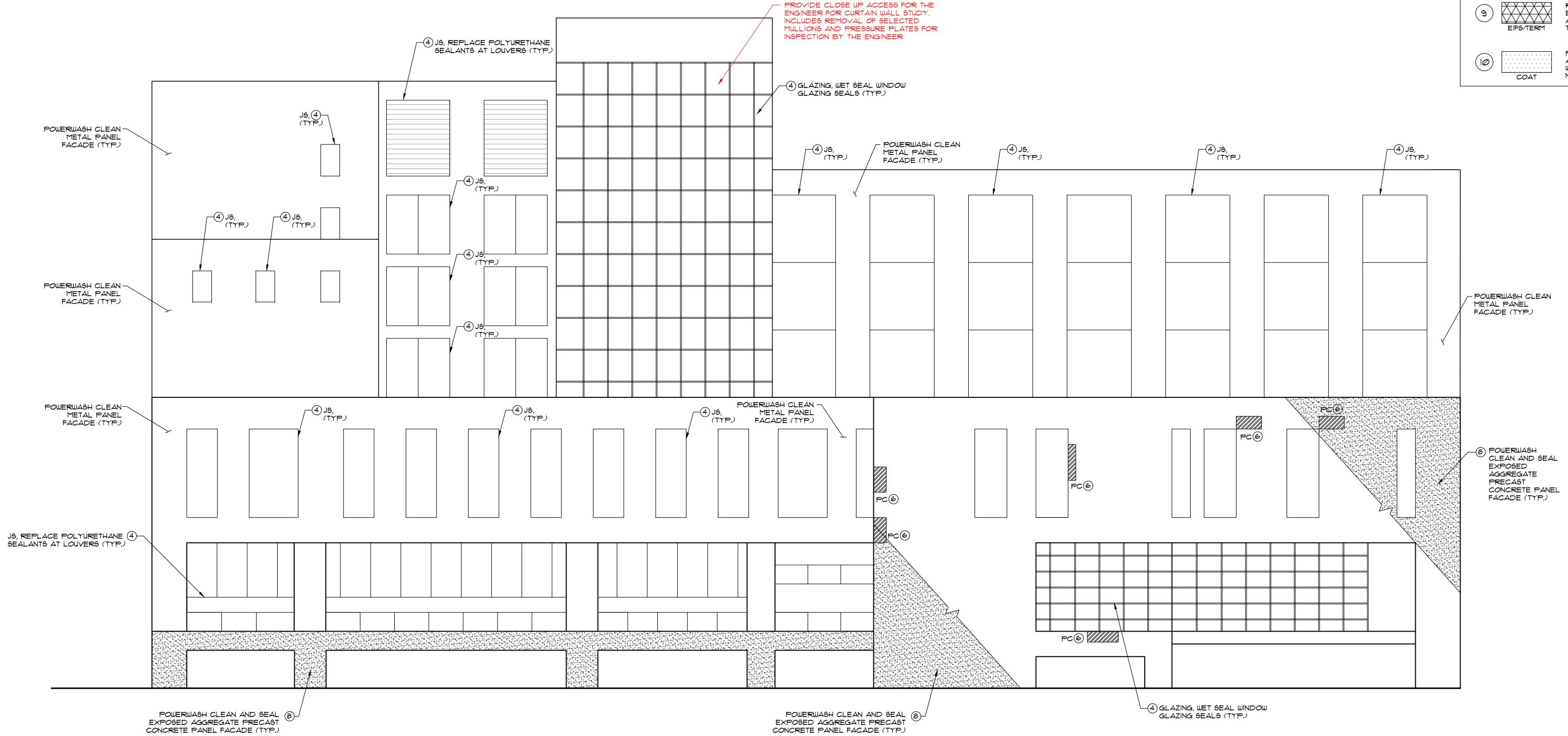






- WORK SHOWN ON DRAWINGS IS DIAGRAMMATIC ONLY, ACTUAL REPAIR LOCATIONS TO BE DETERMINED IN THE FIELD BY THE ENGINEER. FOR CLARITY SEVERAL OF THE WORK ITEMS ARE SHOWN WITH LESS MAGNITUDE THAN IS ACTUALLY PRESENT IN THE FIELD.
- DO NOT SCALE OF DRAWINGS. VERIFY ALL DIMENSIONS IN THE FIELD.
- CONTRACTOR SHALL PROVIDE BARRIERS, SIGNAGE, FENCING, ETC. AS NEEDED TO ISOLATE REPAIR AREAS FROM PUBLIC.
- CONTRACTOR SHALL PROTECT ALL EXISTING MEP, APPURTENANCES, ETC. FOR THE DURATION OF CONSTRUCTION SO AS NOT TO DISTURB SERVICE.
- 5. CONTRACTOR TO VERIFY ALL EXISTING CONDITIONS IN THE FIELD AND IMMEDIATELY INFORM THE ENGINEER OF ANY DISCREPANCIES.

6. FOR PHOTOGRAPHIC ILLUSTRATION OF TYPICAL EXISTING CONDITIONS, SEE SHEETS R-21 & R-22



1 R-15 SCALE: 1/8 = 1'-0"

SCOPE OF WORK - PHASE 1 (2021) **ICALLOUTS FOR PHASE 1 WORK ARE SHOWN IN RED**

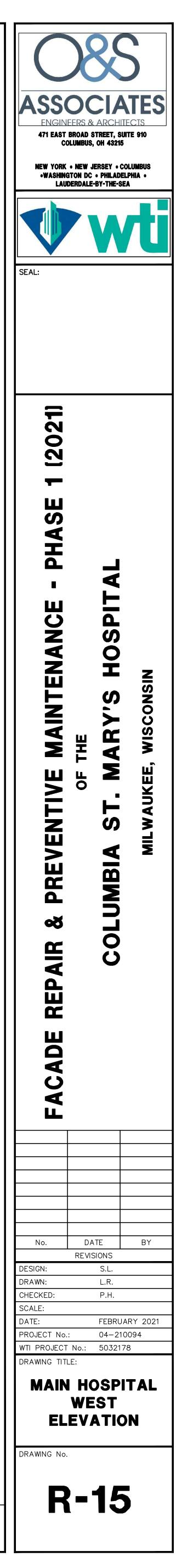


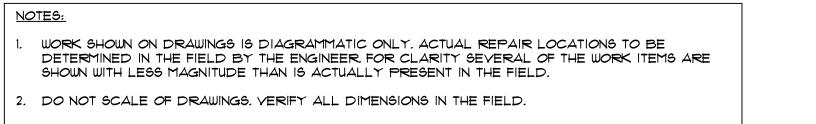
PROVIDE CLOSE UP ACCESS FOR THE ENGINEER FOR CURTAIN WALL STUDY. INCLUDES REMOVAL OF SELECTED MULLIONS AND PRESSURE PLATES FOR INSPECTION BY THE ENGINEER

WEST ELEVATION

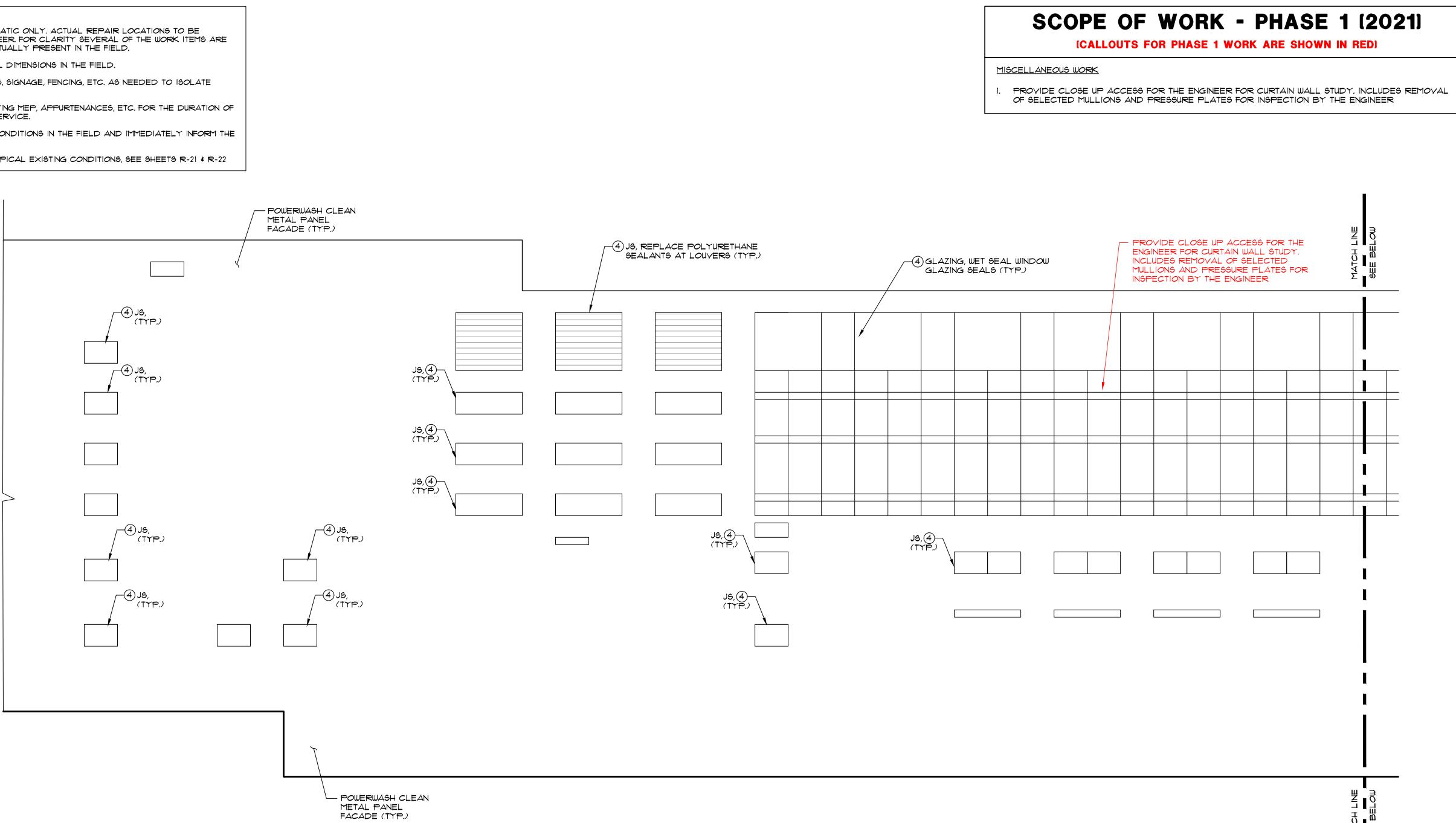
LEGEND
REPAIR SELECTED CORRODED LINTELS/SHELF ANGLES AS PER DETAIL 1/R-19
REMOVE AND REPLACE SELECTED DAMAGED FACE BRICKS AS PER DETAIL 2/R-19
REPOINT SELECTED DAMAGED MORTAR JOINTS AS PER DETAIL 4/R-19
REMOVE AND REPLACE ALL FACADE SEALANTS.
JS= REPLACE POLYURETHANE SEALANTS AT CONTROL JOINTS, WINDOWS AND DOOR FRAMES, ETC. AS PER DETAIL 3/R-20
GLAZING= WET SEAL DETERIORATED GLAZING SEALS/GASKETS W/ SILICONE SEALANT AS PER DETAIL 4/R-20
REMOVE AND REPLACE CORRODED METAL COPING AS PER DETAIL 6/R-20
PATCH REPAIR PRECAST CONCRETE FACADE PANELS, COLUMNS, ETC. AS PER DETAILS 1A\$2/R-20
STONE PATCH REPAIR SPALLED AND CRACKED STONE PANELS AS PER DETAIL IB/R-20
POWERWASH CLEAN AND SEAL THE ENTIRE MASONRY FACADE, EXPOSED AGGREGATE PRECAST CONCRETE PANEL
REPAIR SELECTED DAMAGED AREAS OF EIFS CLADDING EIFS=EIFS PATCH REPAIRS AT CRACKED & DAMAGED AREAS AS PER DETAIL 5/R-19 TERM=REPAIR EIFS TERMINATIONS AS PER DETAIL 6/R-19
POWERWASH CLEAN AND COAT CONCRETE FACADES AT THE WOMEN'S HOSPITAL WITH A NEW ELASTOMERIC WATERPROOFING COATING, COAT EIFS AREAS WITH NEW WATERPROOFING EIFS TOPCOAT



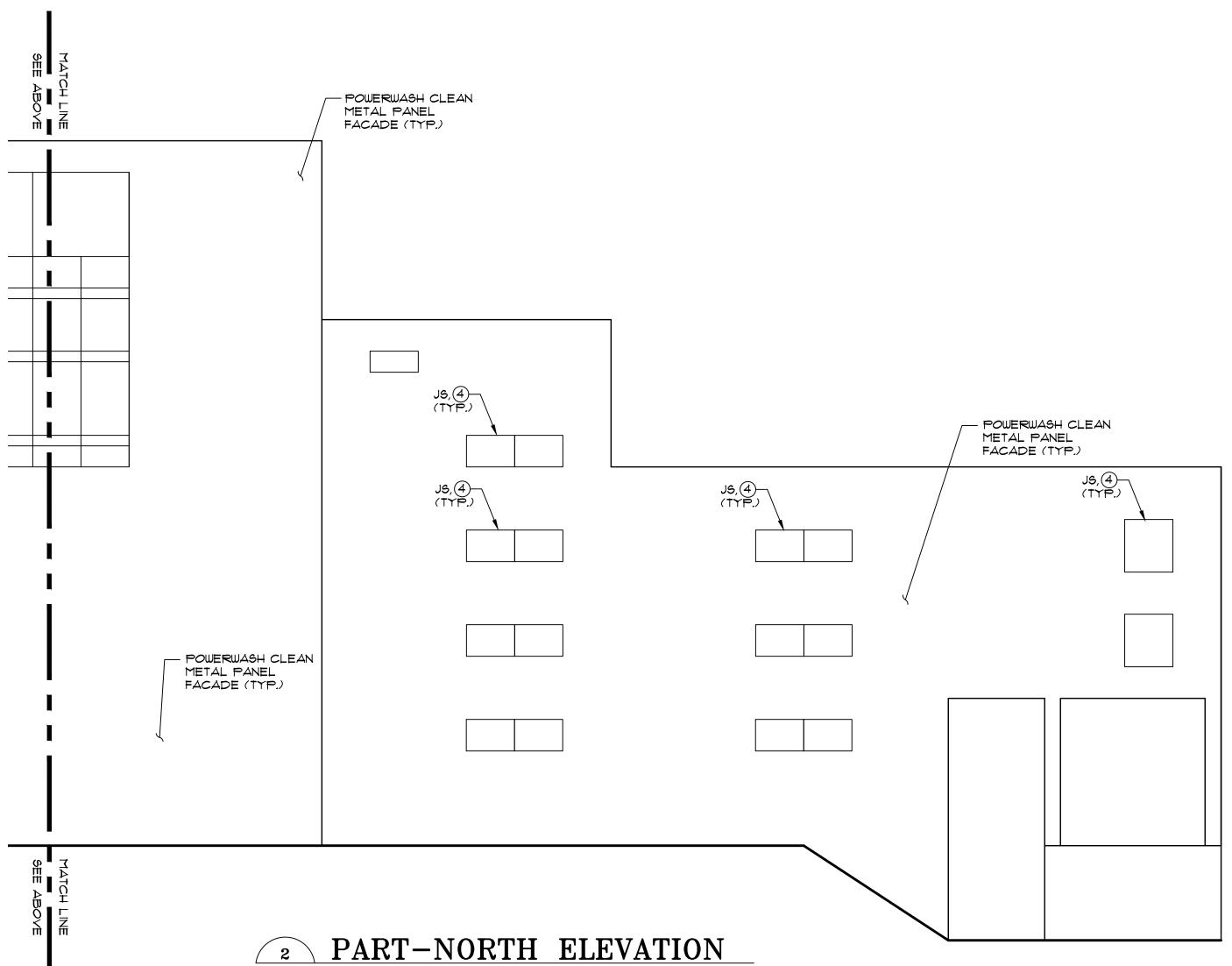


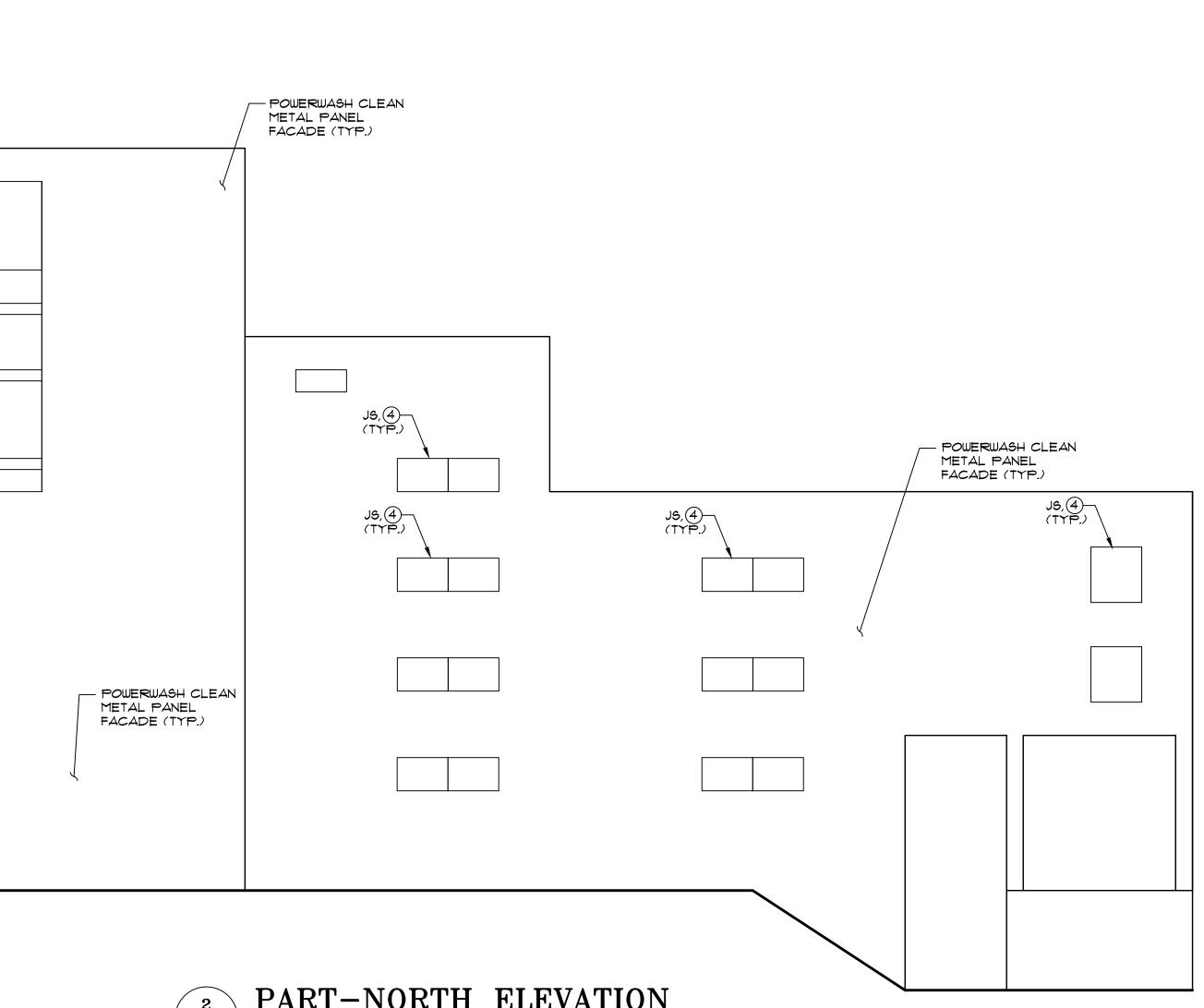


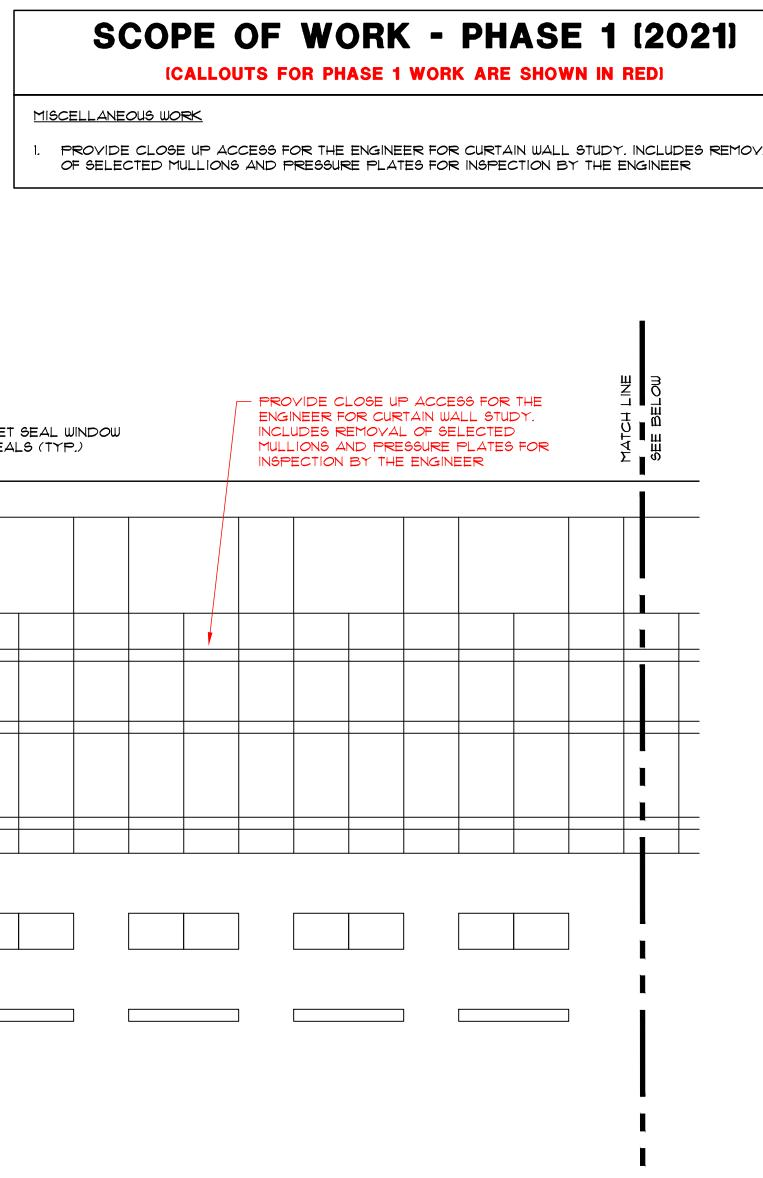
- 3. CONTRACTOR SHALL PROVIDE BARRIERS, SIGNAGE, FENCING, ETC. AS NEEDED TO ISOLATE REPAIR AREAS FROM PUBLIC.
- 4. CONTRACTOR SHALL PROTECT ALL EXISTING MEP, APPURTENANCES, ETC. FOR THE DURATION OF CONSTRUCTION SO AS NOT TO DISTURB SERVICE.
- 5. CONTRACTOR TO VERIFY ALL EXISTING CONDITIONS IN THE FIELD AND IMMEDIATELY INFORM THE ENGINEER OF ANY DISCREPANCIES.
- 6. FOR PHOTOGRAPHIC ILLUSTRATION OF TYPICAL EXISTING CONDITIONS, SEE SHEETS R-21 & R-22

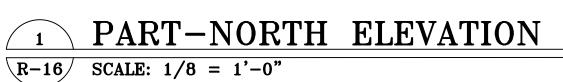








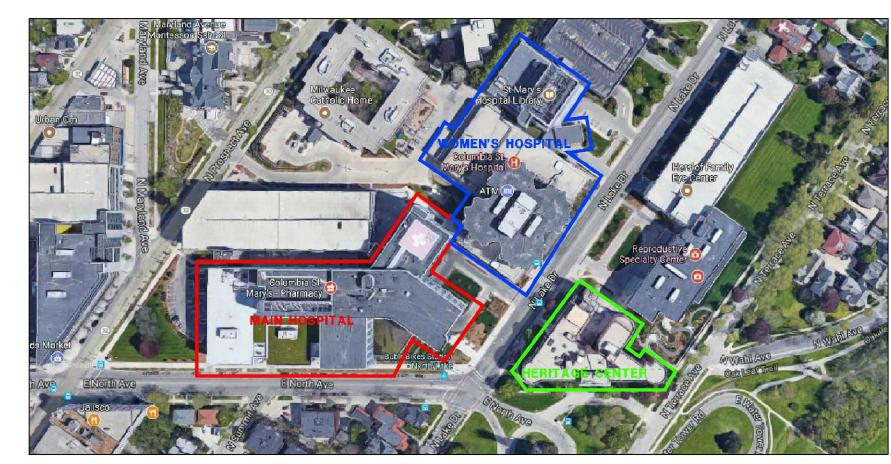


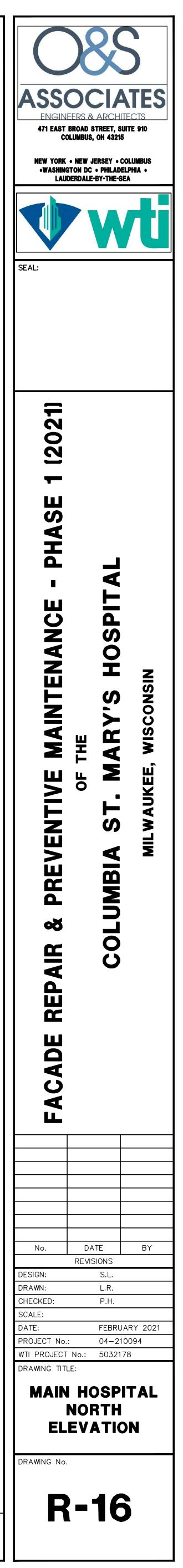


R-16 SCALE: 1/8 = 1'-0"

		LEGEND
1	LINTEL/SHELF ANGLE	REPAIR SELECTED CORRODED LINTELS/SHELF ANGLES AS PER DETAIL 1/R-19
2	BR	REMOVE AND REPLACE SELECTED DAMAGED FACE BRICKS AS PER DETAIL 2/R-19
3		REPOINT SELECTED DAMAGED MORTAR JOINTS AS PER DETAIL 4/R-19
4	JS/GLAZING	REMOVE AND REPLACE ALL FACADE SEALANTS. JS= REPLACE POLYURETHANE SEALANTS AT CONTROL JOINTS, WINDOWS AND DOOR FRAMES, ETC. AS PER DETAIL 3/R-20
		GLAZING= WET SEAL DETERIORATED GLAZING SEALS/GASKETS W/ SILICONE SEALANT AS PER DETAIL 4/R-20
5	MC	REMOVE AND REPLACE CORRODED METAL COPING AS PER DETAIL 6/R-20
6	PC	PATCH REPAIR PRECAST CONCRETE FACADE PANELS, COLUMNS, ETC. AS PER DETAILS 1A\$2/R-20
Ţ	SP	STONE PATCH REPAIR SPALLED AND CRACKED STONE PANELS AS PER DETAIL IB/R-20
8		POWERWASH CLEAN AND SEAL THE ENTIRE MASONRY FACADE, EXPOSED AGGREGATE PRECAST CONCRETE PANEL
٩		REPAIR SELECTED DAMAGED AREAS OF EIFS CLADDING. EIFS=EIFS PATCH REPAIRS AT CRACKED & DAMAGED AREAS AS PER DETAIL 5/R-19 TERM=REPAIR EIFS TERMINATIONS AS PER DETAIL 6/R-19
10	COAT	POWERWASH CLEAN AND COAT CONCRETE FACADES AT THE WOMEN'S HOSPITAL WITH A NEW ELASTOMERIC WATERPROOFING COATING, COAT EIFS AREAS WITH NEW WATERPROOFING EIFS TOPCOAT

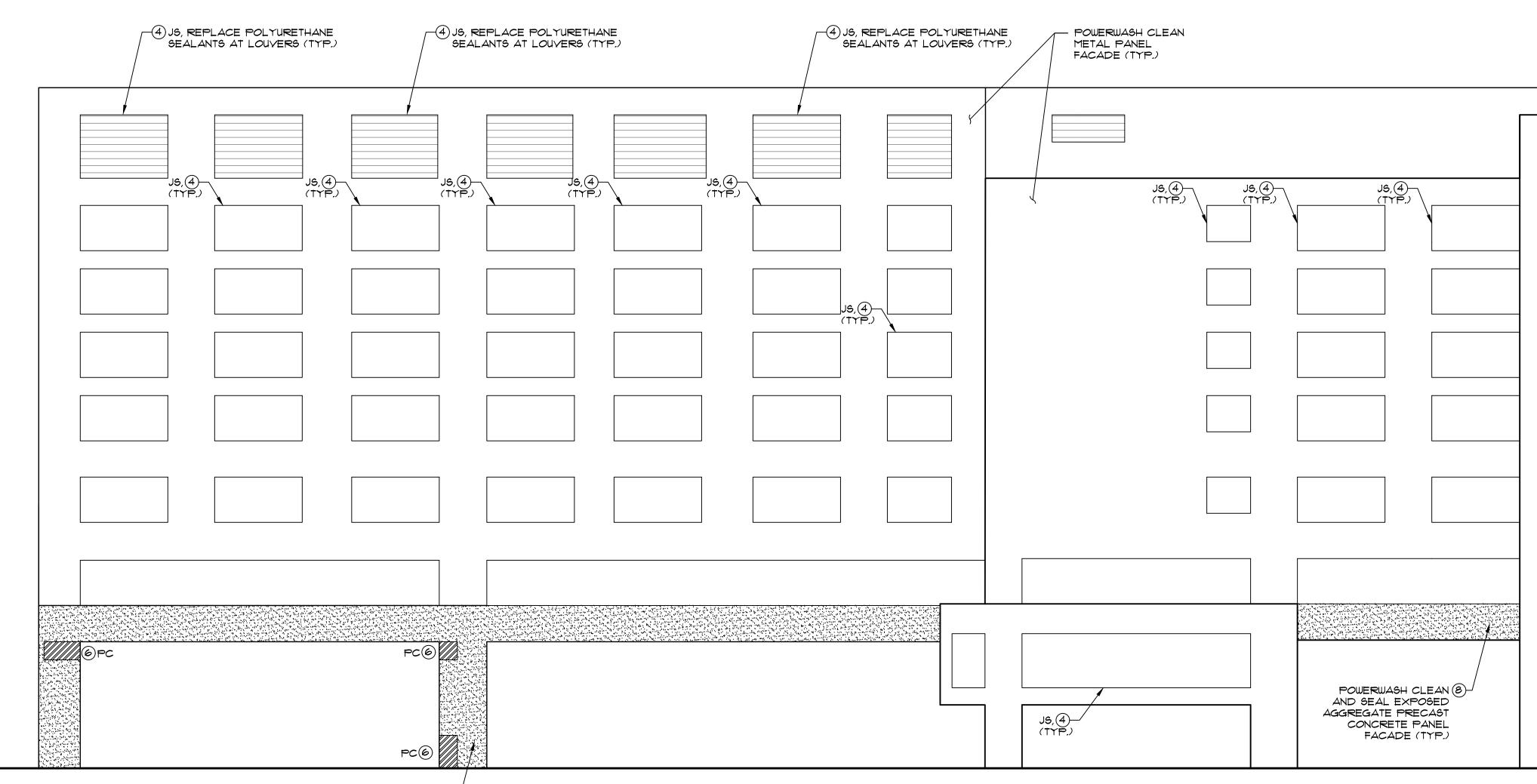






- WORK SHOWN ON DRAWINGS IS DIAGRAMMATIC ONLY, ACTUAL REPAIR LOCATIONS TO BE DETERMINED IN THE FIELD BY THE ENGINEER FOR CLARITY SEVERAL OF THE WORK ITEMS ARE SHOWN WITH LESS MAGNITUDE THAN IS ACTUALLY PRESENT IN THE FIELD.
- 2. DO NOT SCALE OF DRAWINGS. VERIFY ALL DIMENSIONS IN THE FIELD.
- 3. CONTRACTOR SHALL PROVIDE BARRIERS, SIGNAGE, FENCING, ETC. AS NEEDED TO ISOLATE REPAIR AREAS FROM PUBLIC.
- 4. CONTRACTOR SHALL PROTECT ALL EXISTING MEP, APPURTENANCES, ETC. FOR THE DURATION OF CONSTRUCTION SO AS NOT TO DISTURB SERVICE.
- 5. CONTRACTOR TO VERIFY ALL EXISTING CONDITIONS IN THE FIELD AND IMMEDIATELY INFORM THE ENGINEER OF ANY DISCREPANCIES.

6. FOR PHOTOGRAPHIC ILLUSTRATION OF TYPICAL EXISTING CONDITIONS, SEE SHEETS R-21 & R-22



POWERWASH CLEAN AND SEAL O EXPOSED AGGREGATE PRECAST CONCRETE PANEL FACADE (TYP.)

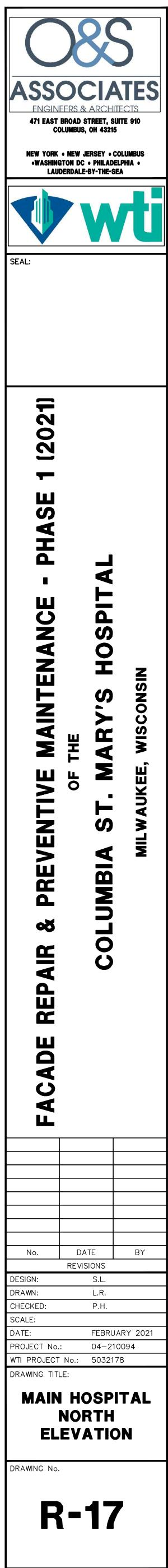
SCOPE OF W

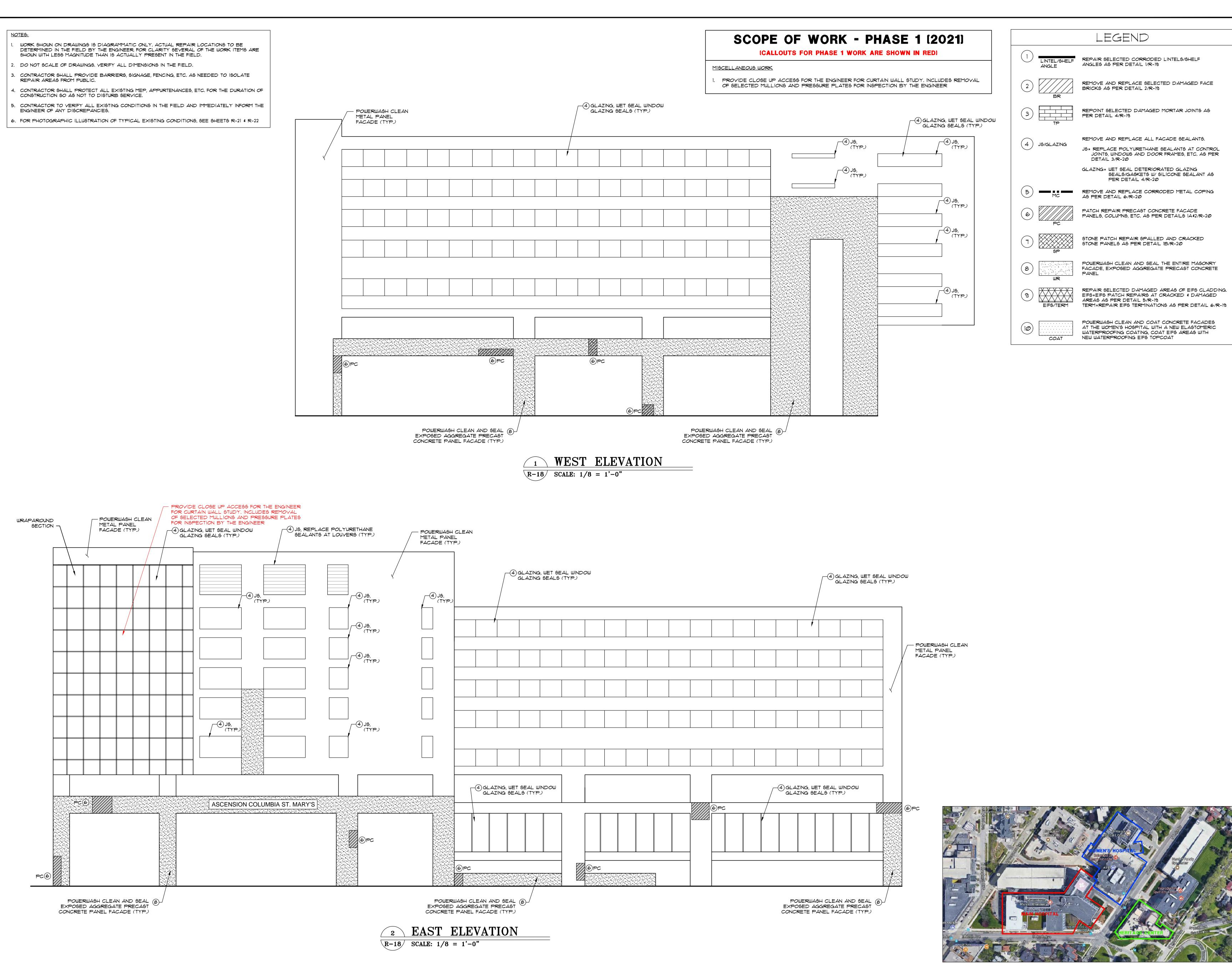
NO SCHEDULE WORK IN PHASE

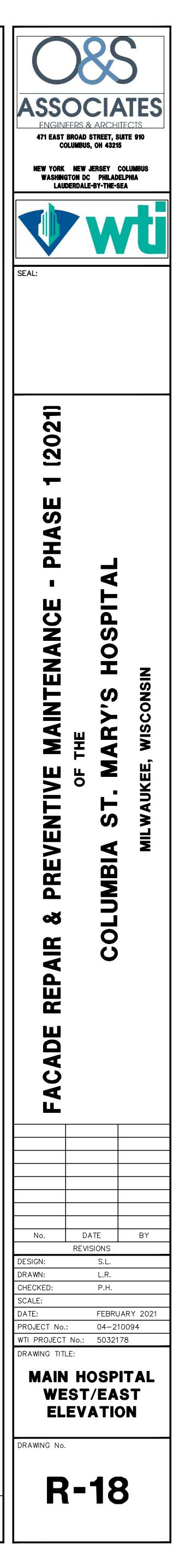
<u>1</u> PART-NORTH ELEVATION

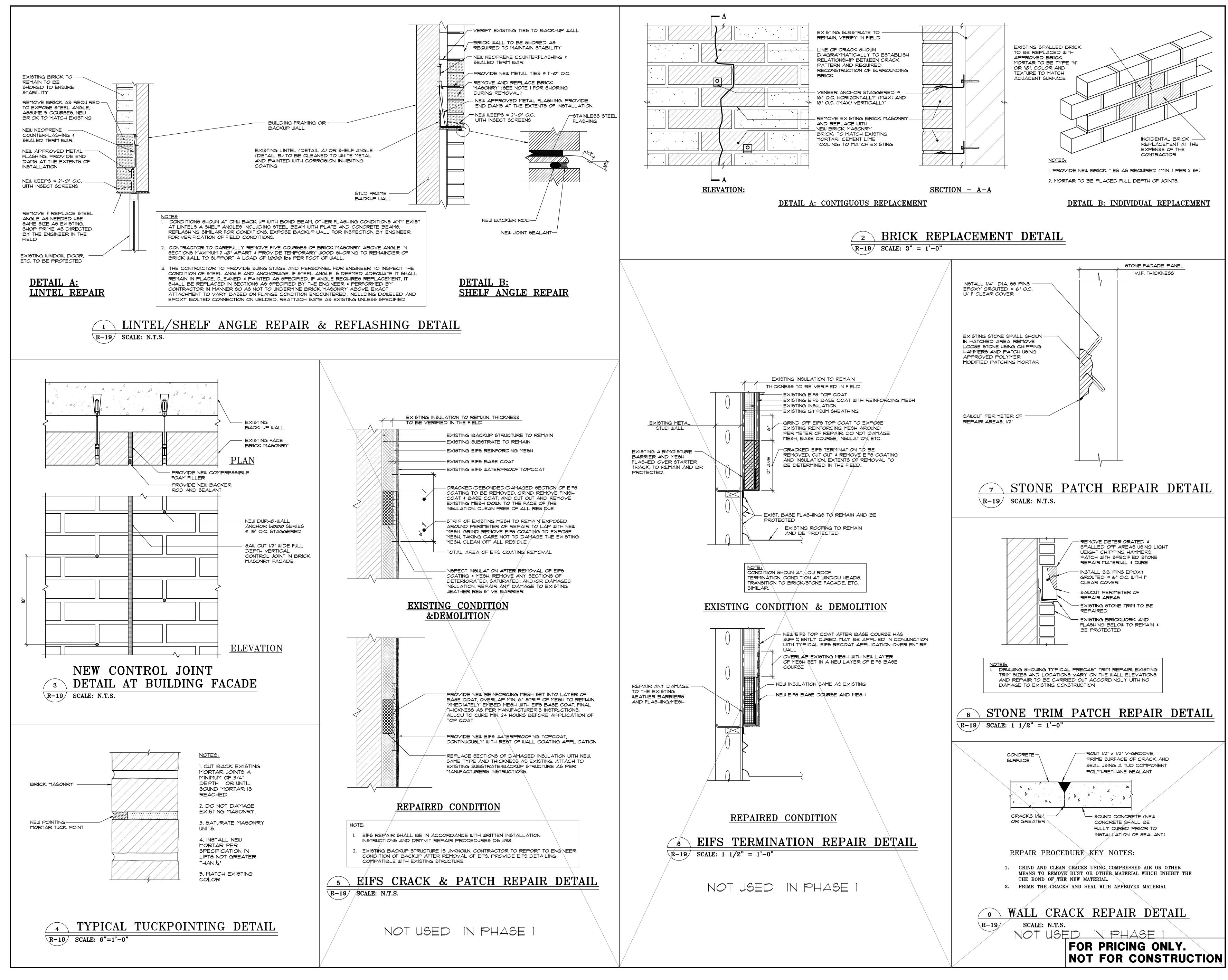
R-17 SCALE: 1/8 = 1'-0''

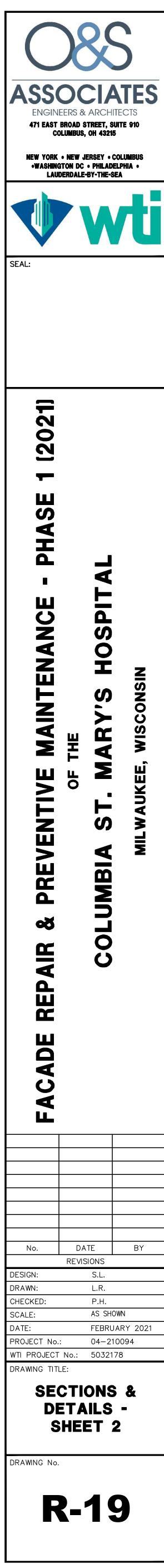


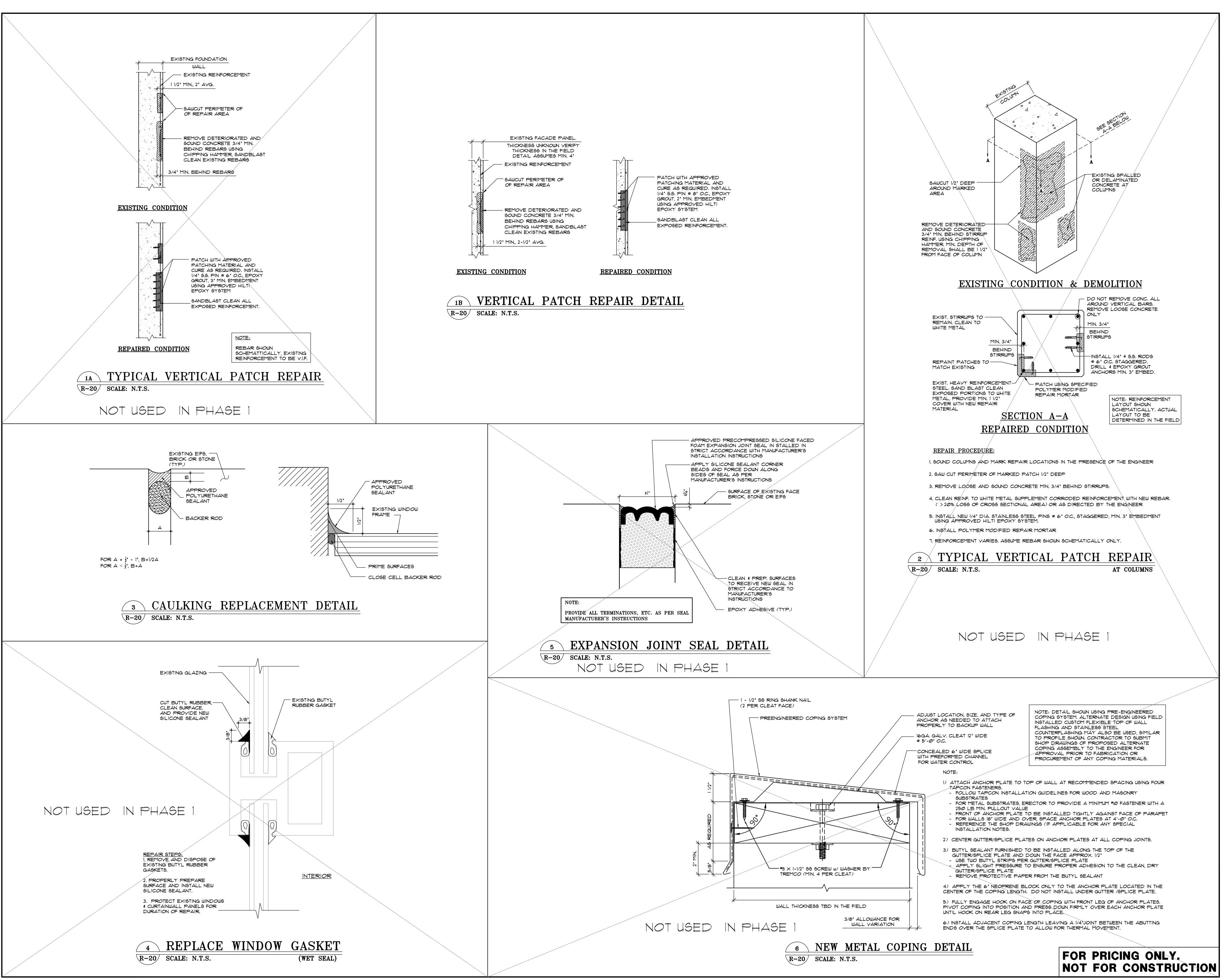


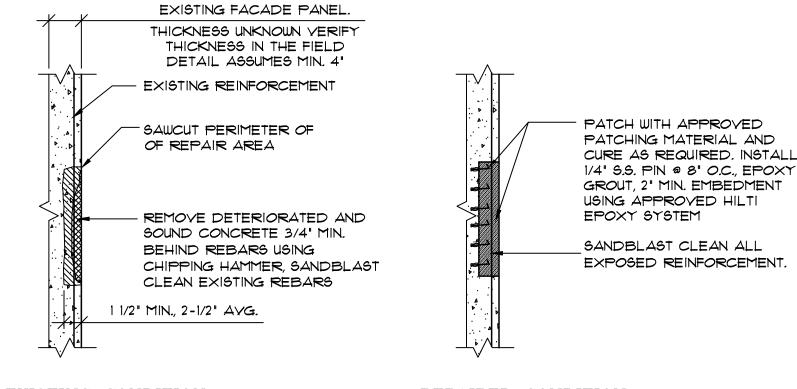




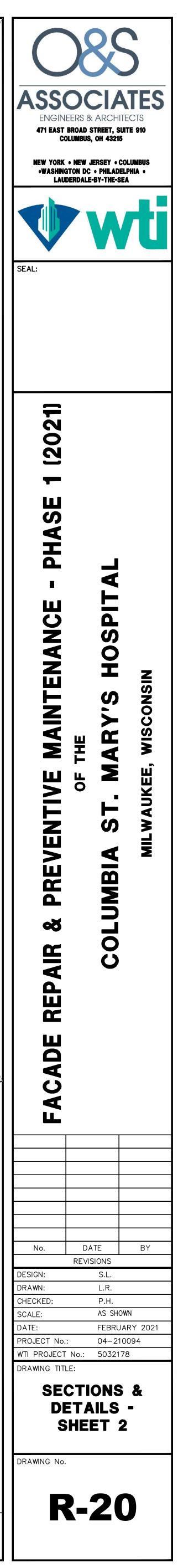














EXISTING CONDITION PHOTOS - SHEET 1



OVERALL VIEW OF NORTH ELEVATION OF WOMEN'S HOSPITAL BUILDING





CRACKED AND DETERIORATED MORTAR JOINTS



OVERALL VIEW OF SOUTH ELEVATION WOMEN'S HOSPITAL BUILDING

MORTAR DETERIORATION AT SHELF ANGLE



FACE BRICK CRACKING AT CORNER

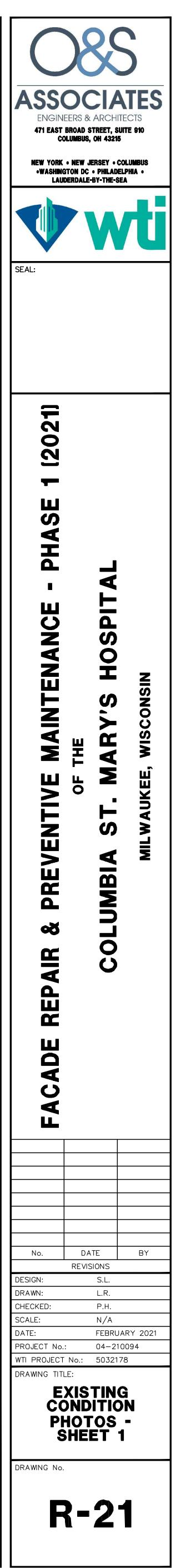
MORTAR DETERIORATION DUE TO CORROSION AT LINTEL

VERTICAL CRACKING AT BRICK PIERS



CRACKING AT MORTAR JOINT







EXISTING CONDITION PHOTOS - SHEET 2



NOT FOR CONSTRUCTION

