## MHD UPDATE

Kirsten Johnson Commissioner of Health

PUBLIC SAFETY AND HEALTH COMMITTEE APRIL 2021







## **VACCINE UPDATE**

### MHD has administered over 95,000 Doses to DATE

- 21.7% Fully Vaccinated
- 38.3% Single Dose
- Wisconsin Center 2,000/day (500-800 first dose)
- FEMA Friday, May 28<sup>th</sup>
  - Transition to Northwest and Southside Health Centers
- Emphasis on mobile sites
  - Community Partners, Faith Based Org, Worksites
  - Homebound

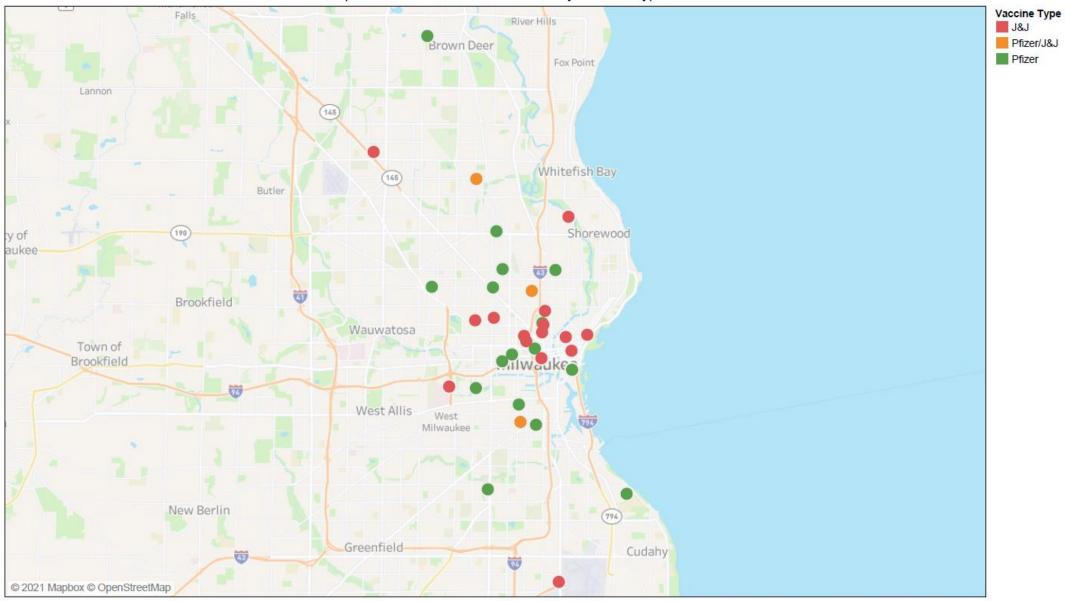


# JOHNSON & JOHNSON

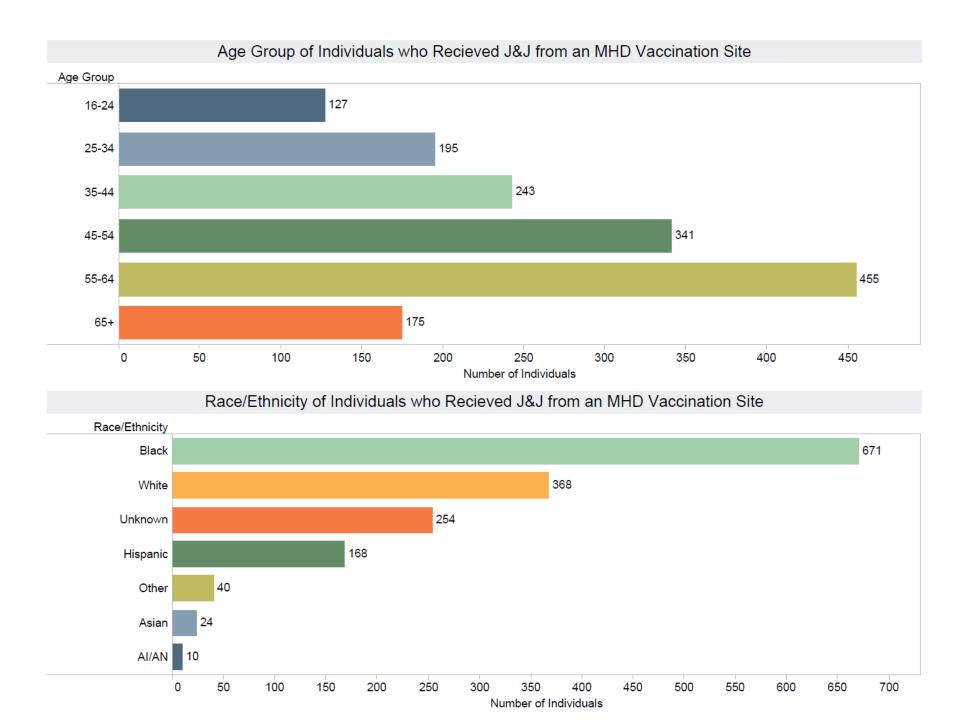
### MHD PAUSED ON APRIL 13<sup>TH</sup>

Site Name	Doses Administe	ered
All Saints Catholic Church		43
Homebound		26
Greater New Birth Church		770
Super 8		10
American Family Field		97
Salvation Army Rescue Lodge		70
Pathfinders		17
Guest House of Milwaukee		68
Repairers of the Breech		38
Next Door		18
Milwaukee Rescue Mission		5
Women's Care Center		8
Friendship House		7
Wisconsin Center		15
North Division High School		88
South Division High School		142
Ambassador Inn Hotel		15
Mexican Consulate		38
Autumn West Community Advocate		10
Hillside Terrace		33
Convent Hill		20
Pathways		4
	Total	1542

#### Map of Mobile COVID Vaccine Sites by Vaccine Type



Map based on average of Longitude and average of Latitude. Color shows details about Vaccine Type. Details are shown for Site Name. The view is filtered on Vaccine Type, which keeps J&J, Pfizer and Pfizer/J&J.



#### **Key Performance Metrics - Updated on Thursdays**

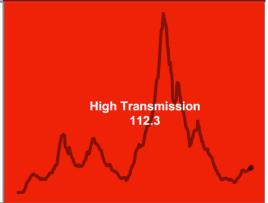
Last Updated: April 15, 2021

Return to Overview

#### Rate of COVID-19 cases per 100,000 over 7 days

Total number of new cases in the City of Milwaukee in the last 7 days divided by the City of Milwaukee population and multiplying by 100,000. Population data is based on US Census, 2019.

Blue (Low Transmission): 0-9
Yellow (Moderate Transmission): 10-49
Orange (Substantial Transmission): 50-99
Red (High Transmission): 100-149
Purple (Extreme Transmission) ≥ 150



#### Percentage test positivity over previous 7 days

Total number of positive PCR tests divided by the total number of positive and negative PCR tests for City of Milwaukee residents during the last 7 days...

Blue (Low Transmission): <5%
Yellow (Moderate Transmission): 5.0% - 7.9%
Orange (Substantial Transmission): 8.0% - 9.9%
Red (High Transmission): 10.0% - 11.9%
Purple (Extreme Transmission): ≥ 12%

Moderate Transmission 5.7%

#### City of Milwaukee Adult Vaccination Rate

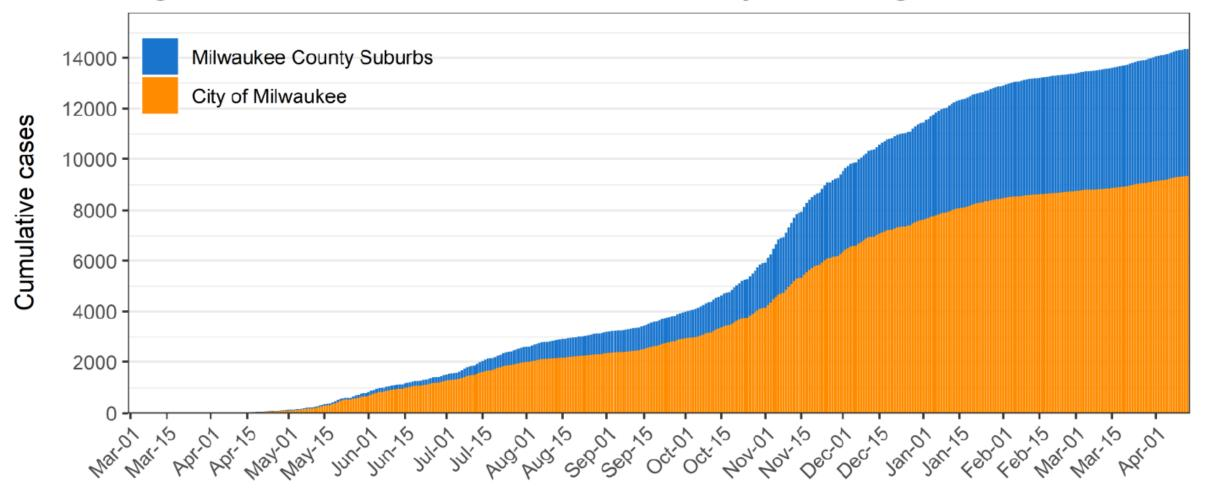
Total number of adult City of Milwaukee residents who have completed their COVID-19 vaccination series divided by the adult population of the City of Milwaukee. Adult is defined as an individual who is 16 years of age or older. Population data is based on U.S. Census, 2019.

Blue (Low Transmission): ≥ 80%
Yellow (Moderate Transmission): N/A
Orange (Substantial Transmission): N/A
Red (High Transmission): N/A
Purple (Extreme Transmission): N/A



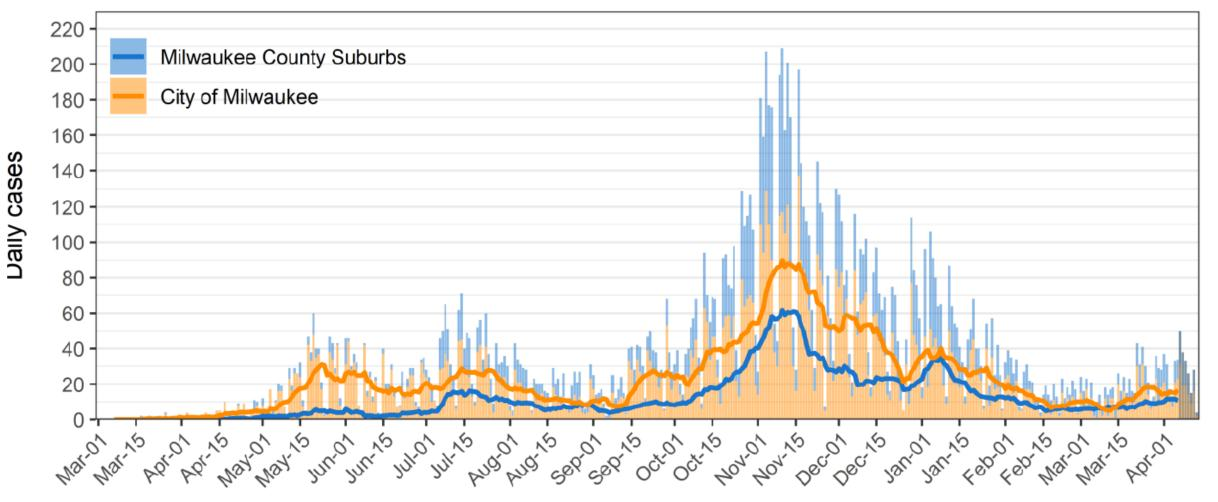
21.7%

Figure 1: Cumulative cases in Milwaukee County children aged 18 and under



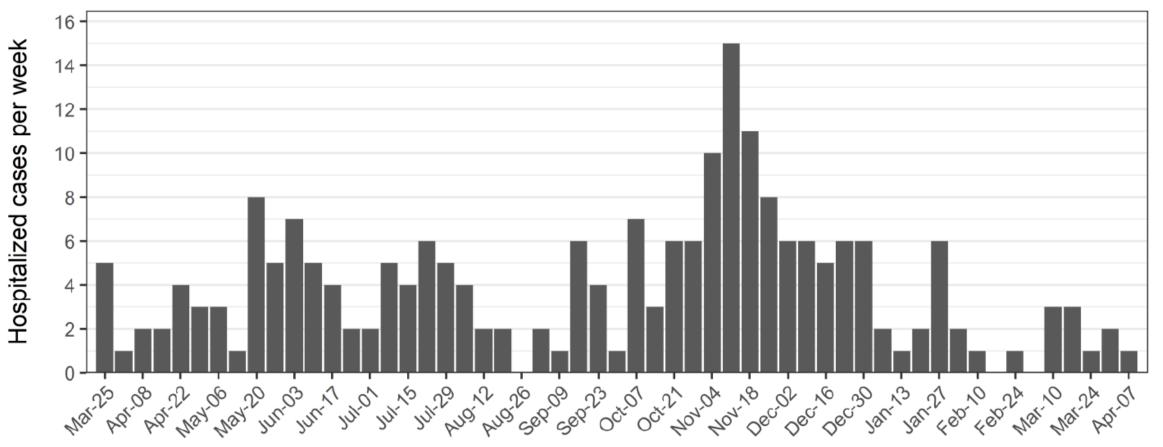
Specimen collection date

Figure 2a: Daily cases in Milwaukee County children aged 18 and under



Specimen collection date

Figure 4: Weekly hospitalized cases in Milwaukee County children aged 18 and under



Specimen collection date
One-week window start date

### **OTHER UPDATES**

- Gating Criteria/Orders
- CDC Guidance surface cleaning
- Emily Tau PIO/Communications
- Office of Violence Prevention
  - Reggie Moore transition





# **THANK YOU**



