

## Legislative Reference Bureau

www.milwaukee.gov/lrb

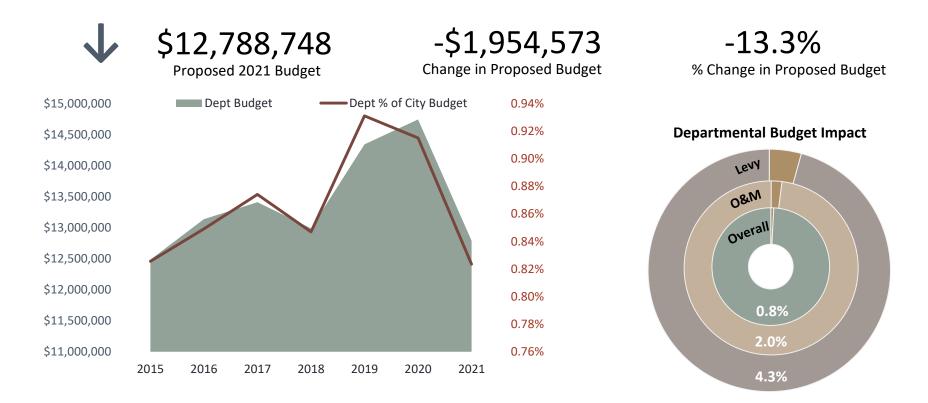


# HEALTH DEPARTMENT

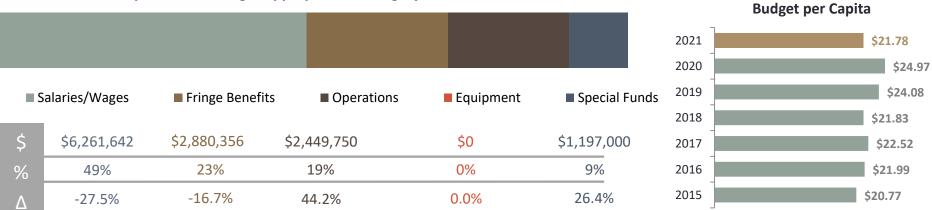


# **2021** Proposed Plan and Executive Budget Review

Prepared by: Aaron Cadle, Legislative Fiscal Analyst Budget Hearing: 9:00 a.m. on Wednesday, October 8, 2020 Health Department 2021 Executive Budget Review



## **Departmental Budget Appropriation Category**



Health Department 2021 Executive Budget Review

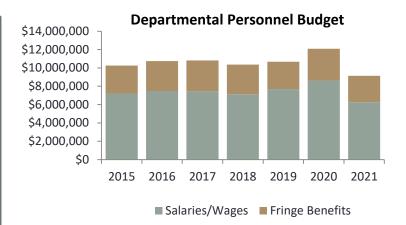


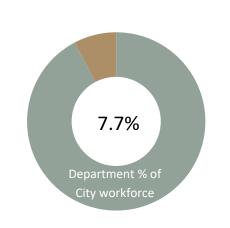
Net increase in 2021 projected salary cost before adjustments over 2020 Adopted Budget.

\$2,000,000

CDBG grant to offset the projected cost of 325 auxiliary COVID-19 positions proposed for 2021..







# Staffing - 325 Auxiliary COVID-19 Positions Projected for 2021

- 15 Disease Intervention Specialist Supervisors
- 200 Disease Intervention Specialist Coordinators
- 75 RN Supervisors and Case Investigators
- 3 Data and Evaluation Coordinators
- 10 Administrative Assistants

# **Staffing - 216 COVID-19 Temporary Staffing Agency Positions.**

- 149 contact tracers and case investigators
- 27 hotline staff
- 21 nursing staff
- 19 other emergency operations manager, site coordinators, epidemiologist, mask distributors, etc.

13 case investigators and one human resource analyst transitioned to temporary auxiliary positions.



Department Positions 2015-2021

612

\$250,000

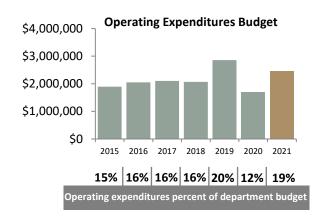
Funding for new Mental Health Awareness and Outreach Initiative to increase awareness of community mental health resources.

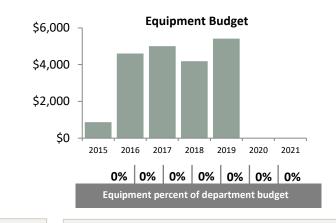
\$200,000

Increased CDBG funding to create a new 414 LIFE violence interrupter training site on Milwaukee's Southside.

\$2,000,000

Department of Administration capital improvements allocation for implementation of the Health Department's Electronic Health Records system.

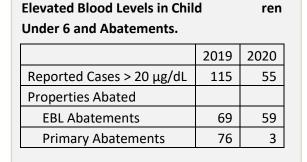




#### Infant Mortality / 1,000 Live Births - Rolling Average. Citywide White Black Hispanic 2011-2013 10.3 5.3 15.6 5.5 2012-2014 9.8 5.1 15.3 4.1 2013-2015 9.9 4.6 14.9 4.7 9.1 5.0 13.7 4.3 2014-2016 2015-2017 10.4 5.1 15.4 5.7

4.2

15.3



## Water Filter Spending & Distribution.

2017-2019

10.6

	2017	2018	2019	2020
Spending	\$149,810	\$75,000	\$223,642	Unknown
Distributor				
MHD - Lead Programs	474	508	1,676	39
MHD - Other	707	280	564	66
WIC - Locations	460	170	277	21
16th St. Community Health	0	0	0	0
Social Dev. Commission	44	189	39	1
Lead Clinics	0	37	54	9
Dept. of City Development	10	6	0	0
Total	1,695	1,190	2,610	136

7.6

\$7,188,616

CDC Epidemiology and Laboratory Capacity grant to upgrade MHD's lab capacity to detect, respond, surveil and prevent of COVID-19.

\$2,418,514

Increase in grant funding for lead remediation. \$8,250,489 proposed for 2021 vs. \$5,831,975 projected in the 2020 Adopted Budget.

\$250,000

Increase in Office of Violence Prevention grant funding for 2021.

55

Approved school re-opening plans of the 62 submitted.

#### **Positive Cases of Sexually Transmitted Infections.**

	Gonorrhea	Syphilis	HIV
2015	2,002	269	16
2016	1,642	321	25
2017	2,061	412	48
2018	1,510	364	28
2019	1,930	519	34

#### Licensed Bar & Restaurant Re-openings.

301 of 850 re-opening plans approved for licensed bars and restaurants offering in-person service. No plan submittal required for curbside or delivery service.

### **Electronic Health Record System.**

Patagonia Health's EHR chosen and in undergoing bid exception process. Projected timeline:

- Contracting-Purchasing 10/2020
- Development/migration 4/2021
- Testing, Training, Protocols 6/2021
- Implementation 7/20/2021

#### **COVID** Issue Briefs.

#### Published

- COVID & Hispanic/Latinx Youth
- Suicides

#### Forthcoming

- COVID'S impact on undocumented communities
- COVID disparities

#### New Grants for 2021.

Bioterrorism Public Health Preparedness - COVID-19 (2020- 2021)	\$319,908
State of Wisconsin CARES Act – Epidemiology Lab Capacity COVID-19	\$115,500
National Association of County and City Health Officials - IOPSLL	\$734,889
Total	\$1.170.297

# Federal COVID Grant Expenditures through September 15, 2020.

Administrative Charges	\$2,038,022	
Base Pay-Salary & Wage	\$1,037,544	
Other	\$1,973,158	
Total	\$5,048,723	

Grants by Purpose & Service Area - Health Department Internal Record					
Purpose & Service Area	'16 Actual	'18 Actual	'19 Adopted	'20 Proposed	'21 Proposed
Disease Control & Environmental Health					
COVID-19	\$0	\$0	\$0	\$0	\$850,389
Lead	\$1,798,022	\$2,594,799	\$3,375,932	\$5,831,975	\$8,250,489
Sexually Transmitted Infections	\$637,000	\$571,323	\$532,573	\$594,497	\$669,431
Immunization	\$286,147	\$286,947	\$285,947	\$293,613	\$275,613
Bio-Terrorism	\$539,108	\$503,425	\$498,854	\$496,631	\$807,844
Other	\$88,569	\$387,465	\$367,800	\$332,968	\$297,980
Total Disease Control & Environmental Health	\$3,348,846	\$4,343,959	\$5,061,106	\$7,549,684	\$11,151,746
Family & Community Health Services					
Home Visiting - Family, Mother & Child	\$2,143,453	\$2,048,914	\$1,997,320	\$2,472,837	\$2,418,991
WIC	\$1,635,546	\$1,567,989	\$1,489,590	\$1,351,988	\$1,351,988
Congenital Disease	\$142,026	\$142,026	\$142,026	\$142,026	\$142,026
Breast Cancer	\$840,123	\$831,003	\$746,000	\$712,500	\$804,737
Health Insurance Outreach	\$368,526	\$435,000	\$400,000	\$395,146	\$411,811
Other	\$59,333	\$81,314	\$61,189	\$67,000	\$67,000
Total Family & Community Health Services	\$5,189,007	\$5,106,246	\$4,836,125	\$5,141,497	\$5,196,553
Other Service Areas					
Office of Violence Prevention	\$310,705	\$1,314,637	\$1,150,000	\$1,550,000	\$1,800,000
Laboratory	\$1,000	\$573,421	\$324,846	\$334,892	\$327,392
FDA Food Inspection	\$70,000	\$70,000	\$70,000	\$70,000	\$0
Preventive Health	\$54,461	\$57,910	\$57,900	\$57,848	\$57,848
Other	\$234,464	\$76,754	\$1,500	\$0	\$0
<del></del>	<b>#</b> 0.000.400	<b>* * * * * * * * * *</b>	<b>** ** ** ** ** ** ** **</b>	<b>*</b>	<b>* * * * * * * * * *</b>
Total	\$9,208,483	\$11,542,927	\$11,501,477	\$14,703,921	\$18,533,539