# Ameira Orchids Assisted Living

PLANNED DEVELOPMENT DISTRICT

# Project Description

The proposed project is for the design and construction of two single-story 50-bed Community Based Residential Facilities (CBRFs).

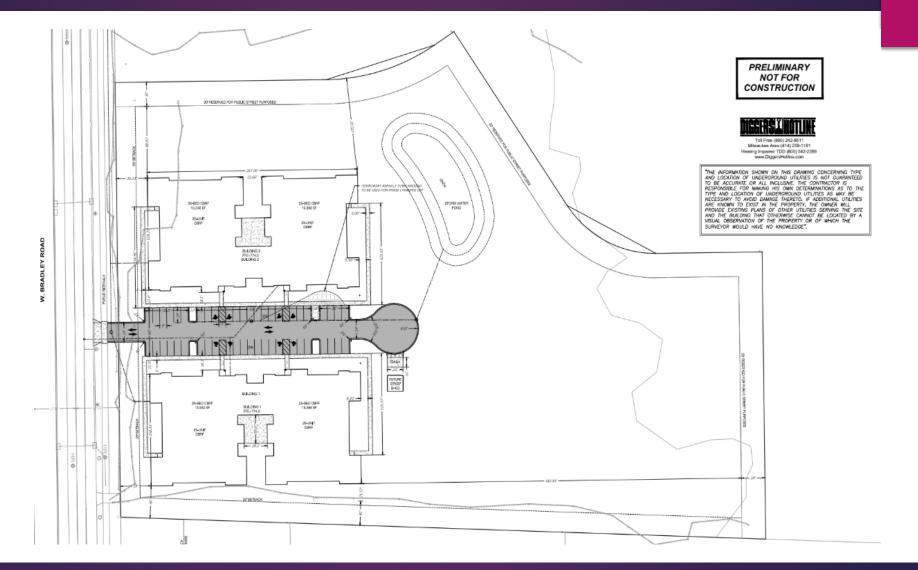
The buildings will be licensed by the DHS for advanced age, Alzheimer's/dementia, and terminally ill. The amenities provided offer support and care to the residents residing in the CBRF buildings.

This will be a beautiful and great addition to the neighborhood, giving residents of the community options to choose from when it comes to long-term care in a home-like setting.

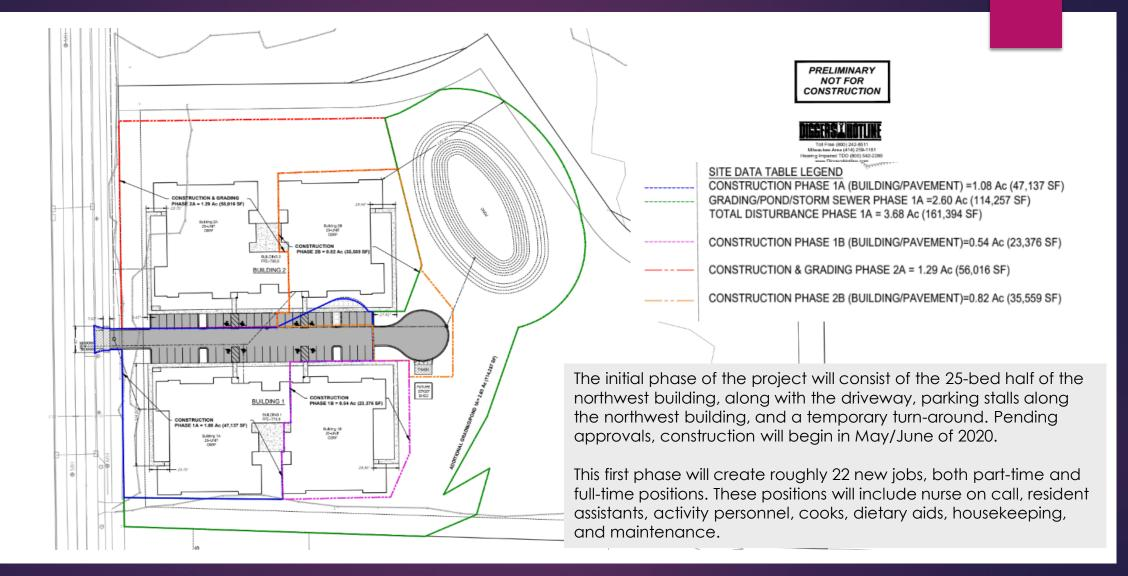
Full build-out is roughly an \$8 million private investment, which will add to the tax basis, result in approximately 80 to 90 new jobs in total, and serve 100 elderly residents in need of care within the area.



# Site Plan

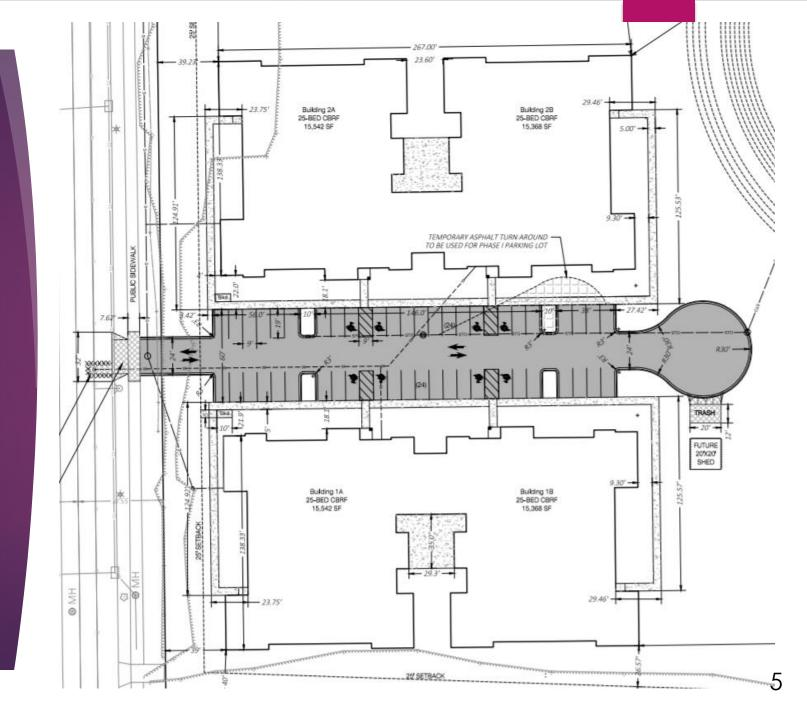


### Site Plan: Blue - Phase 1 Construction; Green - Phase 1 Grading

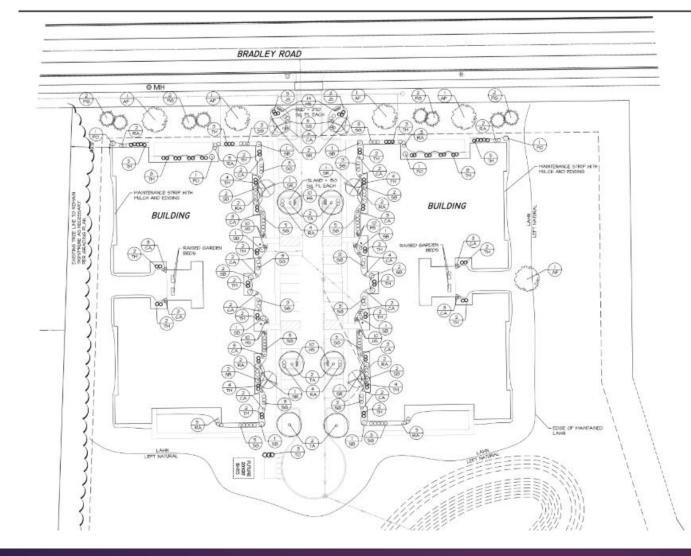


# Site Plan

- Two 50-bed, single story assisted living buildings
- Central driveway and surface parking
- Turn-around Access



## Landscaping Plan



| VITTIMUS | TYNECI, | BOTANCAL MAR                            | COMMON NAME             | WILRE SZE                        | PLANTING | 107    | TYPE            |
|----------|---------|---|-------------------------|----------------------------------|----------|--------|-----------------|
| 5        | AF      | Acer x Internalit 'Autumn Blaze'        | Autumn Blaze Maple      | 45'-60'                          | 8/8      | 2 1/2* | Shade Tree      |
| æ        | TA      | Tillis americana Redmand'               | Risdmond Linden         | 98'-40'                          | 8/8      | 2.92*  | Shade Thee      |
| ю.       | 9R      | Syringa retiloxiata "vory Silk"         | Ivory Silk Tree Lillac  | 8-20                             | B/B      | 2*     | Ornamental Tree |
| ð        | P6      | Piceo glasco vor, densato               | Black Hills Sprice      | 25-30                            | B/B      | 5'     | Evergreen Tree  |
| 3        | τø      | Thuja occidentatie Holesdrup'           | Holmetrup Arbonvitae    | 121451                           | 8/8      | 5'     | Evergneen Tree  |
| 4        | Ŧ0      | Physocarpus opulificities Little Devil' | Little Devil Ninebork,  | 446                              | POT      | 36*    | Deciduous Shrub |
| 36       | RA      | Rhus anomatica 'Gro-law'                | Brail Lon Sveido        | 1-Z                              | POT      | 2 691  | Deciduous Simb  |
| 6ē       | 56      | Spinoso x (doldRane)                    | doldFlame Spires        | 9" × 9"                          | POT      | 2 601  | Deciduous Simb  |
| 20       | 98      | flyringa x 'Bloomerang'                 | Bloomenang Purple Lilac | $5' \times 5'$                   | POT      | 24*    | Decideosi timb  |
| ė        | æ       | Junipervis sabina threadmaar'           | Broadmoor Juniper       | 7 × 4                            | PDT      | 5 Øgl  | Evergreen Shub  |
| 76       | TH      | Tanas x media Runyan'                   | Rungan Yew              | $\mathcal{F} \times \mathcal{D}$ | PDT      | 10*    | Evergreen Shrub |
| 46       | CA      | Colonagroitis autificra Karl Poersber'  | Karl Foereter bross     | 42"-48"                          | POT      | 1 Cal  | Omamental Oriae |
| 24       | +6      | Hemerocolls x "Skello D'oro"            | Stella D'ora Davily     | 10*-24*                          | POT      | 1 Gel  | Perential       |

#### GENERAL NOTES:

IJ ALL FINISHED GRADES TO BE I' BELOW TOP OF CURBS OR PAVEMENT.

2) BACKFILL AND GRADE ALL FLANTING AREAS WITH MIN, 12" BLENDED TOPSOIL.

3.J ALL LAWN AREAS TO BE SEED UNLESS OTHERWISE NOTED.

4.) ALL PLANT MATERIAL SHALL CONFORM TO AMERICAN STANDARD FOR NURSERY STOCK.

 ALL TREES NOT IN A PLANTING BED SHALL BE MULCHED WITH A MINIMUM I' RADIUS FOR EACH I INCH CALIPER. USE SHREDDED HARDWOOD MULCH AT 2" DEPTH.

6J PROVIDE MIN, 2 YEAR WARRANTY ON ALL PLANT MATERIAL.

1) ALL PLANTING BEDS TO BE EDGED WITH COMMERCIAL GRADE PLASTIC EDGING.

8.) ALL PLANTING BEDS TO BE MULCHED AT 2" DEPTH WITH STONE MULCH

#### LANDSCAPE PLANTINGS PER PARKING LOT REQUIREMENTS

48 STALLS REQUIRES (12) TREES AND 1,200 Sq. Ft. of PLANTING BED. 1,200 Sq. Ft. of PLANTING BED REQUIRES (48) SHRUBS AND (96) PERENNIALS.

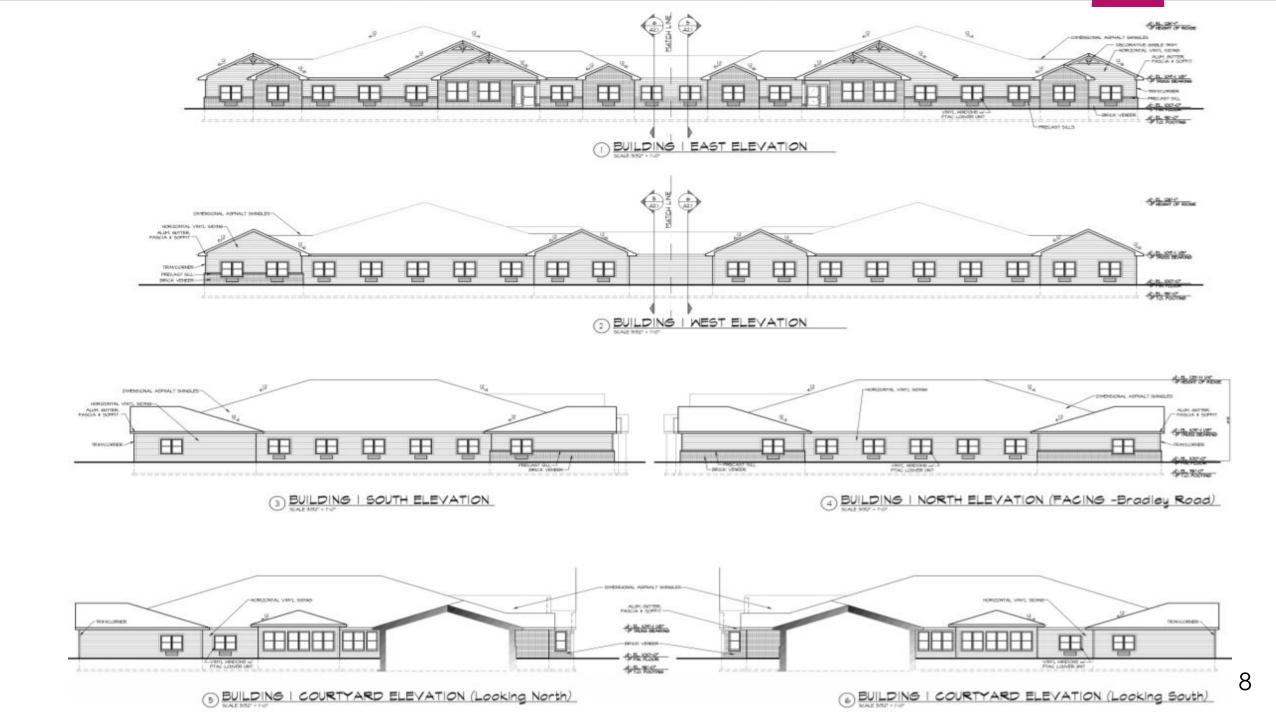
## Screening: West Side of Site

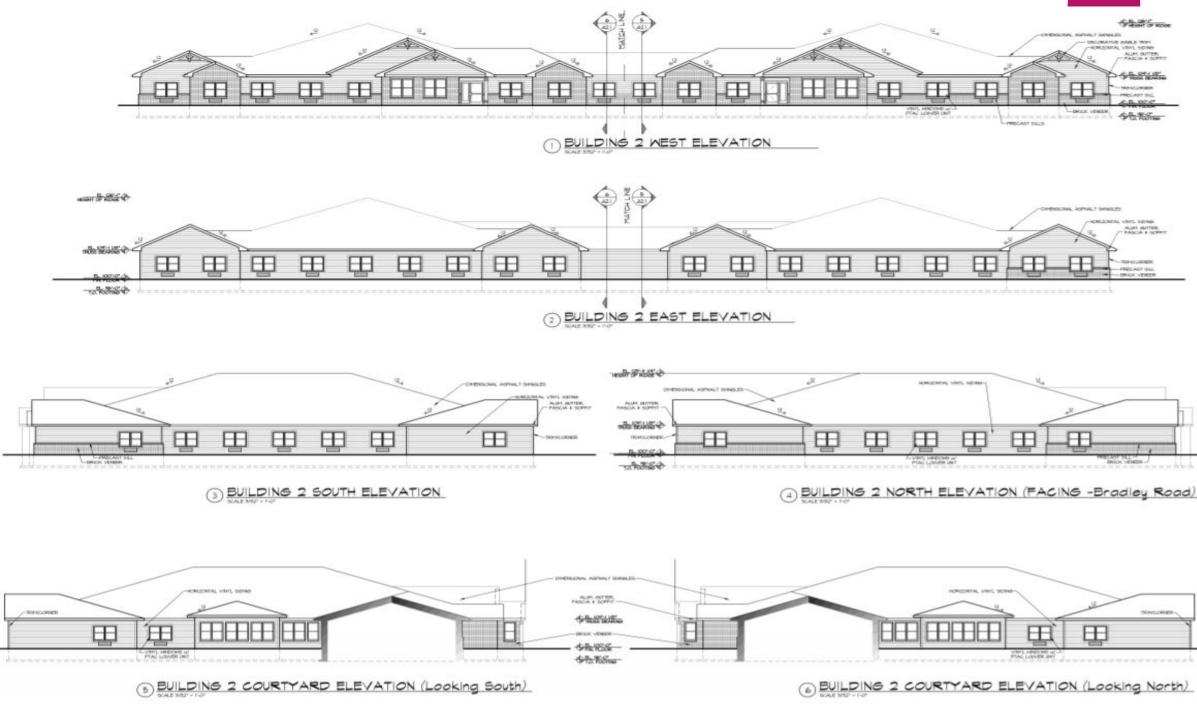


W Bradley Rd looking South at tree line



7





# Ameira Orchids Assisted Living

### PLANNED DEVELOPMENT DISTRICT