ADMIRAL'S WHARF, LLC

234 S WATER ST MILWAUKEE, WI



OWNER

ADMIRAL'S WHARF, LLC W230S4513 MILKY WAY ROAD WAUKESHA, WI 53189

DEVELOPER

BEDFORD

BEDFORD DEVELOPMENT W230S4513 MILKY WAY ROAD WAUKESHA. WI 53189



VJS DEVELOPMENT GROUP, LLC W233N2847 ROUNDY CIRCLE WEST PEWAUKEE, WI 53072

PROJECT ARCHITECT

VJS CONSTRUCTION SERVICES W233 N2847 ROUNDY CIRCLE WEST PEWAUKEE, WI 53072 P: 262.542.9000 VJSCS.COM

STRUCTURAL ENGINEER

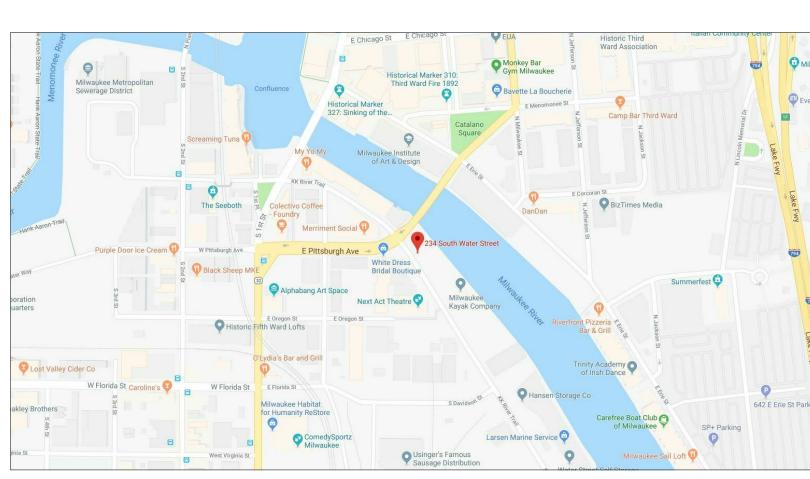
TO BE DETERMINED

GENERAL CONTRACTOR

VJS CONSTRUCTION SERVICES W233 N2847 ROUNDY CIRCLE WEST PEWAUKEE, WI 53072 P: 262.542.9000 VJSCS.COM

TO BE DETERMINED





PROJECT LOCATION N.T.S.



GENERAL NOTES

LATEST EDITION OF THE STANDARD BUILDING CODE AS AMENDED BY THE APPLICABLE STATE, AND ALL OTHER CODES AND BUILDING REQUIREMENTS WHICH APPLY, AS WELL AS, MEET ALL APPLICABLE STANDARDS. IN INSTANCES WHERE SEVERAL DIFFERENT STANDARDS ARE APPLICABLE, THE STRICTEST STANDARD SHALL APPLY UNLESS PROHIBITED BY APPLICABLE

2. GENERAL CONTRACTOR TO SUPPLY ALL SUBCONTRACTORS WITH A FULL SET OF CONSTRUCTION DOCUMENTS. ALL ADDITIONAL DRAWINGS AND SPECIFICATIONS REQUIRED FOR PERMITS TO BE SUPPLIED BY CONTRACTOR AND SUBCONTRACTORS.

SHOWN ON THE DRAWINGS AND NOTIFY THE ARCHITECT OF ANY DISCREPANCIES PRIOR TO

3. GENERAL CONTRACTOR SHALL VERIFY ALL EXISTING DIMENSIONS AND CONDITIONS

STARTING WORK. THE GENERAL CONTRACTOR IS TO VERIFY EXISTENCE OF ASBESTOS-CONTAINING MATERIAL (ACM) AND IS RESPONSIBLE FOR REMOVAL OF SUBSTANCE. GENERAL CONTRACTOR REPRESENTS THAT CONTRACTOR AND ITS EMPLOYEES ARE QUALIFIED **20.** ALL DIMENSIONS ARE TO THE FACE OF FINISHED MATERIAL OR CENTER LINE OF THE OBJECT AS IN ASBESTOS REMOVAL WITH FULL KNOWLEDGE OF, AND COMPLIANCE WITH, ALL APPLICABLE SPECIFICALLY NOTED. REMOVAL. CONTRACTOR MUST FURNISH ALL PERMITS, LABOR, MATERIAL, SERVICES, INSURANCE, TOOLS, EQUIPMENT, AND NOTIFICATIONS IN ACCORDANCE WITH EPA, OSHA, STATE, AND ALL OTHER APPLICABLE AGENCIES TO COMPLETE REMOVAL OF ACM. 4. BIDDING CONTRACTORS AND SUBCONTRACTORS SHALL CAREFULLY EXAMINE THE SITE AND THE APPLICABLE CONSTRUCTION DOCUMENTS. DISCREPANCIES IN THE EXISTING FIELD

CONDITIONS SHALL BE CALLED TO THE ATTENTION OF THE ARCHITECT PRIOR TO THE SUBMISSION OF THE BID. FAILURE TO DO SO ON THE PART OF THE CONTRACTOR DOES NOT RELIEVE SAID CONTRACTOR OF THE RESPONSIBILITY TO PROVIDE A CORRECT AND FINISHED PRODUCT.

CONSTRUCTION/DEVELOPMENT RELATED FEES, INCLUDING BUT NOT LIMITED TO BUILDING PERMIT FEES, HEALTH DEPARTMENT FEES, SEWER AND WATER TAP FEES, ENVIRONMENTAL IMPACT FEES, ETC. THE SELECTED QUALIFIED BIDDER WILL BE REQUIRED TO PROVIDE A COMPLETE LINE-ITEM LIST OF ALL FEES INCLUDED IN HIS BID AND SUBSTANTIATE HOW HE ARRIVED AT THOSE AMOUNTS.

5. THE GENERAL CONTRACTOR SHALL OBTAIN AND PAY FOR ALL

6. GENERAL CONTRACTOR SHALL PAY FOR ALL UTILITIES, (INCLUDING TELEPHONE, FAX, AND MODEM LINES) USED DURING THE CONSTRUCTION PERIOD UNTIL SUCH TIME THAT THE TENANT/FRANCHISEE TAKES OCCUPANCY.

7. GENERAL CONTRACTOR SHALL PROVIDE AND PAY FOR A DUMPSTER AND TEMPORARY TOILET FACILITIES (IF TOILET FACILITIES ARE NOT ALREADY ON SITE) FOR HIS AND HER

8. GENERAL CONTRACTOR SHALL KEEP THE AREA OF WORK FREE OF GARBAGE AND DEBRIS ON A DAILY BASIS. 9. GENERAL CONTRACTOR'S EMPLOYEES AND SUBCONTRACTORS SHALL PICK UP AND

DISPOSE OF DEBRIS ON A DAILY BASIS, INCLUDING ALL ACCESS AREAS.

11. UPON THE COMPLETION OF WORK, GENERAL CONTRACTOR SHALL THOROUGHLY CLEAN THE PREMISES AND WASH THE INSIDE & OUTSIDE OF ALL WINDOWS SO THAT THE SPACE IS READY FOR OCCUPANCY BY TENANT/FRANCHISEE. THIS INCLUDES VACUUMING, SWEEPING, DUSTING, AND PICKING UP ALL THE TRASH AND DEBRIS LEFT FROM CONSTRUCTION. 12. GENERAL CONTRACTOR SHALL WARRANTY ALL PARTS, LABOR, EQUIPMENT AND MATERIAL 32. PLUMBING, ELECTRICAL, AND HVAC SUBCONTRACTORS SHALL BE CITY AND STATE LICENSED. THE PROVIDED UNDER THIS CONTRACT FOR A MINIMUM PERIOD OF ONE (1) YEAR, OR AS REQUIRED BY LAW, WHICHEVER IS GREATER.

13. NO SUBSTITUTIONS ARE ALLOWED FOR PRODUCTS WITH A SPECIFIC MANUFACTURER AND MODEL NUMBER UNLESS APPROVED BY OWNER AND ARCHITECT. 14. SUBMIT ANY SHOP DRAWINGS FOR REVIEW BY GENERAL CONTRACTOR FIRST THEN ARCHITECT SECOND.

15. GENERAL CONTRACTOR SHALL VERIFY ALL EXISTING UTILITIES SUCH AS: SANITARY AND STORM SEWER, WATER, NATURAL GAS AND ELECTRICAL LINES. CONTRACTOR SHALL VERIFY EXISTING ELECTRICAL SERVICE AND SHALL PROVIDE ADDITIONAL SERVICE AS REQUIRED.

1. ALL CONSTRUCTION WORK SHALL BE DONE IN STRICT COMPLIANCE W/ THE ADA AND THE

16. MATERIALS SPECIFIED BY THEIR BRAND NAMES ARE TO ESTABLISH STANDARDS OF QUALITY AND PERFORMANCE. REQUESTS FOR SUBSTITUTION SHALL BE SUBMITTED FOR APPROVAL TO OWNER AND ARCHITECT.

> 17. ALL WORK LISTED, SHOWN OR IMPLIED ON THE CONSTRUCTION DOCUMENTS SHALL BE SUPPLIED AND INSTALLED BY THE GENERAL CONTRACTOR EXCEPT WHERE OTHERWISE NOTED. THE GENERAL CONTRACTOR SHALL CLOSELY COORDINATE HIS WORK WITH THAT OF OTHER CONTRACTORS OR VENDORS TO ASSURE THAT ALL SCHEDULES ARE MET AND THAT ALL WORK IS DONE IN CONFORMANCE TO MANUFACTURER REQUIREMENTS.

18. DETAILS ARE INTENDED TO SHOW THE INTENT OF THE DESIGN. MINOR MODIFICATIONS MAY BE REQUIRED TO SUIT THE FIELD DIMENSIONS OR CONDITIONS AND SUCH MODIFICATIONS SHALL BE INCLUDED AS A PART OF THE WORK OF THE CONTRACTOR.

19. ALL WOOD TRIM OR OTHER PRE FINISHED ITEMS SHALL BE TRIMMED TO FIT AND RAW EXPOSED SURFACES SHALL BE STAINED AND FINISHED TO MATCH.

FEDERAL, STATE, AND LOCAL RULES, REGULATIONS, AND GUIDELINES GOVERNING ASBESTOS 21. ALL WOOD BLOCKING AND BACKING MATERIALS SHALL BE FIRE RETARDANT TREATED WHEN

REQUIRED BY CODE. 22. ALL FINISH MATERIALS SHALL BE CLASS A FLAME SPREAD RATED IN PUBLIC AREAS.

23. GENERAL CONTRACTOR ACCEPTS DELIVERIES OF ALL ITEMS NOTED ON PLANS, WHETHER OR NOT IN CONTRACT, AND IS RESPONSIBLE FOR THE LOSS/DAMAGE OF THESE ITEMS. ADDITIONALLY, GENERAL CONTRACTOR IS TO RECEIVE, UNPACK, INSPECT AND VERIFY QUANTITY, AND CONDITION OF FOIC ITEMS. CONTRACTOR IS TO NOTIFY OWNER OF ANY DISCREPANCIES IN QUANTITY, AND MATERIAL DAMAGE. FAILURE TO DO SO PLACES RESPONSIBILITY FOR ALL ITEMS ON THE GENERAL CONTRACTOR.

24. UPON COMPLETION OF WORK, GENERAL CONTRACTOR SHALL BE RESPONSIBLE FOR THE RETURN OF ALL MASTER KEY ORIGINALS OR SHALL PAY EXPENSES REQUIRED TO RE-KEY BUILDING. 25. ALL FINISH MATERIALS TO BE PER FINISH SCHEDULE.

26. GIVE ALL SURPLUS PAINT MATERIALS TO TENANT/FRANCHISEE. DO NOT POUR PAINT DOWN DRAIN, CATCH BASINS, OR IN LANDSCAPING. 27. ALL GYPSUM WALL BOARD TO BE MIN. OF 1/2" THICK AND SHALL BE SCREWED TO MIN. 2 1/2"

METAL STUDS OR 1 1/2" METAL FURRING @ 24" O.C.. ALL GWB SURFACES TO BE PAINTED SHALL BE TAPED AND SANDED TO A LEVEL 5 FINISH PER ASTM C-840 AND FREE OF ANY DEFECTS PRIOR TO PAINT APPLICATION. ALL GWB SURFACES THAT SHALL BE CONCEALED BEHIND PANELS OR ABOVE THE CEILING SHALL BE LEVEL 2 PER ASTM C-840.

28. APPLICATION OF MATERIALS BY A SUBCONTRACTOR TO EXISTING SURFACES OR PROVIDED UNDER THIS CONTRACT, SHALL IMPLY ACCEPTANCE AND SUITABILITY OF EXISTING CONDITIONS. SUCH SUBCONTRACTOR SHALL BE HELD RESPONSIBLE FOR DAMAGE AND IRREGULARITIES TO HIS WORK PRODUCT AS A RESULT OF PREVIOUS CONDITIONS

29. INSTALL INSULATION IN WALLS U.N.O. ALL THERMAL INSULATION SHALL COMPLY WITH STANDARD BUILDING CODE. AS A MINIMUM, VAPOR BARRIERS SHALL HAVE A FLAME-SPREAD RATING NOT TO EXCEED 25 AND A SMOKE DEVELOPMENT NOT TO EXCEED 450 OR BETTER AS REQUIRE BY CODE, 10. OWNER SHALL NOT BE RESPONSIBLE FOR TOOLS OR MATERIALS STOLEN OR DAMAGED ON OCCUPANCY AND CONSTRUCTION TYPE. ONE PERM VAPOR BARRIERS SHALL BE INSTALLED ON THE WARM SIDE IN ALL WALLS AND CEILINGS AS REQUIRED.

> **30.** PROVIDE DRAFT/FIRE STOPS AS REQUIRED BY GOVERNING CODES AND OFFICIALS. 31. GENERAL CONTRACTOR TO PROVIDE MECHANICAL AND ELECTRICAL AS-BUILTS, ALL WARRANTIES, AND OPERATING MANUALS, TO LANDLORD, TENANT/FRANCHISEE WITHIN TWO (2) WEEKS OF COMPLETION OF WORK.

ABOVE SUBCONTRACTORS SHALL OBTAIN THEIR OWN PERMITS. 33. PROVIDE SMOKE DETECTORS, FIRE SPRINKLER SYSTEMS, AND FIRE EXTINGUISHERS PER LOCAL FIRE MARSHAL'S AND CODE REQUIREMENTS.

34. PROVIDE AND INSTALL ALL REQUIRED CEILING MOUNTED EXIT SIGNS ABOVE ALL REQUIRED EXITS. **35.** ALL FURNITURE, FIXTURES, EQUIPMENT ARE TO BE PROVIDED BY THE TENANT/FRANCHISEE UNLESS

36. PROVIDE ALL "HANDICAP" RELATED SIGNAGE AS REQUIRED PER APPLICABLE CODES AND LAWS. **37.** GENERAL CONTRACTOR RESPONSIBLE FOR LOCATION OF ALL CONTROL JOINTS AS REQUIRED TO PREVENT CRACKING AND FAILURE.

SHEET INDEX				
T1.01	TITLE SHEET			
T1.02	UNIT FLOOR AREA PLAN			
T1.03	PENTHOUSE AREA PLAN			
S100	PLAT OF SURVEY			
C1.01	SITE DEMOLITION PLAN			
C1.02	SITE PLAN			
C1.03	SITE GEOMETRIC PLAN			
C1.04	SITE GRADING PLAN			
C1.06	SITE EROSION CONTROL PLAN			
C2.01	SITE DETAILS			
C2.02	SITE DETAILS			
C2.03	SITE DETAILS			
C2.04	SITE DETAILS			
L1.01	SITE LANDSCAPE PLAN			
L2.01	SITE LANDSCAPE DETAILS			
A1.01	FIRST FLOOR PLAN			
A1.02	SECOND FLOOR PLAN			
A1.03	THIRD FLOOR PLAN			
A1.04	FOURTH-TENTH FLOOR PLANS			
A1.05	ELEVENTH FLOOR PLAN			
A4.01	EXTERIOR ELEVATIONS			
A4.02	EXTERIOR ELEVATIONS			
A4.03	EXTERIOR ELEVATIONS			
A4.04	EXTERIOR ELEVATIONS	·		
A5.01	BUILDING SECTIONS			
A5.02	RIVERWALK SECTION			
A5.03	WALL SECTIONS			
R1.01	PRELIMINARY PERSPECTIVES	·		
R1.02	PRELIMINARY PERSPECTIVES			



PROPOSED SCHEMATIC DRAWINGS FOR:

ADMIRAL'S **WHARF**

234 S WATER ST MILWAUKEE, WI

FILE NUMBER: 190784 DATE REV ISSUE DRAWINGS AND SPECIFICATIONS AS INSTRUMENTS OF SERVICE ARE THE PROPERTY OF VJS CONSTRUCTION SERVICES. THE

ARCHITECT/ENGINEER ASSUMES NO

PLANS FOR ANY PROJECT OTHER THAN

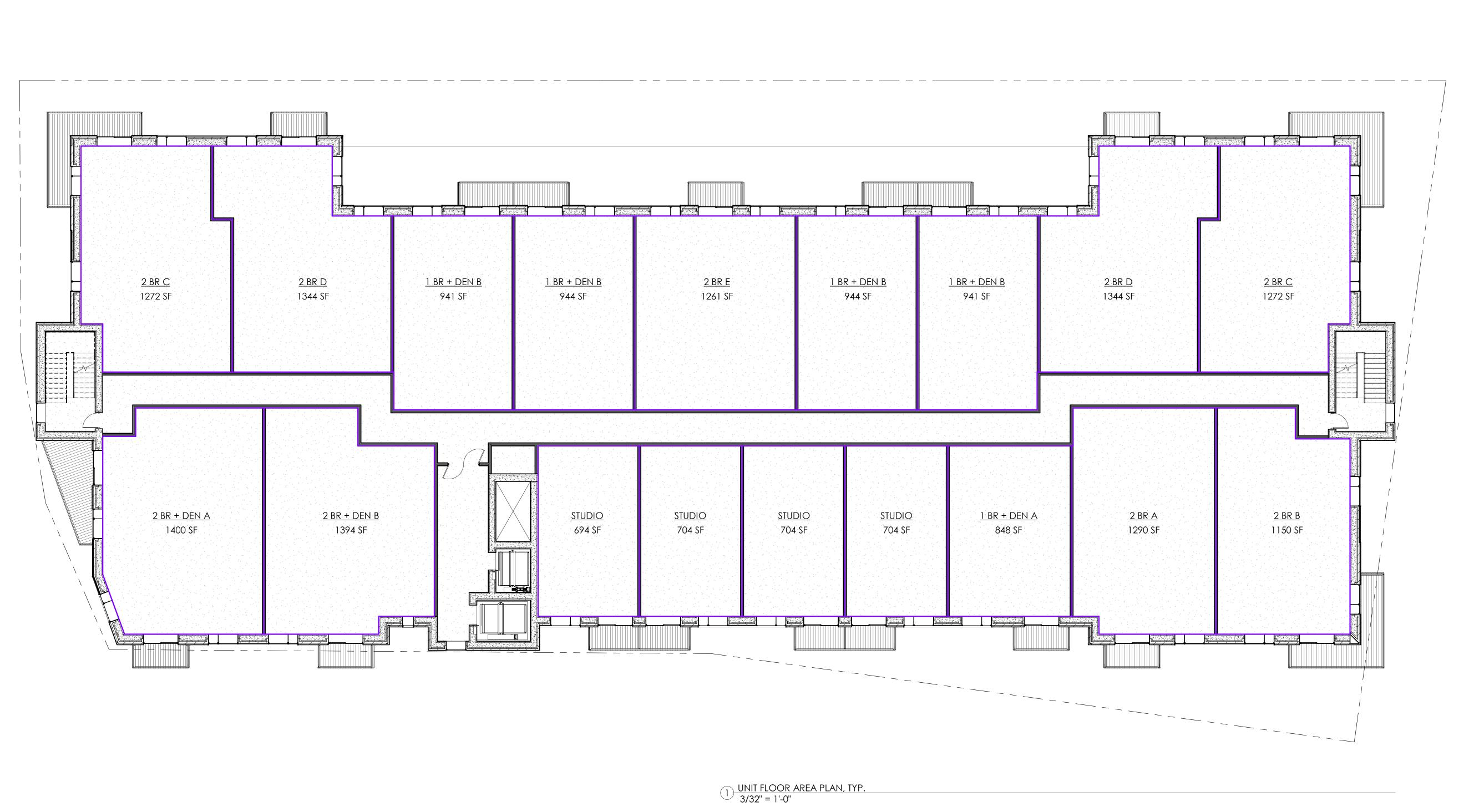
RESPONSIBILITY OR LIABILITY FOR THE USE OF THESE

SPECIFICALLY AUTHORIZED BY THEM AND SIGNED

AND SEALED FOR SUCH SPECIFIC LOCATION IN THE STATE, PROVINCE, OR TERRITORY SHOWN ON THE

1170764 PROJECT NUMBER 11/19/2019 DATE BDG/MAH DRAWN BY KAK CHECKED BY N.T.S. SCALE

TITLE SHEET





ADMIRAL'S WHARF

234 S WATER ST MILWAUKEE, WI

FILE NUMBER: 190784

DATE REV ISSUE

DRAWINGS AND SPECIFICATIONS AS INSTRUMENTS
OF SERVICE ARE THE PROPERTY OF VJS
CONSTRUCTION SERVICES. THE
ARCHITECT/ENGINEER ASSUMES NO
RESPONSIBILITY OR LIABILITY FOR THE USE OF THESE
PLANS FOR ANY PROJECT OTHER THAN
SPECIFICALLY AUTHORIZED BY THEM AND SIGNED
AND SEALED FOR SUCH SPECIFIC LOCATION IN THE
STATE, PROVINCE, OR TERRITORY SHOWN ON THE
SEAL.

1170764 PROJECT NUMBER 11/19/2019 DATE

DRAWN BY CHECKED BY

SCALE

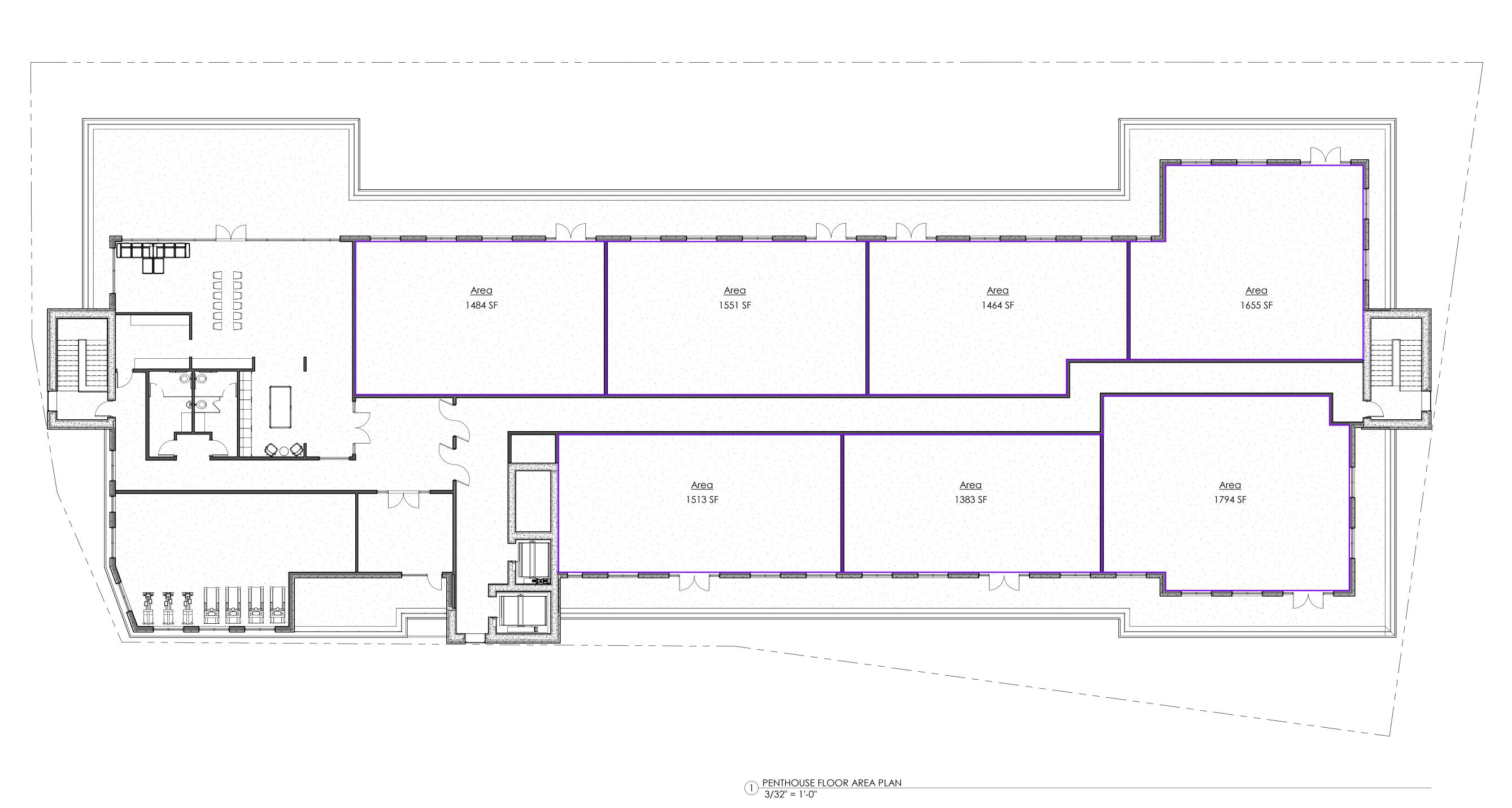
UNIT FLOOR AREA

PLAN T1.02

BDG

KAK

3/32" = 1'-0"





ADMIRAL'S WHARF

234 S WATER ST MILWAUKEE, WI

FILE NUMBER: 190784

DATE REV ISSUE

DRAWINGS AND SPECIFICATIONS AS INSTRUMENTS
OF SERVICE ARE THE PROPERTY OF VJS
CONSTRUCTION SERVICES. THE
ARCHITECT/ENGINEER ASSUMES NO
RESPONSIBILITY OR LIABILITY FOR THE USE OF THESE
PLANS FOR ANY PROJECT OTHER THAN
SPECIFICALLY AUTHORIZED BY THEM AND SIGNED
AND SEALED FOR SUCH SPECIFIC LOCATION IN THE
STATE, PROVINCE, OR TERRITORY SHOWN ON THE
SEAL.

PROJECT NUMBER 1170764

DATE 11/19/2019

DRAWN BY

CHECKED BY

SCALE

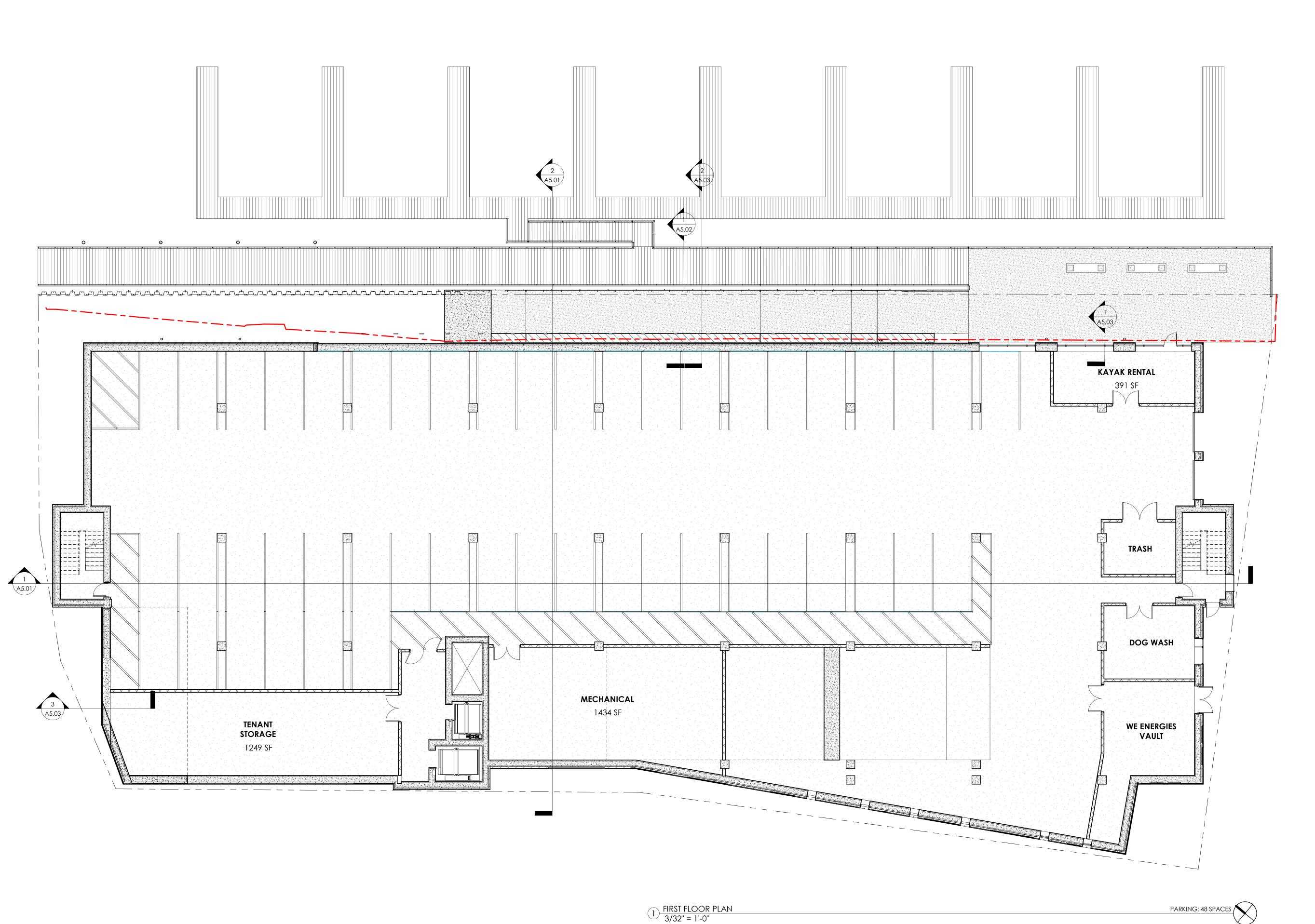
PENTHOUSE AREA PLAN

T1 /\2

BDG

KAK

3/32" = 1'-0"





ADMIRAL'S WHARF

234 S WATER ST MILWAUKEE, WI

FILE NUMBER: 190784

DATE REV ISSUE

DRAWINGS AND SPECIFICATIONS AS INSTRUMENTS
OF SERVICE ARE THE PROPERTY OF VJS
CONSTRUCTION SERVICES. THE
ARCHITECT/ENGINEER ASSUMES NO
RESPONSIBILITY OR LIABILITY FOR THE USE OF THESE
PLANS FOR ANY PROJECT OTHER THAN
SPECIFICALLY AUTHORIZED BY THEM AND SIGNED
AND SEALED FOR SUCH SPECIFIC LOCATION IN THE
STATE, PROVINCE, OR TERRITORY SHOWN ON THE
SEAL.

PROJECT NUMBER 1170764

DATE 11/19/2019

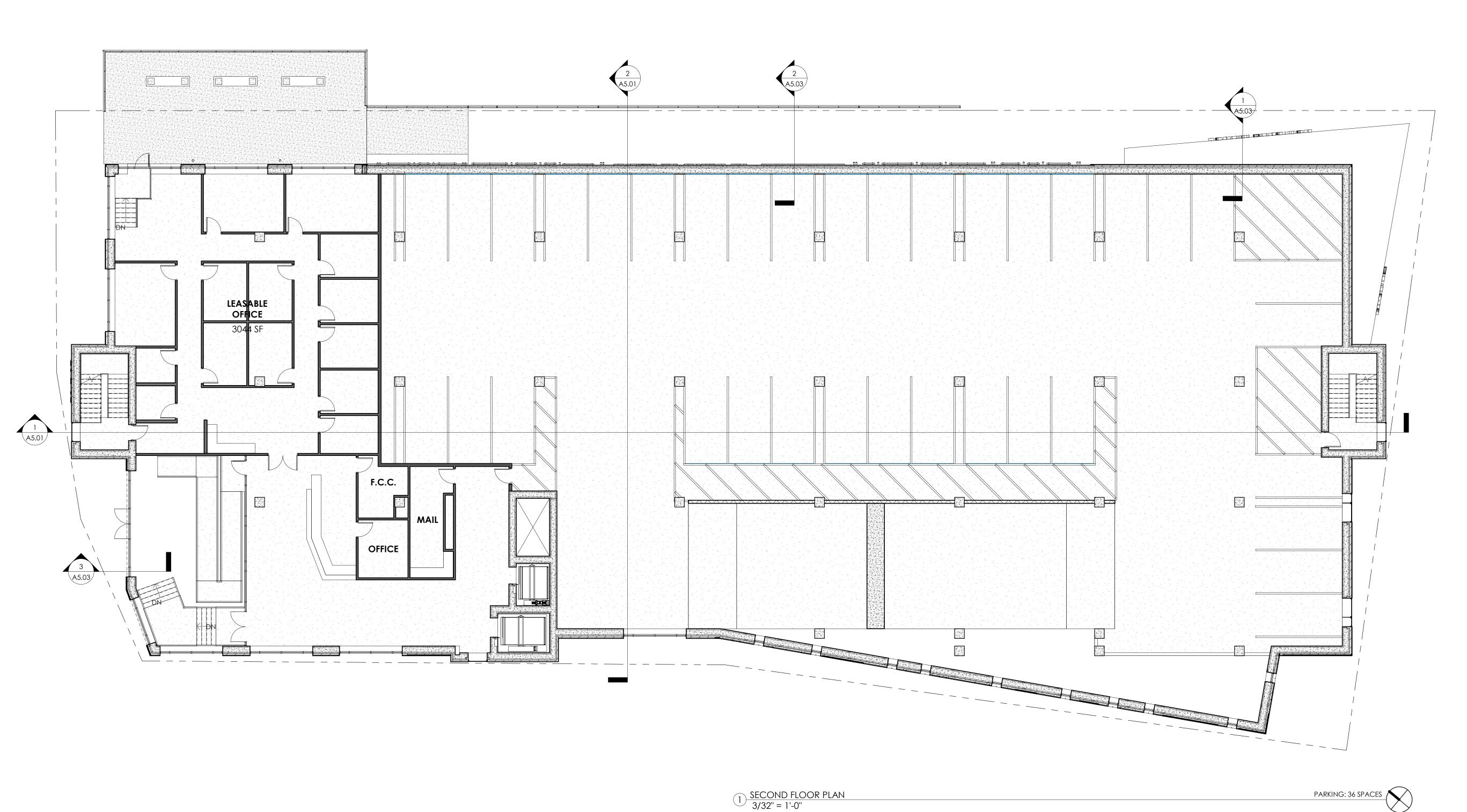
DRAWN BY BDG/MAH

CHECKED BY KAK

SCALE 3/32" = 1'-0"

FIRST FLOOR PLAN

A1.01



ADMIRAL'S WHARF

234 S WATER ST MILWAUKEE, WI

FILE NUMBER: 190784 DATE REV ISSUE

DRAWINGS AND SPECIFICATIONS AS INSTRUMENTS
OF SERVICE ARE THE PROPERTY OF VJS
CONSTRUCTION SERVICES. THE
ARCHITECT/ENGINEER ASSUMES NO
RESPONSIBILITY OR LIABILITY FOR THE USE OF THESE
PLANS FOR ANY PROJECT OTHER THAN
SPECIFICALLY AUTHORIZED BY THEM AND SIGNED
AND SEALED FOR SUCH SPECIFIC LOCATION IN THE
STATE, PROVINCE, OR TERRITORY SHOWN ON THE
SEAL.

PROJECT NUMBER 11/19/2019 DATE

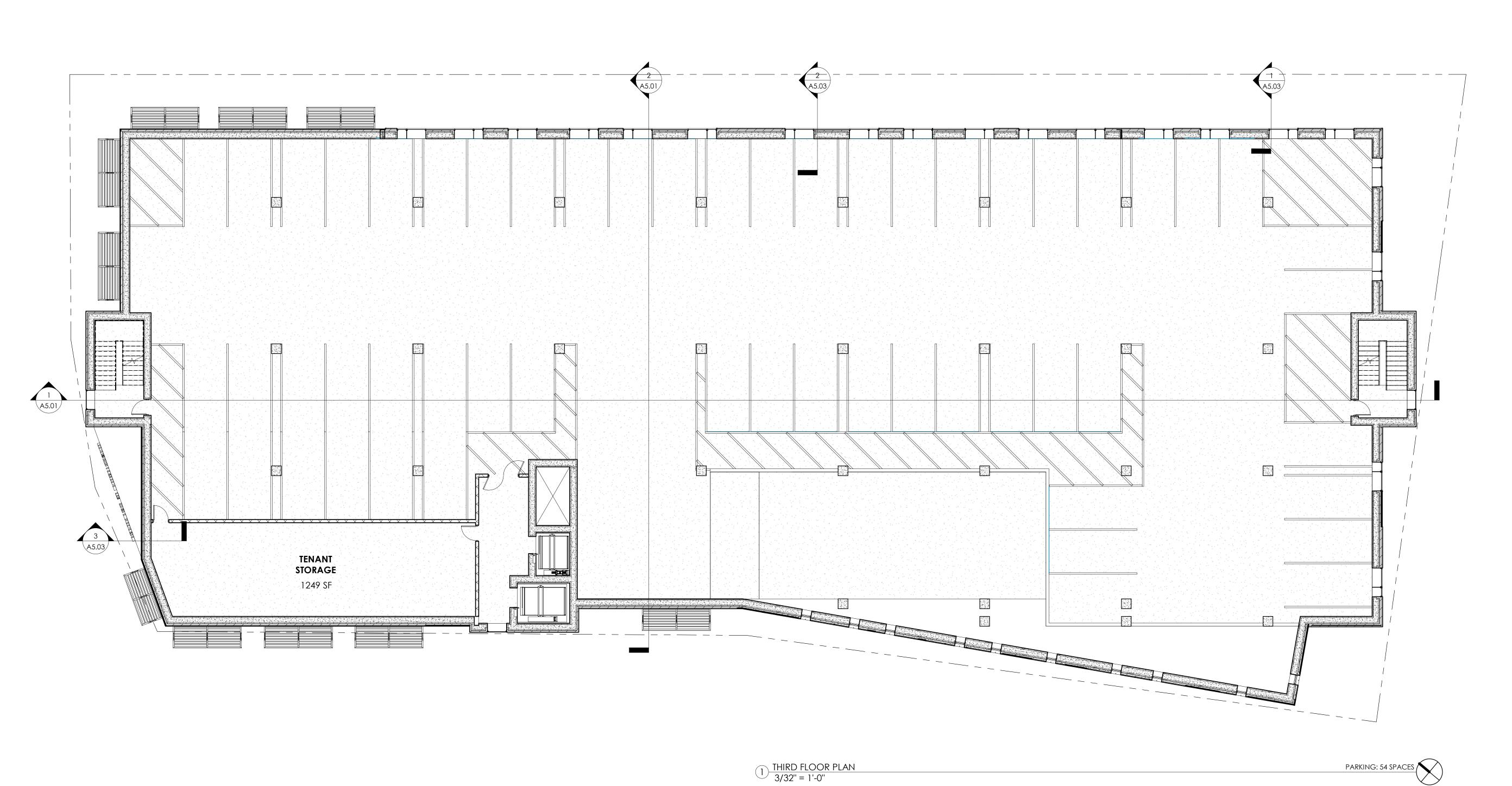
DRAWN BY CHECKED BY

3/32" = 1'-0" SCALE

SECOND FLOOR PLAN

1170764

BDG/MAH





ADMIRAL'S WHARF

234 S WATER ST MILWAUKEE, WI

FILE NUMBER: 190784

DATE REV ISSUE

DATE REV ISSUE

DRAWINGS AND SPECIFICATIONS AS INSTRUMENTS
OF SERVICE ARE THE PROPERTY OF VJS
CONSTRUCTION SERVICES. THE
ARCHITECT/ENGINEER ASSUMES NO
RESPONSIBILITY OR LIABILITY FOR THE USE OF THESE
PLANS FOR ANY PROJECT OTHER THAN
SPECIFICALLY AUTHORIZED BY THEM AND SIGNED
AND SEALED FOR SUCH SPECIFIC LOCATION IN THE
STATE, PROVINCE, OR TERRITORY SHOWN ON THE
SEAL.

PROJECT NUMBER 1170764

DATE 11/19/2019

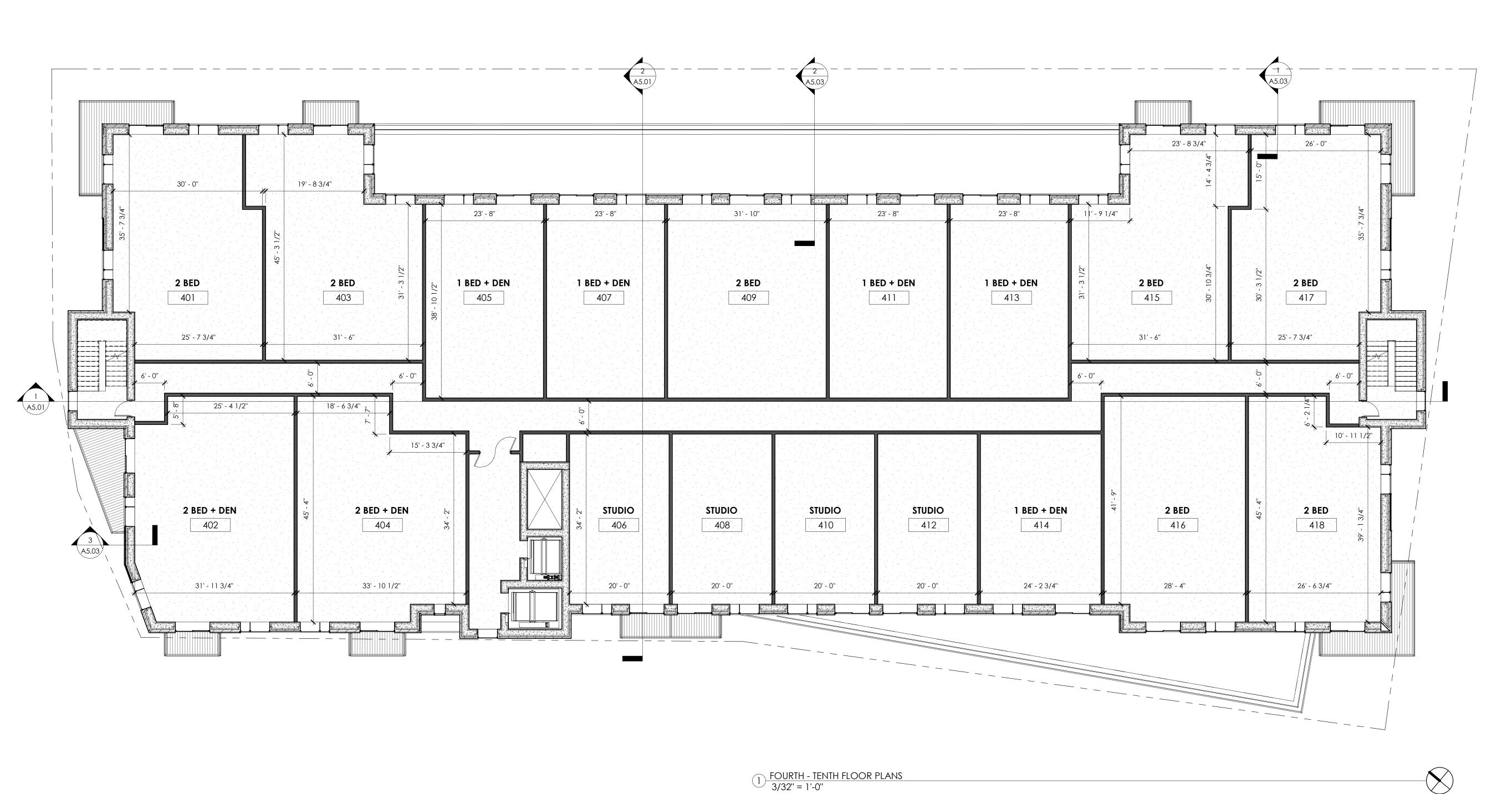
DRAWN BY BDG/MAH

CHECKED BY KAK

SCALE 3/32" = 1'-0"

THIRD FLOOR PLAN

A1.03





ADMIRAL'S WHARF

234 S WATER ST MILWAUKEE, WI

FILE NUMBER: 190784 DATE REV ISSUE

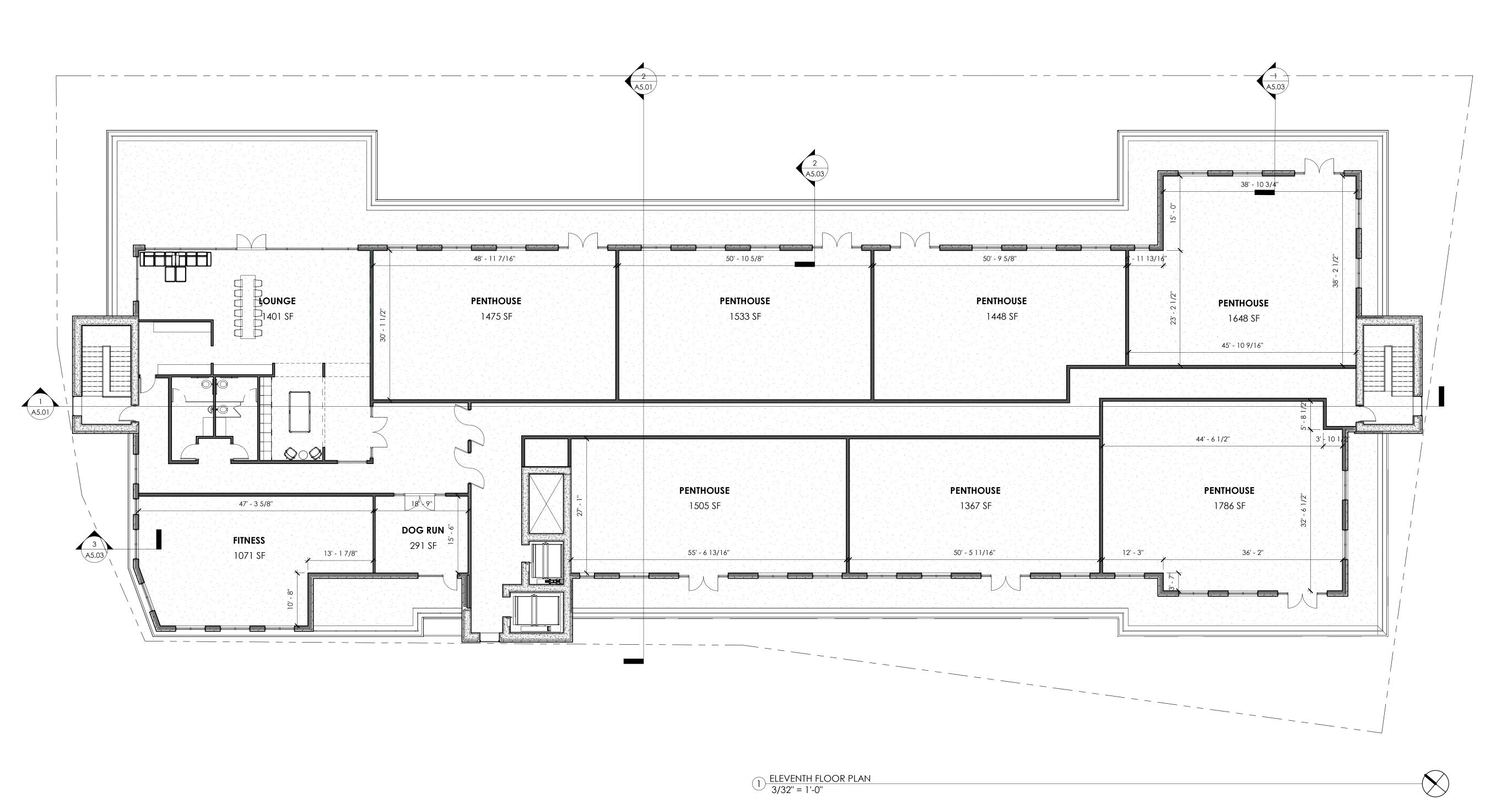
DRAWINGS AND SPECIFICATIONS AS INSTRUMENTS
OF SERVICE ARE THE PROPERTY OF VJS
CONSTRUCTION SERVICES. THE
ARCHITECT/ENGINEER ASSUMES NO
RESPONSIBILITY OR LIABILITY FOR THE USE OF THESE
PLANS FOR ANY PROJECT OTHER THAN
SPECIFICALLY AUTHORIZED BY THEM AND SIGNED
AND SEALED FOR SUCH SPECIFIC LOCATION IN THE
STATE, PROVINCE, OR TERRITORY SHOWN ON THE
SEAL.

1170764 PROJECT NUMBER 11/19/2019 DATE BDG/MAH

DRAWN BY CHECKED BY

3/32" = 1'-0" SCALE

FOURTH-TENTH FLOOR PLANS





ADMIRAL'S WHARF

234 S WATER ST MILWAUKEE, WI

FILE NUMBER: 190784

DATE REV ISSUE

DRAWINGS AND SPECIFICATIONS AS INSTRUMENTS
OF SERVICE ARE THE PROPERTY OF VJS
CONSTRUCTION SERVICES. THE
ARCHITECT/ENGINEER ASSUMES NO
RESPONSIBILITY OR LIABILITY FOR THE USE OF THESE
PLANS FOR ANY PROJECT OTHER THAN
SPECIFICALLY AUTHORIZED BY THEM AND SIGNED
AND SEALED FOR SUCH SPECIFIC LOCATION IN THE
STATE, PROVINCE, OR TERRITORY SHOWN ON THE
SEAL.

PROJECT NUMBER 1170764

DATE 11/19/2019

DRAWN BY BDG/MAH

DRAWN BY

CHECKED BY

SCALE 3/32" = 1'-0"

ELEVENTH FLOOR PLAN

A1.05



ADMIRAL'S WHARF

234 S WATER ST MILWAUKEE, WI

TVIIETT TOICEE, TVI

EILE NILINARED: 100794

DATE REV ISSUE

DRAWINGS AND SPECIFICATIONS AS INSTRUMENTS
OF SERVICE ARE THE PROPERTY OF VJS
CONSTRUCTION SERVICES. THE
ARCHITECT/ENGINEER ASSUMES NO

CONSTRUCTION SERVICES. THE
ARCHITECT/ENGINEER ASSUMES NO
RESPONSIBILITY OR LIABILITY FOR THE USE OF THESE
PLANS FOR ANY PROJECT OTHER THAN
SPECIFICALLY AUTHORIZED BY THEM AND SIGNED
AND SEALED FOR SUCH SPECIFIC LOCATION IN THE
STATE, PROVINCE, OR TERRITORY SHOWN ON THE

1170764

KAK

11/19/2019

PROJECT NUMBER

DATE

DRAWN BY
CHECKED BY

CHECKED BY

SCALE

E 3/32" = 1'-0"

EXTERIOR ELEVATIONS

44.01

ROOF SCREENING TO MATCH SLATE





ADMIRAL'S WHARF

234 S WATER ST MILWAUKEE, WI

FILE NUMBER: 190784

DATE REV ISSUE

DRAWINGS AND SPECIFICATIONS AS INSTRUMENTS
OF SERVICE ARE THE PROPERTY OF VJS
CONSTRUCTION SERVICES. THE
ARCHITECT/ENGINEER ASSUMES NO
RESPONSIBILITY OR LIABILITY FOR THE USE OF THESE
PLANS FOR ANY PROJECT OTHER THAN

PLANS FOR ANY PROJECT OTHER THAN
SPECIFICALLY AUTHORIZED BY THEM AND SIGNED
AND SEALED FOR SUCH SPECIFIC LOCATION IN THE
STATE, PROVINCE, OR TERRITORY SHOWN ON THE
SEAL.

PROJECT NUMBER 1170764

DATE 11/19/2019

DRAWN BY

CHECKED BY

SCALE 3/32" = 1'-0"

EXTERIOR ELEVATIONS

A4.02

WINDOW SYSTEM, TYP.

BDG



ADMIRAL'S WHARF

234 S WATER ST MILWAUKEE, WI

FILE NUMBER: 190784 DATE REV ISSUE

DRAWINGS AND SPECIFICATIONS AS INSTRUMENTS OF SERVICE ARE THE PROPERTY OF VJS CONSTRUCTION SERVICES. THE ARCHITECT/ENGINEER ASSUMES NO

RESPONSIBILITY OR LIABILITY FOR THE USE OF THESE PLANS FOR ANY PROJECT OTHER THAN SPECIFICALLY AUTHORIZED BY THEM AND SIGNED AND SEALED FOR SUCH SPECIFIC LOCATION IN THE STATE, PROVINCE, OR TERRITORY SHOWN ON THE

BDG

KAK

3/32" = 1'-0"

1170764 PROJECT NUMBER 11/19/2019 DATE

DRAWN BY CHECKED BY

SCALE

EXTERIOR

ELEVATIONS

1 EAST ELEVATION 3/32" = 1'-0"





SOUTH ELEVATION
3/32" = 1'-0"

PROPOSED SCHEMATIC DRAWINGS FOR:

ADMIRAL'S WHARF

234 S WATER ST MILWAUKEE, WI

FILE NUMBER: 190784

DATE REV ISSUE

DRAWINGS AND SPECIFICATIONS AS INSTRUMENTS OF SERVICE ARE THE PROPERTY OF VJS CONSTRUCTION SERVICES. THE ARCHITECT/ENGINEER ASSUMES NO

RESPONSIBILITY OR LIABILITY FOR THE USE OF THESE PLANS FOR ANY PROJECT OTHER THAN SPECIFICALLY AUTHORIZED BY THEM AND SIGNED AND SEALED FOR SUCH SPECIFIC LOCATION IN THE STATE, PROVINCE, OR TERRITORY SHOWN ON THE

1170764

BDG

KAK

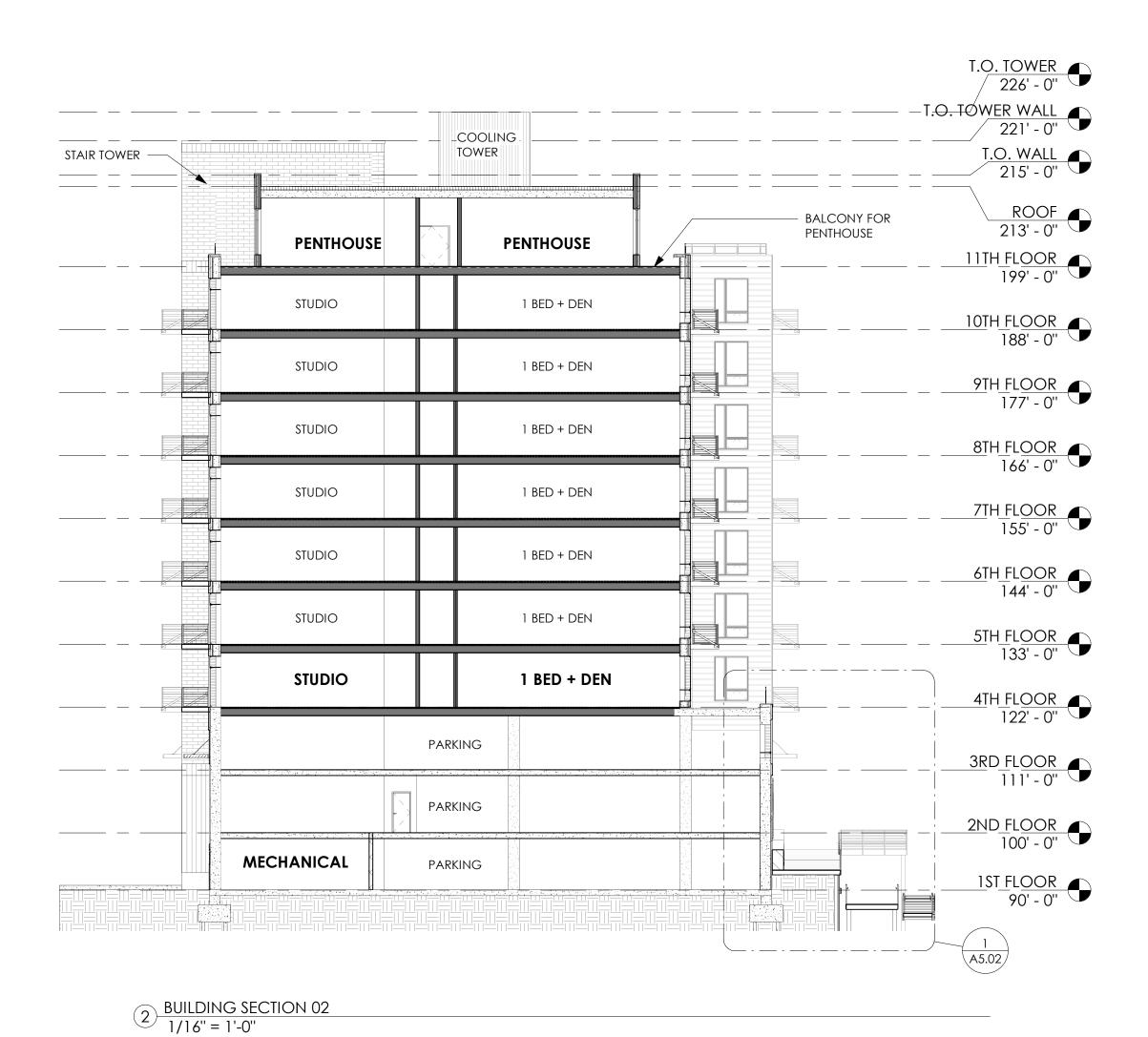
11/19/2019

PROJECT NUMBER DATE

DRAWN BY CHECKED BY

3/32" = 1'-0" SCALE

EXTERIOR



T.O. TOWER 226' - 0" T.O. TOWER WALL 221' - 0" T.O. WALL 215' - 0" COOLING TOWER -ROOF 213' - 0" STAIR STAIR LOUNGE CORRIDOR **PENTHOUSE** 11TH FLOOR 199' - 0" CORRIDOR 2 BED 2 BED 2 BED + DEN 2 BED + DEN 10TH FLOOR 188' - 0" CORRIDOR 2 BED 2 BED 2 BED + DEN 2 BED + DEN 9TH FLOOR 177' - 0" CORRIDOR 2 BED 2 BED 2 BED + DEN 2 BED + DEN 8TH FLOOR 166' - 0" CORRIDOR 2 BED 2 BED 2 BED + DEN 2 BED + DEN 7TH FLOOR 155' - 0" CORRIDOR 2 BED 2 BED 2 BED + DEN 2 BED + DEN 6TH FLOOR 144' - 0" CORRIDOR 2 BED 2 BED 2 BED + DEN 2 BED + DEN 5TH FLOOR 133' - 0" 2 BED + DEN 2 BED + DEN CORRIDOR 2 BED 2 BED 4TH FLOOR 122' - 0" PARKING 3RD FLOOR 111' - 0" LEASABLE PARKING OFFICE 2ND FLOOR 100' - 0" PARKING 1ST FLOOR 90' - 0" SERVICES

PROPOSED SCHEMATIC DRAWINGS FOR:

ADMIRAL'S WHARF

234 S WATER ST MILWAUKEE, WI

FILE NUMBER: 190784					
DATE	REV	ISSUE			

DRAWINGS AND SPECIFICATIONS AS INSTRUMENTS
OF SERVICE ARE THE PROPERTY OF VJS
CONSTRUCTION SERVICES. THE
ARCHITECT/ENGINEER ASSUMES NO

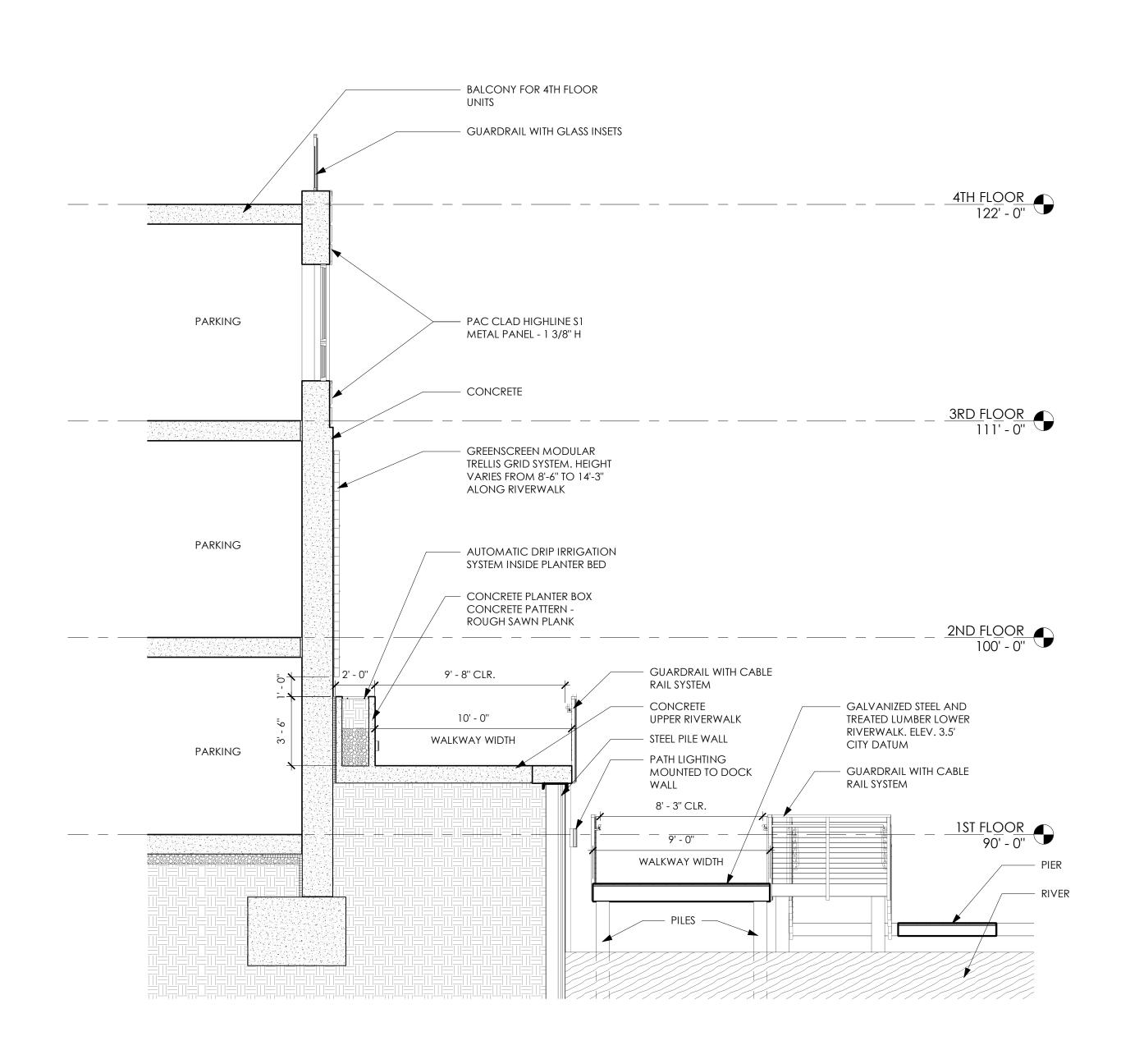
RESPONSIBILITY OR LIABILITY FOR THE USE OF THESE PLANS FOR ANY PROJECT OTHER THAN SPECIFICALLY AUTHORIZED BY THEM AND SIGNED AND SEALED FOR SUCH SPECIFIC LOCATION IN THE STATE, PROVINCE, OR TERRITORY SHOWN ON THE

1170764 PROJECT NUMBER 11/19/2019 DATE BDG DRAWN BY

KAK

CHECKED BY 1/16" = 1'-0" SCALE

BUILDING SECTIONS



1/4" = 1'-0"

PROPOSED SCHEMATIC DRAWINGS FOR:

ADMIRAL'S WHARF

234 S WATER ST MILWAUKEE, WI

FILE NUMBER: 190784 DATE REV ISSUE

DRAWINGS AND SPECIFICATIONS AS INSTRUMENTS
OF SERVICE ARE THE PROPERTY OF VJS
CONSTRUCTION SERVICES. THE
ARCHITECT/ENGINEER ASSUMES NO
RESPONSIBILITY OR LIABILITY FOR THE USE OF THESE
PLANS FOR ANY PROJECT OTHER THAN
SPECIFICALLY AUTHORIZED BY THEM AND SIGNED
AND SEALED FOR SUCH SPECIFIC LOCATION IN THE
STATE, PROVINCE, OR TERRITORY SHOWN ON THE
SEAL.

1170764 PROJECT NUMBER 11/19/2019 DATE DRAWN BY MAH

CHECKED BY KAK 1/4" = 1'-0" SCALE

RIVERWALK SECTION

