

GPD:

Height: Up to 20 stories Dwelling Units: Up to 230


Site Coverage: 25,475 SF

Parking: 288 residential spaces






























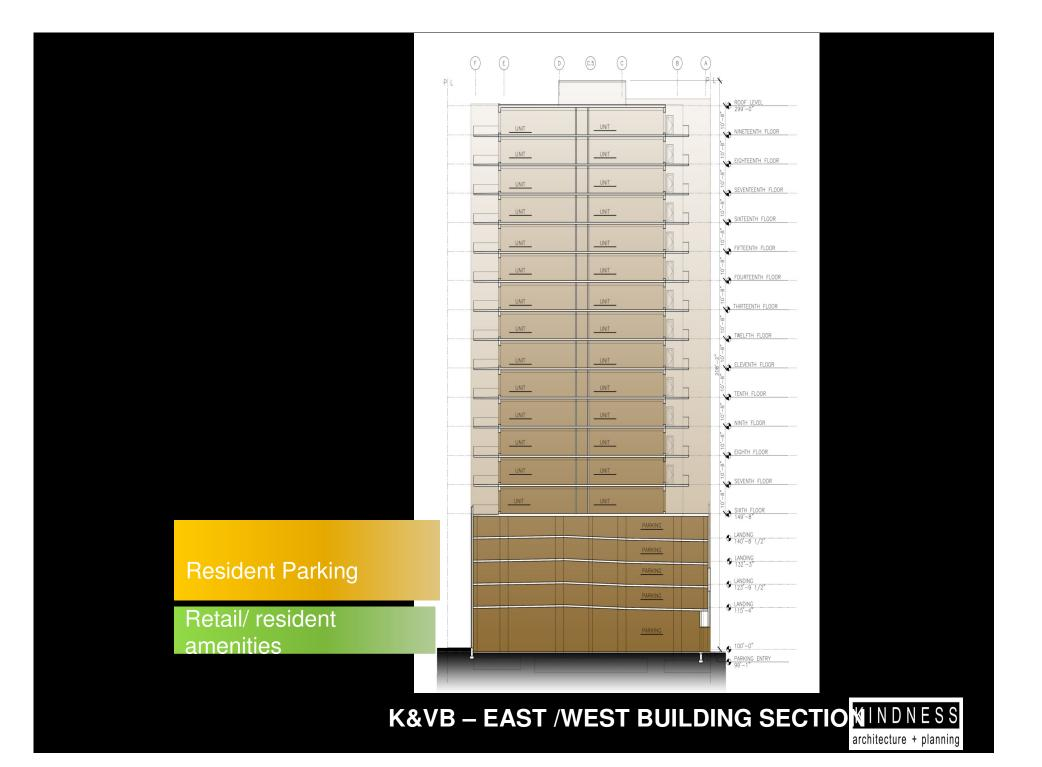


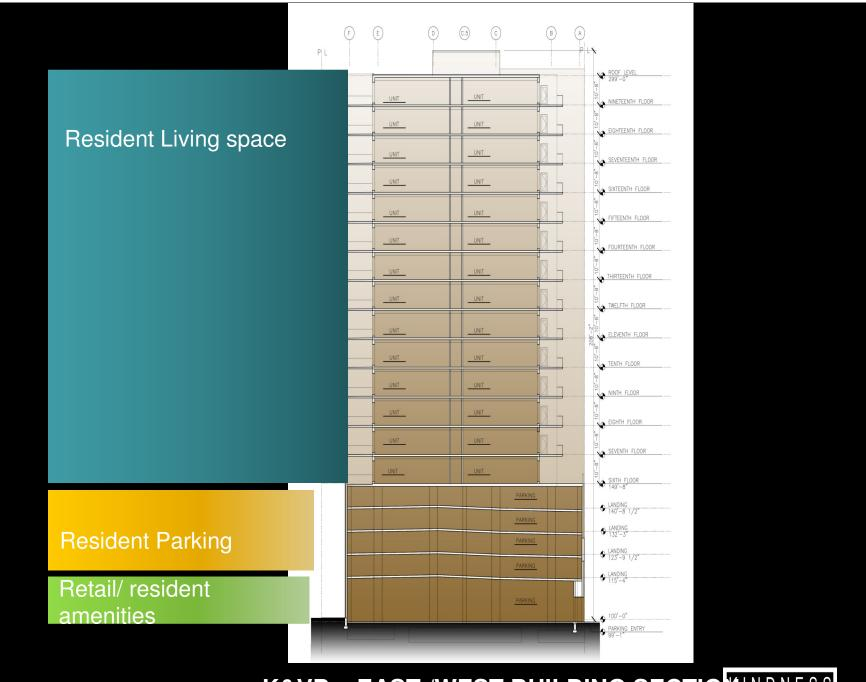


K&VB - EAST /WEST BUILDING SECTIO MINDNESS

architecture + planning







DPD:

Height: 19 stories Dwelling Units: 224

Setbacks: Side -5'-0"


Side, street -0'-0"

Rear - 11'-0"

Front, street - 0'-0"

Site Coverage: 24,700 SF

Parking: 292 residential spaces



DPD:

Height: 19 stories Dwelling Units: 224

Setbacks: Side – 5'-0"

Side, street -0'-0"

Rear - 11'-0"

Front, street -0'-0"

Site Coverage: 24,700 SF

Parking: 292 residential spaces

GPD:

Height: Up to 20 stories
Dwelling Units: Up to 230
Setbacks: Side – 5'-0"


Side, street -0'-0"

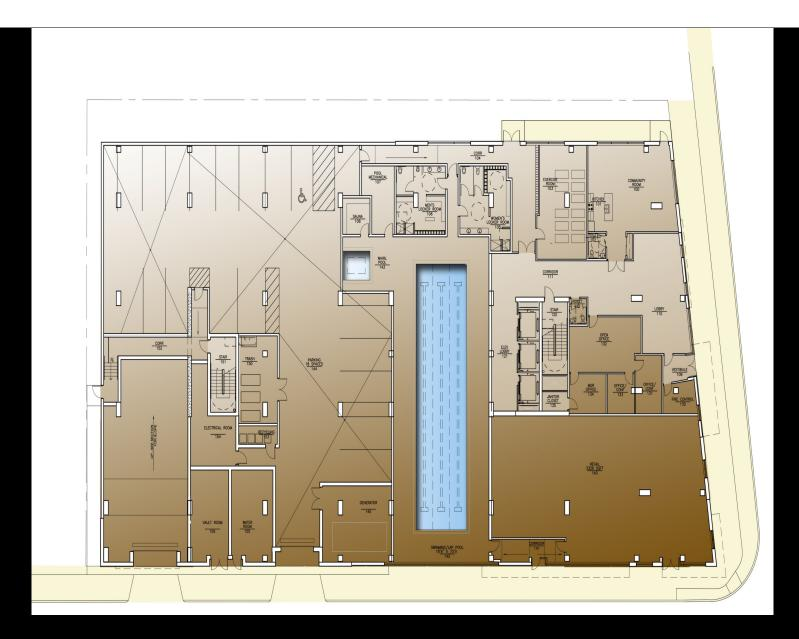
Rear - 11'-0"

Front, street -0'-0"

Site Coverage: 25,475 SF

Parking: 288 residential spaces

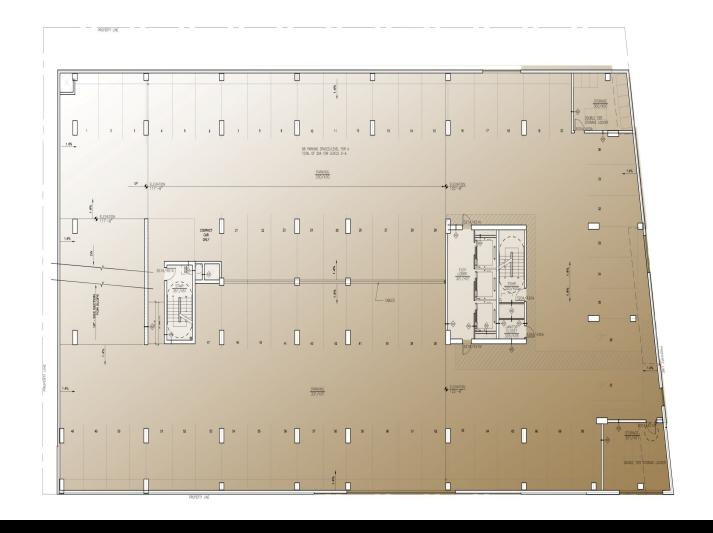




K&VB –GROUND LEVEL FLOOR PLAN 1ST FL







K&VB – TYP PARKING LEVEL FLOOR PLAN 2ND-5TH FL








K&VB – TERRACE UNIT FLOOR PLAN 6TH FL







KINDNESS architecture + planning

