# **Health Department**

2019 Budget Overview
Finance & Personnel Committee
October 17, 2018

## **Community Goals and Objectives**

- 1. Build safe and healthy neighborhoods
  - Control the spread of communicable disease
  - Reduce injuries and deaths due to violence
  - Prevent the spread of food borne disease
- 2. Help children succeed, prepare for post secondary education and meet their full potential
  - Reduce the infant mortality rate
  - Improve immunization rates
  - Reduce the proportion of children with elevated lead blood levels

# **Goals & Objectives**

Measure	2017 Actual	2018 Projection	2019 Planned
Percent of all food inspections with one			
or more critical risk violations	17%	20%	22%
Number of clients seen at			
Number of clients seen at Sexual/Reproductive Health Clinics	5,064	5,000	5,000
Number of immunizations administered for the city and MPS.	8,291	8,000	7,500
Percentage of children with high blood lead level.	10.4%	10.0%	9.0%

# **2019 Budget Summary**

	2018 ADOPTED BUDGET	2019 PROPOSED BUDGET	DIFFERENCE (amount, %)	
FTEs - O&M	136.70	141.70	5 (3.7%)	
FTEs - Other	108.85	124.45	15.6 (14.33%)	
Total Positions Authorized	254	275	21 (8.27%)	
Salaries & Wages	\$7,460,323	7,838,214	\$377,891 (5.07%)	
Fringe Benefits	3,431,748	3,527,196	95,448	
Operating Expenditures	2,065,500	2,010,500	-55,000 (-2.7%)	
Equipment	5,000	5,000	0 (%)	
Special Funds	712,000	727,000	15,000 (2.1%)	
TOTAL	\$13,674,571	\$14,107,910	\$433,339 (3.17%)	

# **2019 Staffing Updates**

Net increase of 21 new positions					
Home Environmental Health Section	> 1 Lead Project Specialist				
Childhood Lead Detection Program	<ul> <li>1 Public Health Nurse 3</li> <li>1 Environmental Health Services Mgr.</li> <li>1 Lead Project Assistant</li> </ul>				
CDBG Lead Grant	> 4 Lead Risk Assessors II				
Lead Hazard Reduction Demonstration Grants (HUD)	> 1 Lead Project Specialist				
Sexually Transmitted Disease Clinic	<ul> <li>1 Epidemiologist</li> <li>2 Medical Assistants</li> <li>2 Nurse Practitioners</li> </ul>				
Laboratory Services Division	<ul><li>1 Medical Laboratory Technician</li><li>1 Office Assistant II</li></ul>				
Compliance & Finance Division	<ul><li>1 Compliance Analyst</li><li>1 Grant Budget Specialist</li></ul>				

## **2019 Budget Highlights**

- Lead Hazard Reduction
  - Lead Abatement: \$340,000
  - Water Filter Initiative: \$150,000
- Trauma Informed Care Counselling: \$180,000
- Ceasefire Milwaukee (SPA): \$200,000
- Sexually Transmitted Disease Clinic Partnered with Planned Parenthood: \$20,000
- Opioids Prevention and Treatment Initiatives: \$25,000
- Medical Record System: \$100,000 capital to analyzed a potential new system

### 2019 Revenues

	2018 ADOPTED BUDGET	2019 PROPOSED BUDGET	DIFFERENCE (amount, %)	
Charges for Service	\$1,061,300	\$1,218,000	\$156,700 (14.76%)	
Licenses and Permits	175,400	189,000	13,600 (7.75%)	
TOTAL	\$1,236,700	1,407,000	\$170,300 (13.%)	

## **Capital Improvements Budget**

	2018 ADOPTED BUDGET	2019 PROPOSED BUDGET	DIFFERENCE (amount, %)	
Health Facilities Capital Projects	\$320,000	\$420,000	\$100,000 (31%)	
Lead Paint Prevention/ Abatement	340,000	340,000	0	
TOTAL	\$660,000	\$760,000	\$100,000 (15%)	

# **Operating & Grant Funding**

	2018 ADOPTED BUDGET	2019 PROPOSED BUDGET	DIFFERENCE (amount, %)	
Operating Funds	\$13,674,571	\$14,107,910	\$433,339 (3.1%)	
Grant Funds	\$11,542,927	\$11,501,477	-\$41,450 (-3.6%)	
TOTAL	\$25,217,498	\$25,609,387	\$391,889 (1.5%)	

# City of Milwaukee Health Department



Jeanette Kowalik
Commissioner of Health

October 18, 2018

## Mission & Guiding Principles

Mission: To improve and protect the health of individuals, families, and the community

Foundational Activities

&

Strategic Issues



#### **Provision & Development of**

- Direct Services
- Evidence-based Programs
- Partnerships
- Policy Analysis & Development



Population Health Outcomes

## **Department Workforce**

- 212 FTE: As of October 2018
- Race/Ethnicity
  - Racial/Ethnic Minority 49%

Am. Indian 1%

Asian5%

Black 30%

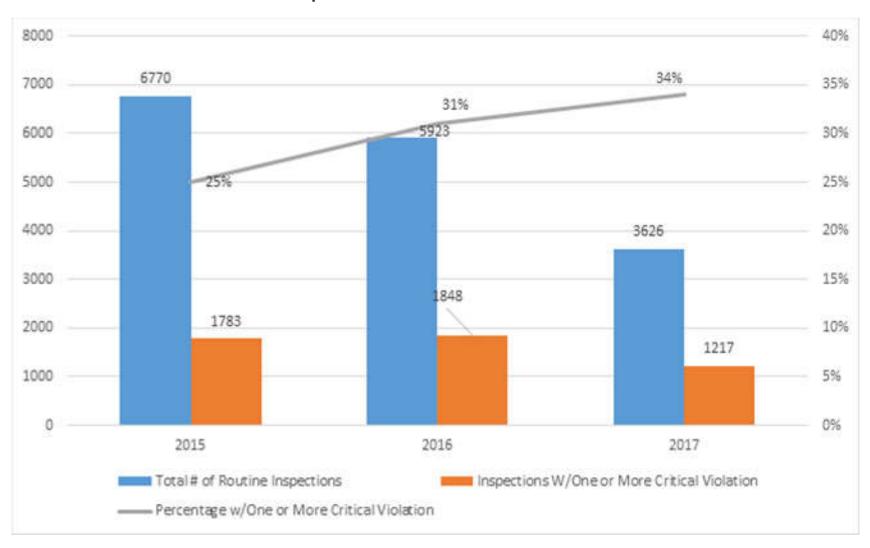
Hispanic 13%

White 51%

- Gender
  - Female 73%
  - Male 27%

#### **Consumer Environmental Health**

#### Food Inspection and Violation Trends



## **Consumer Environmental Health**

Tattoo and Body Art Regulation Data							
2013 2014 2015 2016 2017							
Number of Tattoo/Body Art Inspections	99	101	113	104	186		
Number of Violations	216	193	281	129	107		
Average Number of Violations per Inspection	2.18	1.91	2.49	1.24	0.58		
Revenue generated (tattoo & body art licenses)	N/A	N/A	N/A	\$ 403,271	\$ 388,827		

### **Public Health Laboratory**

Provide diagnostic and surveillance capabilities for communicable and emerging infectious diseases, environmental contaminants, toxins, support emergency preparedness and response programs, and conducts applied research

- More than 60,000 tests conducted annually
- Generate \$900,000 in revenue in 2017-2018
- Public Soil Screening Program: formal launch
  - Threefold increase in lead and nutrient analysis of public soil samples in 2018 vs. 2017
- STI testing expansion
  - Awarded YR 3 CDC funding for Strengthening the U.S. Response to Resistant Gonorrhea (SURRG) expanded to include 3 additional clinic sites
  - Improved syphilis testing for direct diagnosis and to reduce turnaround time

### **Public Health Laboratory**

- Lead in Water Testing
  - Analyzed total of 1,921 samples in 2017-18
    - 1,252 samples from 234 childcare facility sites
    - 577 samples from 13 school sites
    - 92 EBL water samples
- Laboratory System Improvement Program (L-SIP)
   Assessment

Engaged >50 stakeholders from 20 agencies to assess performance of local PHL system in Milwaukee



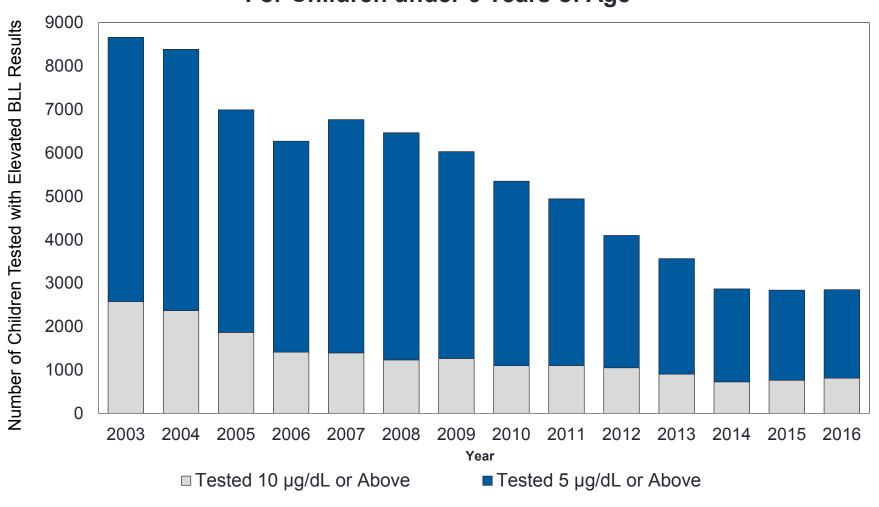
#### Office of Public Health Planning & Policy

Lead and coordinate departmental capabilities for community health assessment, improvement, policy analysis, strategic planning

- Strategized with Partners on:
  - Food Access and Food Safety
  - Substance Abuse
  - Housing
  - Lead
  - Transportation
  - Mental Health
- 4 Quality Improvement workgroups
- MHD's Strategic Plan & Process and Performance Management System drafts
- CLPPP technical assistance
  - 2 FTEs for 6+ months
- 5000+ records reviewed to fulfill public records requests
  - 1 FTE

#### **Childhood Lead Poisoning Prevention**

## City of Milwaukee Prevalence of EBLL For Children under 6 Years of Age

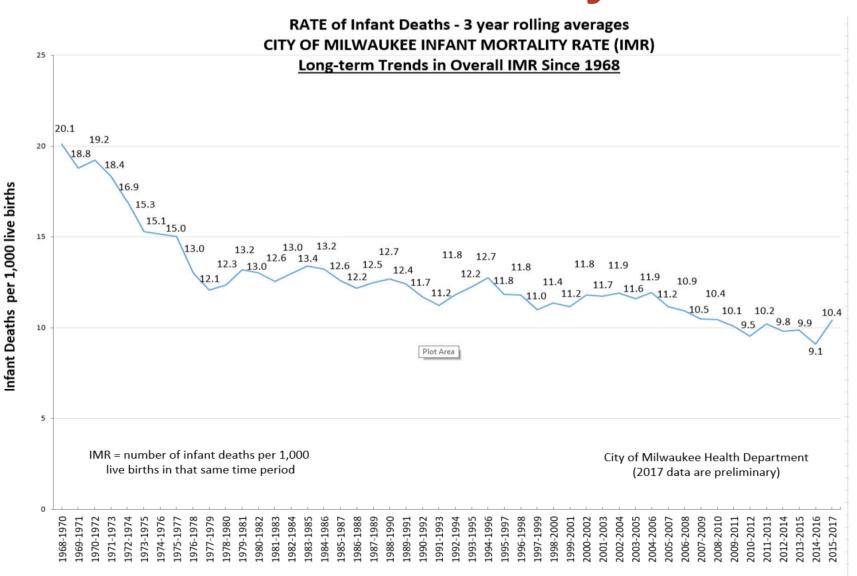


## Family & Community Health

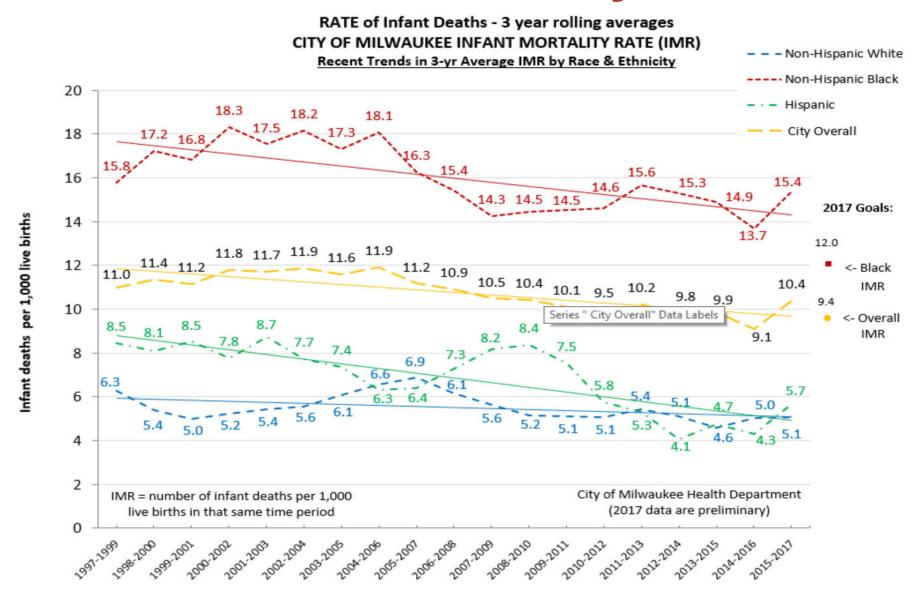
Promote health and well-being of individuals and families through policies, programs, direct services, and partnerships

- Community Healthcare Access Program
  - 3,873 BadgerCare Plus applications
  - 3,891 technical assists
  - 1,161 FoodShare applications and renewals
  - Milwaukee Enrollment Network Partner
- WIC (Women, Infant, Children Supplemental Nutrition Program)
  - 7,361 clients seen in 2017
- Mildred Leigh Gold Women's Center: Milwaukee Breast & Cervical Cancer Awareness Program
  - 926 screenings and consults

#### **Infant Mortality**



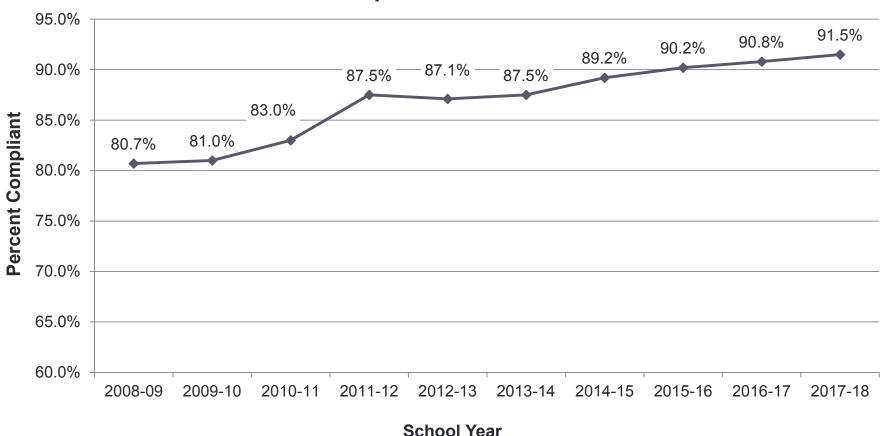
### **Infant Mortality**



#### **Disease Control & Environmental Health**

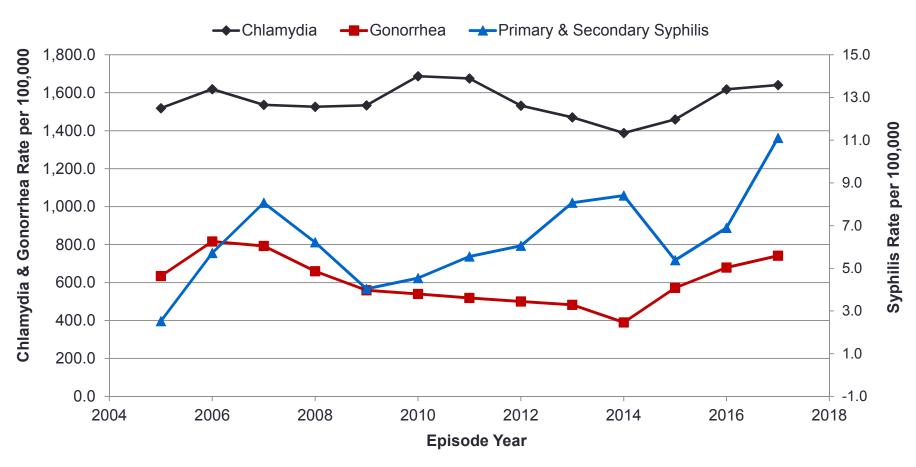
Support prevention, detection, and response to communicable and infectious disease outbreaks, environmental health concerns, and public health emergencies

#### **Immunization Law Compliance Rates for Milwaukee Schools**



### **Sexually Transmitted Infections**

#### STI Rates City of Milwaukee, 2005-2017



Data sources: STD-MIS for 2005-2007 and the Wisconsin Electronic Disease Surveillance System (WEDSS for 2008-2017, accessed October 10, 2018. Rates calculated per 100,000 based on U.S. Census Bureau 2010 estimates.

#### Office of Violence Prevention

Links strategies and community efforts to prevent and reduce violence through partnerships that strengthen youth, families, and neighborhoods

- 373 successful supervised visitation and custody exchanges at the Safe Visitation and Exchange Center (81 families served 2018 YTD)
- 500+ gun safety guides & 1500 gun locks distributed
- 263 Trauma Response Service referrals (2018 YTD)
  - ~600 firefighters and EMTs trained adding to 30+ MPD officers and command staff (Districts 5 & 7 only since 2015)
- 2,000+ youth and families served through ReCast partners (2016-18)
  - 175+ adults trained in trauma, mental health, and healing

#### Office of Violence Prevention

- After averaging 1 homicide per day for the first 14 days of August 2018, Milwaukee experienced zero homicides for four straight days after the community strategy session and outreach efforts on August 14<sup>th</sup>. Following the session there were a series of events, mediation trainings and outreach activities, conducted in coordination with community partners.
- As of October 9, there has not been a gun related homicide in the last two weeks since the *Guns Down Miltown* and *We LIVE Here* ad campaigns launched. OVP is also funding ongoing street outreach efforts in 6 of the 10 Blueprint priority neighborhoods including Amani, Metcalf Park, Lincoln Village, Historic Mitchell, Sherman Park, and Clark Square.

Incident Type	2013	2014	2015	2016*	2017	YTD 2018	YTD % Change 2017-2018	YTD % Change 2016-2018
All Homicides	105	87	146	142	119	85	-10%	-19%
Non-Fatal Shootings	530	583	633	555	558	386	-17%	-13%
		OVP RESTRUCTURE	BLUEPRINT FOR PEACE DEVELOPMENT	BLUEPRINT ROLLOUT (Launch= Nov 2017)	* Sherma	an Park Unrest		

Note: cannot scientifically correlate a decrease in homicides and non-fatal shootings to Office of Violence Prevention activities