2019



## Legislative Reference Bureau

www.milwaukee.gov/lrb



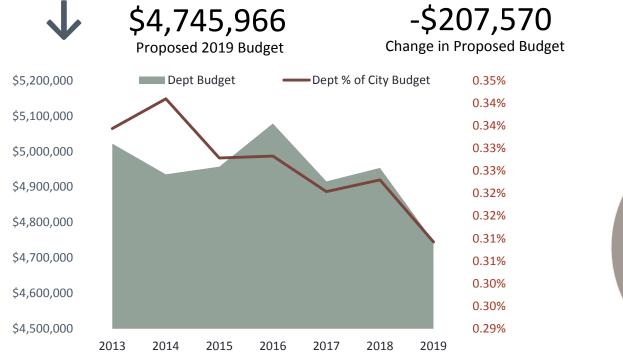
# **COMPTROLLER**

## **2019 Proposed Plan and Executive Budget Review**

Prepared by: Aaron Michelson, Legislative Fiscal Analyst Budget Hearing: 1:30 pm on Wednesday, October 17, 2018

Last Updated: October 15, 2018

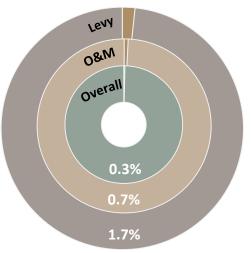
Comptroller



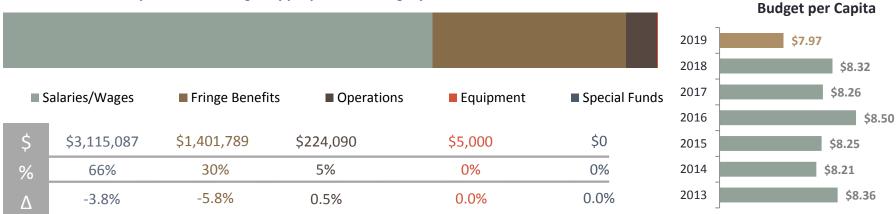
-4.2%

% Change in Proposed Budget





### **Departmental Budget Appropriation Category**



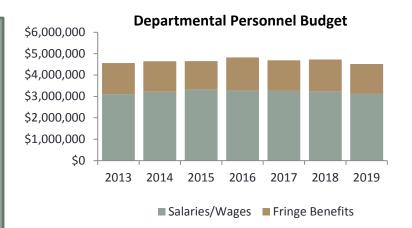
21.9%

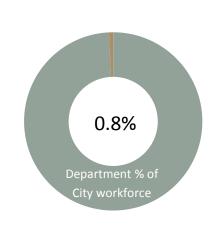
14 of 64 department staff personnel will be eligible for retirement in 2019.

-\$208,660

Decrease in Salaries/Wages and Fringe Benefits for the department, down 4.4% from the amount allocated in 2018.







#### **Staffing Vacancies**

- Accounting Specialist (4 positions)
- Information Systems Auditor
- Auditor Lead
- Auditor

Auditing Division has lost nearly 50% of its staff due to extensive turnover in 2017/2018, with none having been replaced to date.

#### **Staffing Update – Position Change**

- Administrative Assistant II
  - Moved to Auxiliary Positions

This position served as a receptionist for both the Comptroller and Deferred Compensation departments and provided support for mail delivery. Currently, the receptionist duty is being shared by support staff.



\$8,850,000

Increase in the Wages Supplement Fund, up 83.5% from the amount allocated in 2018.

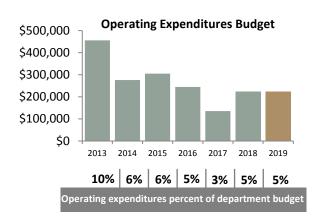
Investment grade bond rating for City of Milwaukee from both Fitch and Standard & Poor's.

98%

Percentage of actual revenues to revenue estimate for 2017.

\$16,000,000

Tax Stabilization Fund withdrawal for the Proposed 2019 Budget, a 15.8% decrease from 2018.



#### Revenue

Comptroller's 2019 projected revenues:

Interest and Penalties \$500,000 Tax Collection

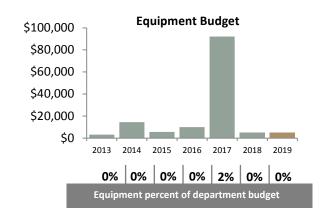
Services to Water Works

Increased \$5,000 (0.9%) from 2018 estimated revenues.

#### **Grants & Aids**

- CDBG Accounting & Auditing
  - o \$344,828
- **HOME Accounting & Auditing** 
  - 0 \$37,931

Combined CDBG and HOME grant monitoring funding up \$27,654 (7.8%) from 2018 to \$382,759.



#### **Special Purpose Accounts**

- MMSD Sewer User Charge \$52,581,663
  - o Pass Through Account
- Wages Supplement Fund \$19,450,000
- Contribution Fund General \$3,200,000
- Reserve for 27<sup>th</sup> Payroll \$1,500,000
- Firemen's Relief Fund \$160,000
- Bds. & Comm. Reimbursement \$15,000
- Annual Payment to DNR \$7,100

#### **Special Funds**

\$80,000

There are no special funds for this department.

#### **Capital Requests**

There are no capital requests for this department.

# \$275,058,000

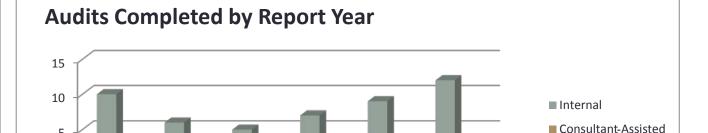
Total City Debt service payment for Proposed 2019 Budget, a 1.9% decrease from the amount paid in 2018.

# 46

Total audits completed from 2013 to 2017, including 7 consultantassisted audits.

Total audits that will be completed by the end of 2018, including 2 consultant assisted. Three of the audits are still to be completed by December.

Estimated number of audits to be completed in 2019, based on current staffing levels.



2017

2018

2016

## **Audits for Report Year 2018**

2013

2014

2015

5

Report/Activity Title	Report Date
Audit of Election Commission Voter Registration Controls	Projected October
Audit of Municipal Court Data Center Controls	Projected November
Audit of City-wide Procard Program Processes and Controls	Projected December
Audit of City Treasurer Cash Controls	7/19/2018
Administrative Review Appeals Board Investigation*	6/29/2018
City-wide Information Technology Risk Assessment*	6/26/2018
Audit of ITMD Data Center Controls	6/13/2018
Audit of Tax-Foreclosed Real Estate Sales to Non-profit Organizations	5/29/2018
Audit of Public Records Requests and Controls	4/13/2018
Report of Audit Recommendation Follow-up 2018	3/6/2018
Audit of the Citizen Relationship Management (CRM) Application Controls	2/6/2018
Fraud, Waste and Abuse Hotline Report for the Year Ending December 31, 2017	2/5/2018

<sup>\*</sup>Consultant assisted audits.