SEE SPECIFICATION FOR MASONRY AND METAL PANEL TYPES INDICATED. FOR WINDOW TYPES / ASSEMBLIES, SEE SHEETS A405, A406, A407, & A408.

-RTU SCREENING, BEYOND

(WW) WINDOW TYPE / ASSEMBLY SYMBOL.

DE.9

 $\begin{pmatrix} 4 \\ A524 \end{pmatrix}$ 

CUSTOM PROFILE COPING - TYPE B-

CUSTOM PROFILE COPING - TYPE A

2 A401

NORTH ELEVATION

SCALE: 1/8" = 1'-0"



MILWAUKEE | MADISON | TUCSON | CHICAGO

## **HURON BUILDING**

511 NORTH BROADWAY MILWAUKEE, WISCONSIN 53202 OWNER: J. JEFFERS & COMPANY 225 EAST MICHIGAN STREET, SUITE 300 MILWAUKEE, WISCONSIN 53202

PROJECT NUMBER 172738.00

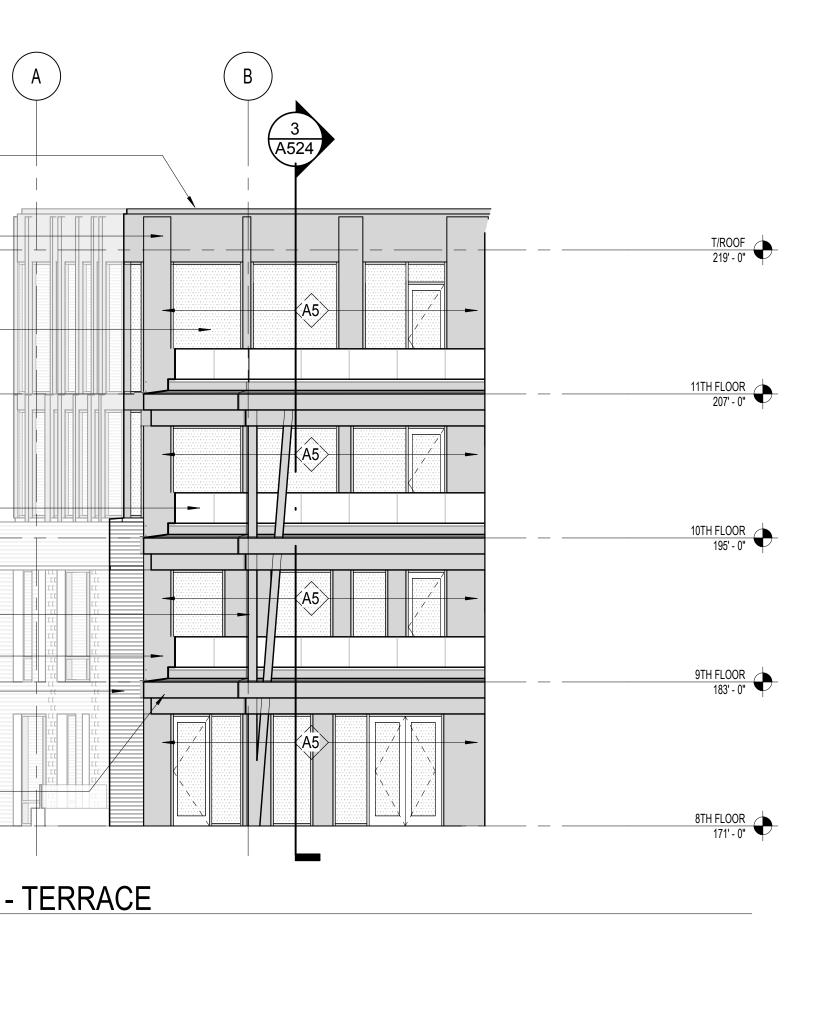
-CUSTOM PROFILE COPING - TYPE D

-METAL PANEL 2

11TH FLOOR 207' - 0"

10TH FLOOR 195' - 0"

ISSUED FOR: 04-18-19 PLAN REVIEW **REVISION FOR:** DATE NO. DESCRIPTION



PARTIAL NORTH ELEVATION - TERRACE

SCALE: 1/8" = 1'-0"

3 PARTIAL EAST ELEVATION - TERRACE
SCALE: 1/8" = 1'-0"

**CUSTOM PROFILE** COPING - TYPE A-

METAL PANEL '

ALUMINUM FRAMED

STOREFRONT, TYP.

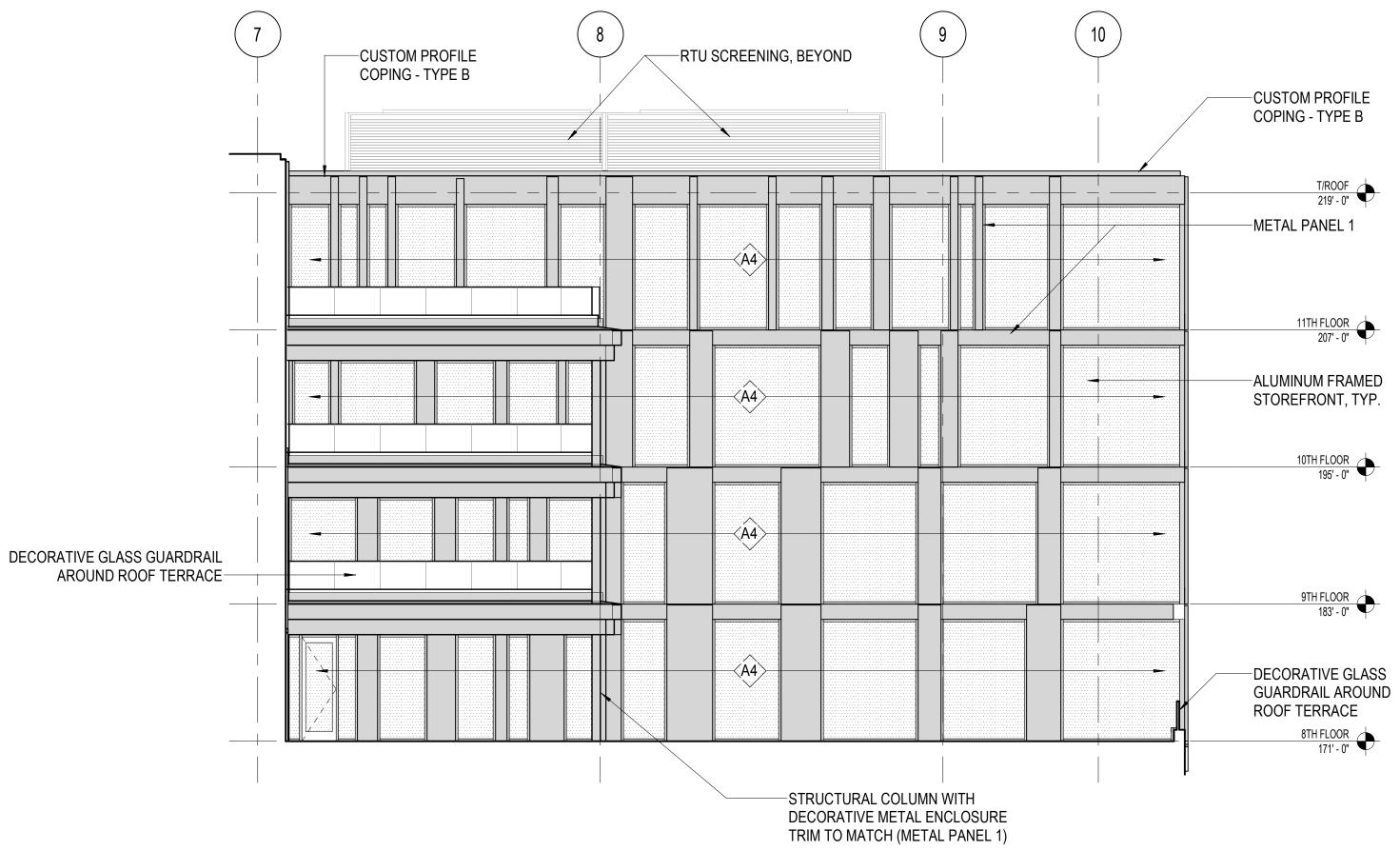
DECORATIVE GLASS GUARDRAIL AROUND ROOF TERRACE

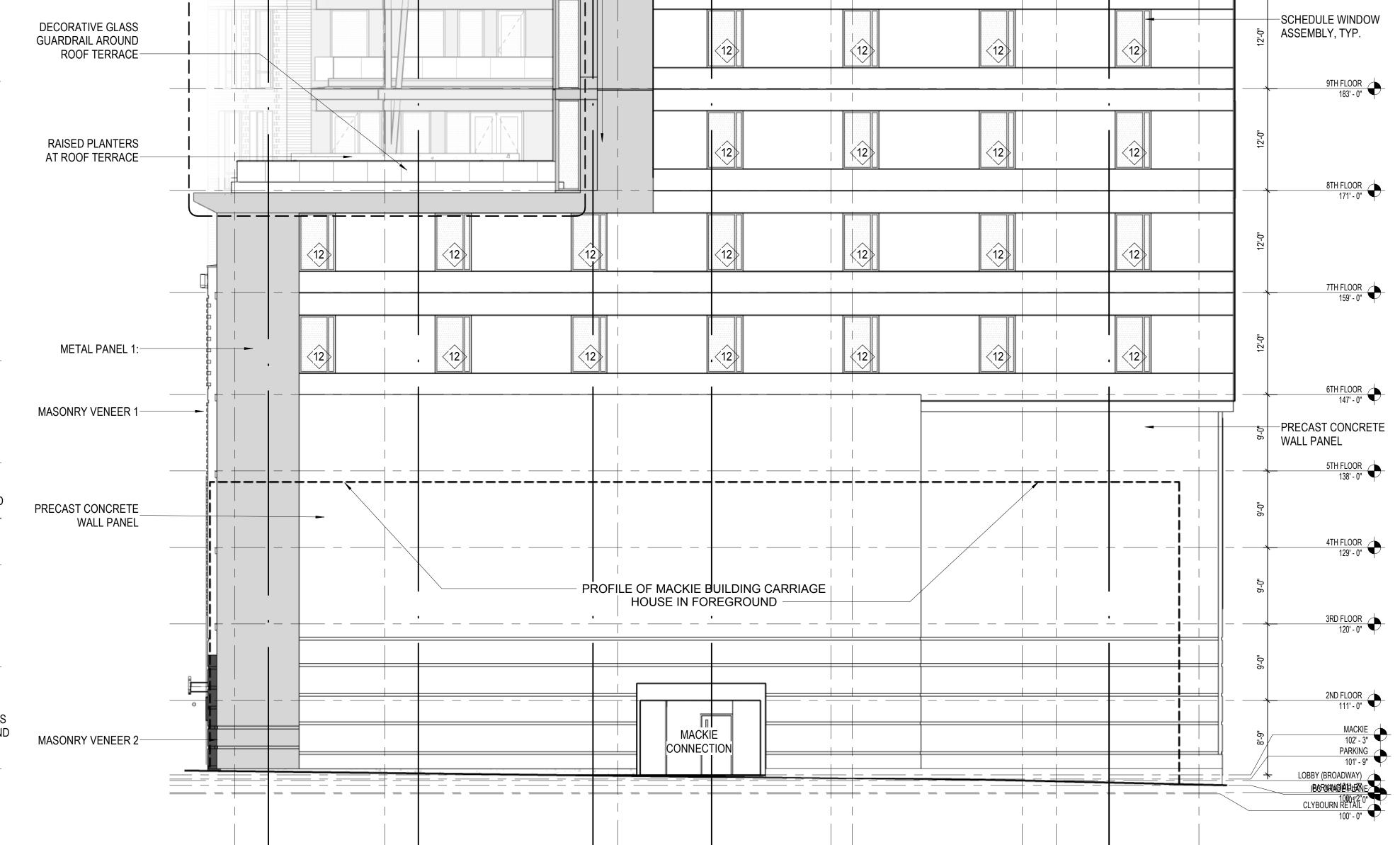
METAL PANEL 1-

MASONRY VENEER 1-

STRUCTURAL COLUMN WITH DECORATIVE METAL ENCLOSURE TRIM TO MATCH (METAL PANEL 1)—

METAL PANEL 1 AT TERRACES,





DRAWN BY CHECKED BY Checker

Author

BUILDING ELEVATIONS

- SEE SPECIFICATION FOR MASONRY AND METAL PANEL TYPES INDICATED. FOR WINDOW TYPES / ASSEMBLIES, SEE SHEETS A405, A406, A407, & A408.
- WW WINDOW TYPE / ASSEMBLY SYMBOL.



MILWAUKEE | MADISON | TUCSON | CHICAGO



OWNER: J. JEFFERS & COMPANY 225 EAST MICHIGAN STREET, SUITE 300

MILWAUKEE, WISCONSIN 53202

PROJECT NUMBER

ISSUED FOR: PLAN REVIEW 04-18-19

**REVISION FOR:** DATE

Author



3.2

SEE SPECIFICATION FOR MASONRY AND METAL PANEL TYPES INDICATED. FOR WINDOW TYPES / ASSEMBLIES, SEE SHEETS A405, A406, A407, & A408.

—CUSTOM PROFILE COPING - TYPE A

-METAL PANEL 1

-METAL PANEL 3 COLOR: COPPER ANODIZED

-ALUMINUM FRAMED

STOREFRONT, TYP.

--- MASONRY VENEER 1

-ALUMINUM FRAMED STOREFRONT, TYP.

T/ROOF 219' - 0"

11TH FLOOR 207' - 0"

10TH FLOOR 195' - 0"

9TH FLOOR 183' - 0"

8TH FLOOR 171' - 0"

7TH FLOOR 159' - 0"

6TH FLOOR 147' - 0"

5TH FLOOR 138' - 0"

4TH FLOOR 129' - 0"

POTENTIAL SIGNAGE LOCATION, COORDINATE

BLOCKING AND ELECTRIC AS NEEDED

LOBBY (BROADWAY) PARKINGI AL'LETY

—STRUCTURAL COLUMN WITH DECORATIVE METAL ENCLOSURE TRIM TO MATCH (METAL PANEL 1)

CLYBOURN RETAIL 100' - 0"

SIGN WITH OWNER, CONTRACTOR TO PROVIDE

-ALUMINUM FRAMED CURTAIN WALL

COURSING, TYP. 3RD FLOOR
120'-0"

-MASONRY REVEAL

-MASONRY VENEER 2

WW WINDOW TYPE / ASSEMBLY SYMBOL.

(1) (A523)

RTU SCREENING, BEYOND

CUSTOM PROFILE COPING - TYPE B-

METAL PANEL 1-

ALUMINUM FRAMED STOREFRONT, TYP.

BUILDING SIGN WITH BACK— LIGHTING BY OTHER PROVIDE BLOCKING AND ELECTRIC —————POWER-

MASONRY VENEER 1 - PROJECTING

HEADERS, TYP.

ALUMINUM FRAMED

STOREFRONT, TYP.

MASONRY VENEER 1-

CAST STONE SILLS AT ALL PUNCHED MASONRY

OPENINGS, TYP.-

MASONRY VENEER 1-

MASONRY VENEER 2-

ALUMINUM FRAMED

CURTAIN WALL-

—CUSTOM PROFILE COPING - TYPE B

-UP DOWN LIGHT, TYP.

3 A523



MILWAUKEE | MADISON | TUCSON | CHICAGO

## **HURON BUILDING**

511 NORTH BROADWAY MILWAUKEE, WISCONSIN 53202 OWNER: J. JEFFERS & COMPANY 225 EAST MICHIGAN STREET, SUITE 300 MILWAUKEE, WISCONSIN 53202

PROJECT NUMBER

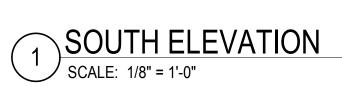
ISSUED FOR: PLAN REVIEW	04-18-19
REVISION FOR:  NO. DESCRIPTION	DATE

DRAWN BY CHECKED BY

Author

Checker

BUILDING **ELEVATIONS** 



62'-0"

**A403** 

SEE SPECIFICATION FOR MASONRY AND METAL PANEL TYPES INDICATED. FOR WINDOW TYPES / ASSEMBLIES, SEE SHEETS A405, A406, A407, & A408.

3 A525

WW WINDOW TYPE / ASSEMBLY SYMBOL.

METAL PANEL 2-

ARCHITECTS

MILWAUKEE | MADISON | TUCSON | CHICAGO

## **HURON BUILDING**

511 NORTH BROADWAY MILWAUKEE, WISCONSIN 53202 OWNER:

J. JEFFERS & COMPANY 225 EAST MICHIGAN STREET, SUITE 300 MILWAUKEE, WISCONSIN 53202

172738.00

PROJECT NUMBER

PREFINISHED COPING, TYPE D

-CUSTOM PROFILE

COPING, TYPE B

-ALUMINUM FRAMED STOREFRONT, TYP. ISSUED FOR: 04-18-19 PLAN REVIEW **REVISION FOR:** DATE NO. DESCRIPTION
1 Addendum 02

-METAL PANEL 1 11TH FLOOR 207' - 0" -CAST STONE SILL 10TH FLOOR 195' - 0" -MASONRY VENEER 1 -METAL PANEL 1 -- MASONRY VENEER 2 -ALUMINUM FRAMED 6TH FLOOR 147' - 0" METAL PANEL 1 DRAWN BY Author

CHECKED BY

BUILDING

-REVEAL COURSE, TYP.

MACKIE 102' - 3"

PARKING

101' - 9"

LOBBY (BROADWAY)

101' - 7"ARKING ALLEY

IBC GRADE PLANE

101' - 0"

100' - 2"

-MASONRY VENEER 2

ELEVATIONS

1 WEST ELEVATION
SCALE: 1/8" = 1'-0"

ALUMINUM FRAMED STOREFRONT, TYP.-

PREFINISHED COPING, TYPE D-

METAL PANEL 2

MECH LOUVER, TYP —CAST-STONE SILL -ALUMINUM FRAMED CURTAIN WALL

GLASS SECTIONAL **GARAGE DOOR** 

4501 A501

—ALUMINUM FRAMED

STOREFRONT, TYP.

---METAL PANEL 3 TRIM

THIS STOREFRONT DEPRESSED

FROM EXTERIOR WALL, SEE PLANS

PRECAST CONCRETE WALL

PANEL, TYP.