

Certificate of Appropriateness

Milwaukee Historic Preservation Commission/200 E. Wells Street/Milwaukee, WI 53202/phone 414-286-5712/fax 414-286-3004

LIVING WITH HISTORY

Property	213 S. 2ND ST.	S. 2 nd Street HD					
Description of work	Reconstruct/repair w	ood storefront per attached documentation. Replace windows with new					
	wood windows per conditions. Selectively repoint building per conditions.						
Date issued	4/24/2019	PTS ID 114735 COA: storefront and windows					

In accordance with the provisions of Section 320-21 (11) and (12) of the Milwaukee Code of Ordinances, the Milwaukee Historic Preservation Commission has issued a certificate of appropriateness for the work listed above. The work was found to be consistent with preservation guidelines. The following conditions apply to this certificate of appropriateness:

Replacement windows will be all wood both inside and out. No vinyl, vinyl-clad, aluminum, aluminum-clad or fiberglass windows are permitted. New glass size must match the original glass size. Muntin profiles, sash heights, and top radius must match originals. The applicant may be intending to use Pella products; the only acceptable product line from Pella is the Architect Series.

New mortar must match the original mortar in terms of color, texture, grain size, joint width, and joint finish/profile. The compressive strength of the repointing mortar shall be equal or less than the compressive strength of the original mortar and surrounding brick or stone. The replacement mortar shall contain approximately the same ingredient proportions of the original mortar. Mortar that is too hard is subject to premature failure and could damage the masonry. See the city's books *As Good As New* or *Good for Business*, Masonry Chapters, for more information. In most cases, this means a lime mortar with natural hydraulic cement rather than Portland cement. No joint of a width less than 3/8" may be cleaned of damaged/decomposed mortar with power disc grinders. No over-cutting of the joints is permitted. Remove decomposed mortar back into the wall 2.5 times the height of the joint before repointing.

New brick must match as closely as possible the color texture, size, and finish of the original brick.

A sample panel of brick and mortar must be reviewed and approved by HPC staff prior to general installation of the material. UNDER NO CIRCUMSTANCES SHALL UNPAINTED MASONRY BE PAINTED, BE GIVEN A WATERPROOFING TREATMENT, OR CLEANED BY


ABRASIVE MEANS; THIS STATEMENT SUPERSEDES ANY OTHER WORDING IN THIS DOCUMENT INDICATING THE CONTRARY.

All work must be done in a craftsman-like manner, and must be completed within one year of the date this certificate was issued. Staff must approve any changes or additions to this certificate before work begins. Work that is not completed in accordance with this certificate may be subject to correction orders or citations. If you require technical assistance, please contact Tim Askin of the Historic Preservation staff as follows: Phone: (414) 286-5712 E-mail: Tim.Askin@milwaukee.gov.


If permits are required, you are responsible for obtaining them from the Milwaukee Development Center. If you have questions about permit requirements, please consult the Development Center's web site, <u>www.milwaukee.gov/build</u>, or call (414) 286-8210.


Im ans

Copies to: Development Center, Ald. Jose Perez, Contractor



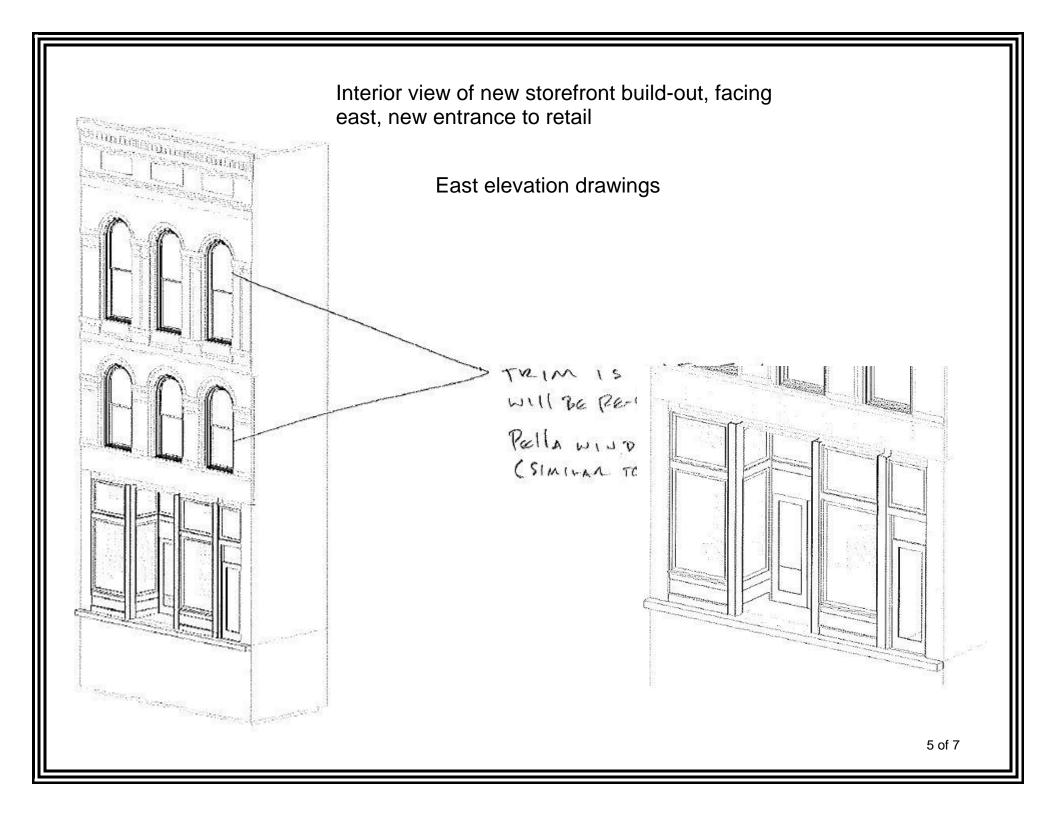
City of Milwaukee Historic Preservation Staff

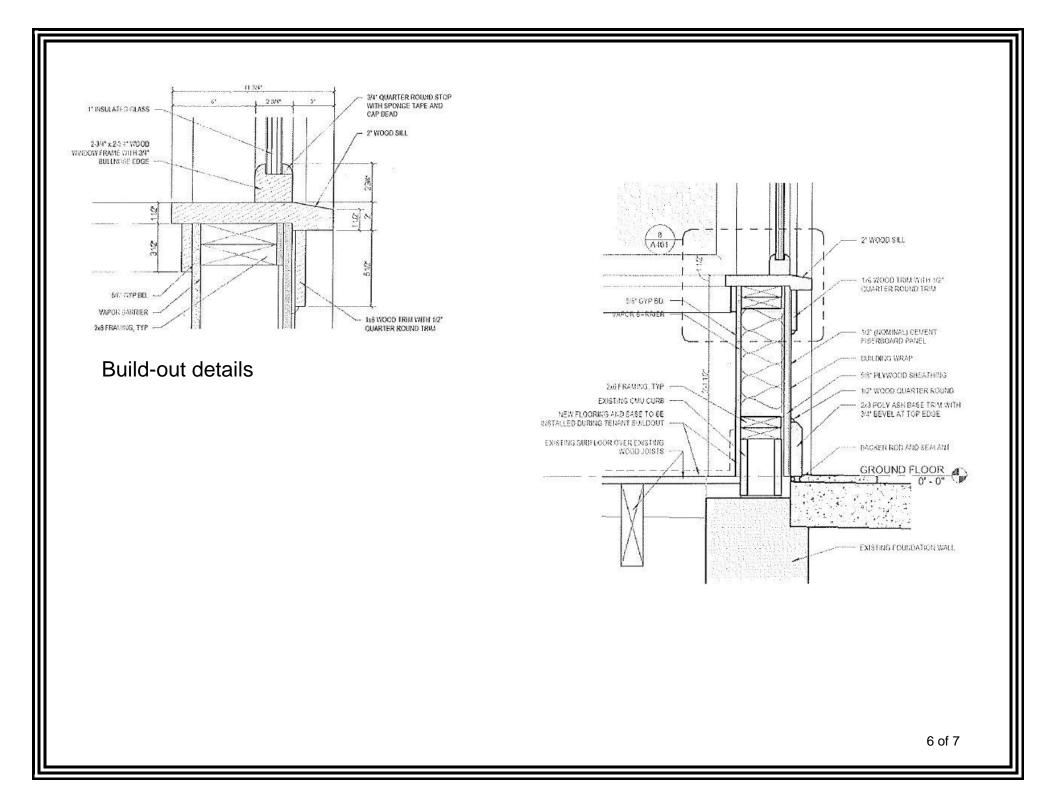




Interior views of new storefront build-out, facing east, new entrance to retail







						1	1
Property name Masci	tation & FrankSi	urth Hardware		NPS Pi	roject Number		
Property address 213	-15 S. 2nd Stre	eer Nilwankee	Milw	lukee	.WI	53204	-
5. Detailed descripti Number tems consec	on of rehabilitation v	vork. Use this page to assence a	ill work or create a comparab interior, additiona, site work,	le format with this landscaping, and	s information. I new construction	7.	
Number 1	Feature Bast	açade Brick	D	ate of Feature	1358		
Describe existing fea	ture and its condition	n .					
The east laca tuck-pointing		d pating over the	cream city bri	ch. There	will be	some mlj	ndz
					••		
	4	Artista gunta a			-		
Robert and and	· ·		Traving Himbon				
Photo numbers 1-2 Describe work and In	mact on feature		Brawing numbers		محمد معرفية المراجع المحادث	<u> </u>	T
	ing will dist	ch existing merta) e brick work.	r lines (width)	and color	with car	e being	
				1			-
r		la management and the second sec					+
Number 2	Feature Morth	Pacade Brick	Da	te of Feature	1366		1
		1					
						н А	
		· · · · · ·			s ki te Si s		dere gehaben in dere sind der eine einen einen eine der eine der eine der
			Drawing nombers	a de la companya de l	5 6 6		and the second
Describe work and im		n existing Mortar		and colo			a a construction a construction de la construction de la construction de la construction de la construction de La construction de la construction de La construction de la construction de
Describe work and im		n existing Westar		and colo			and a subsection of the subsec
Describe work and im		n existing mostar		and colo			And a group of the second s
Describe work and im		n sisting wortar			р. С.		New Property Control of Control o
Describe work and im		n existing Murtar		and color	ε. 		na n
Describe work and im The suck-point	iby will mate		lings (width)	and color			
Describe work and im The Euck-polat Number 3	iby will mate	cade Sripk	lings (width)				Verbeilen wirden werden anderen anderen verbeilen beiten werden werden werden auf der eine Verbeilen werden anderen verbeilen werden ander
Describe work and im The Euck-point Number 3 Describe existing feat The west facad	ing will mate Feature <u>West</u> Fe are and its condition & which was f	cade Sripk	lines (width)	te of Feature	<u>185%</u> on gaïage	e white ginel wi	
Describe work and im The Euck-point Number 3 Describe existing feat The west facad	ing will mate Feature <u>West</u> Fe are and its condition & which was f	code Srick	lines (width)	te of Feature	<u>185%</u> on gaïage	e white ginel wi	
Describe work and im The Euck-point Number 3 Describe existing feat The west facad	ing will mate Feature <u>West</u> Fe are and its condition & which was f	code Srick	lines (width)	te of Feature	<u>185%</u> on gaïage	e white ginel wi	
Describe work and im The suck-point Number 3 Describe existing feat The west facad removed due to and doctway.	ing will mate Feature <u>West</u> Fe are and its condition & which was f	code Srick	lines (width)	te of Feature	<u>185%</u> on gaïage	e white ginel wi	
Describe work and imp The suck-point Number 3 Describe existing feat The west facad rescribe existing feat the west facad rescribe work and imp Describe work and imp	ing will mate Feature <u>Most Fa</u> re and its condition a which was g deterioratic	wartially covered Martially covered n and subsequent	lines (width)	te of Feature ເວກຣະນັບດະນີ ຜູ້ຮູ້, ພັດກິວຢ	<u>1868</u> on gafage aled orig	ginal ⊬i	hclà
Number 3 Describe existing features The west faced due to and doctway.	ing will mate Feature <u>Most Fa</u> re and its condition a which was g deterioratic pact on feature t side will f	code Srick	lines (width)	te of Feature ເວກຣະນັບດະນີ ຜູ້ຮູ້, ພັດກິວຢ	<u>1868</u> on gafage aled orig	ginal ⊬i	hclà

National Park Service Application, rehabilitation description of East façade