

### Certificate of Appropriateness

Milwaukee Historic Preservation Commission/200 E. Wells Street/Milwaukee, WI 53202/phone 414-286-5712/fax 414-286-3004

Property

1025 N. OLD WORLD THIRD ST. Old World Third Street Historic District

**Description of work** The building at 1023-1025 North Old World Third had until recently been occupied by two

businesses, Evolution and Brass Alley. Only one business, TRIO, will occupy the building

now. TRIO wants to reface the signage of the former occupants but keep the signs at the same locations. One sign will be projecting, one will be flat on the building and one will be added to

the door. The small projecting sign adjacent to the alley will be eliminated.

Date issued

12/7/2018 PTS ID 114669 COA New signage for TRIO

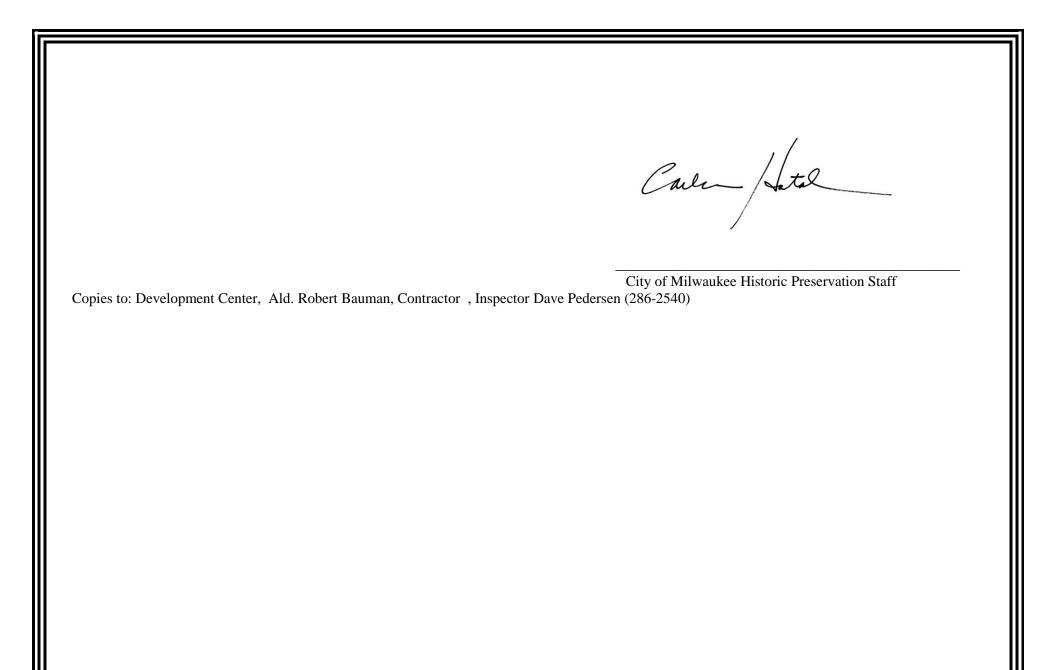
In accordance with the provisions of Section 320-21 (11) and (12) of the Milwaukee Code of Ordinances, the Milwaukee Historic Preservation Commission has issued a certificate of appropriateness for the work listed above. The work was found to be consistent with preservation guidelines. The following conditions apply to this certificate of appropriateness:

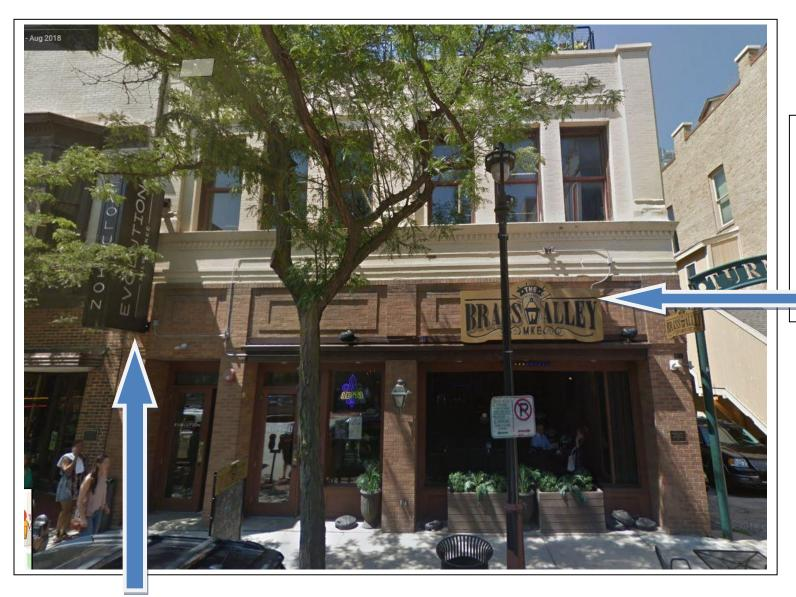
The new signs are simple in design and appropriate for the district.

# The sign that will be flat against the building will be reduced in size to fit in the sign band.

All work must be done in a craftsman-like manner, and must be completed within one year of the date this certificate was issued. Staff must approve any changes or additions to this certificate before work begins. Work that is not completed in accordance with this certificate may be subject to correction orders or citations. If you require technical assistance, please contact Carlen Hatala of the Historic Preservation staff as follows: Phone: (414) 286-5722 Fax: (414) 286-5722 E-mail: chatal@milwaukee.gov.

If permits are required, you are responsible for obtaining them from the Milwaukee Development Center. If you have questions about permit requirements, please consult the Development Center's web site, <a href="https://www.milwaukee.gov/build">www.milwaukee.gov/build</a>, or call (414) 286-8210.





This sign will stay but reduced in size to fit sign zone.

Vertical sign will be refaced but stay in same location.



EXISTING N. ELEVATION - NTS



### SignEffectz,Inc ..

#### www.signeffectz.com

1827 W. GLENDALE AVE. MILWAJIKEE, WI 53209 PH: 414.264:5504 FR: 414.264:5564



#### Project:

TRIO - Formally Brass Alley

#### Description:

Reface Existing:
(3) Add vinyl tagline to existing window vinyl graphics
(1) S/F Main ID Sign (Brass Alley)
(1) D/F Main ID Sign (Evolution)

#### Project Location:

1029 N Old World 3rd St Milwaukee, WI 53203

#### Billing Location:

1029 N Old World 3rd St Milwaukee, WI 53203

#### .....................................

Sales Rep: MD Design: AAE Date: 11/14/18

#### Disclaimer:

THE SEAR ORDERAL LESSON CHEATED BY SIGN DYFOUTZ, THE SUBMITTED LESSON PROTECTED UNDER CONTINUES LUNG OF THE UNRED STUTES COUL YOU ARRIVER BOT ONLY PROTECTION HOUSEY OF SHARE DIRECTLY OR DESCRIPTION OF THE PROFECTION OF THE PROTECTION OF THE PROFECTION WITHOUT THE WRITTEN CONSIST OF SIGN EFFECTZ.

THIS SIGN IS INTENDED TO BE INSTALLED IN ACCORDANCE WITH THE NECESSERVENTS OF ANTICLE 600 OF THE NEC AND/OR OTHER APPLICABLE LECAL CODES. THIS INCLUDES PROPER GROUNDING AND ROYAUMS OF THE SIGN.

#### Notes

Refer to Existing Route files to dial in final face shapes

#### REVISIONS:

Rev A	By	Date
Rov B	By +	Date
Rev C -	By -	Date
Rev D	By :	Date
Rev E	8 <sub>1</sub>	Date
Plan F	8v	Date

Scale: 1/2" = 1' - 0" Original Page Size: 11" x 17"

21589134 P\_03 INS-PRRU NO. DESIGN PG REV NO.

PRODUCTION PKG NO.

11308 ESTIMATE NO.

### Reface Existing 3-Faced Evolution Sign (3) Faces Req'd 1/2" = 1' - 0" Scale

Fabricate and Install (3) FaceS to Existing Flag Sign of Brass Alley.

We will perimeter cut the old face oil the sign and fasten new face to existing sign body.

Face: .125" Routed Alum Backer: #7328 White Acrylic Copy: routed 3/4" thk Clr Acrylic push-thru "TRIO" Vinyl: None Illuminazion: Existing internal LED illumination Power: Existing 120/277V 60W Power Supplies Finish: MP Satin Black

Refer to Route Files to Dial in Final Shapes.









This sign will be shortened to fit within sign zone.

## Add Vinyl Tagline to Existing Vinyl (3) Rag'd 1/2" = 1' - 0" Scale


Add tag line reading "RESTAURANT..NIGHTLIFE" W/ Square elements to be placed below (3) existing "TRIO" window graphics. Apply to 1st surface of windows. Cut graphic with part of "TRIO" for easy alignment in field.

\*Wet Application is troublesome in cold weather - may be best to dry apply vinyl tag lines.

All Tag lines to be proportional to existing vinyl. Verify dimensions of previously cut vinyl in shop prior to creating vinyl graphics.







Projecting sign to be removed. Cabinet sign to be reduced in size to fit sign zone.