

COMBINED SEW PER CITY REQUI EX. 60" MIS INV: -15.10 52.4 L.F. of 8" STORM @ 12" W INV:1.81 6" INV: 1.81 (L TRAPPED AND SUMPED 12" STORM INV: 1.89 EX. $24'' = -0.69\pm$ UTILITY CROSSING -19.8 L.F. of 12" STORM @ 0.25% 6" W INV:0.30 STORM 11 RIM:7.39 24 ECSTORM FX MH (MH10) EX. 24" N INV: -0.60± EX. 24" S INV: -0.60± 12" W INV:-0.22 8" E INV:3.00 12" W INV:-0.50 SOQ © BIO 10 STORM 10 SW IE -0.07 18.7 IF -0.87 .9 L.F. of 12" STORM @ 3.03%-RIM:6.63-STORM TD1 12" E INV:0.65 F. of 6" SAN @ 1.04%-12" E INV:1.94 **RIM:7.52** ': 1.94 (UNDERDRAIN) f 12" STORM @ 8.60% PED AND SUMPED (I) NV: -17.33± M INV: 1.19 **CROSSING** /: -17.32± -SOSSING INV: 0.47 A RD2 V:3.40

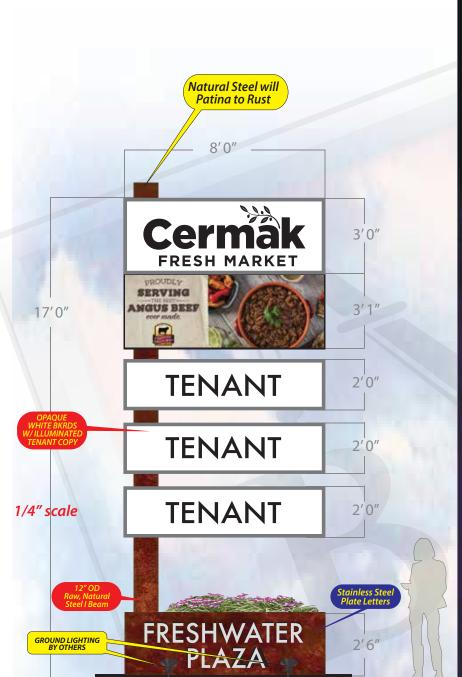





2500 South 170th Street New Berlin, Wisconsin 53151 Proudly Made In the USA! wire bauersignusa.com voice 262.784.0500 fax 262.784.6675

SAVED AS Freshwater Plaza SALES REP Bob Hacker

LOCATION Milwaukee Wi DATE 7 Nov 17 REVISION 4 Apr 18 13 June 18 21 June 18 26 June 18







Freshwater Plaza monument signage SIGN B

SPECIFICATIONS

FABRICATE AND INSTALL 2 SIDED INTERNALLY ILLUMINATED MONUMENT SIGNAGE WITH ELECTRONIC MESSAGE CENTER

SIGN TO BE TYPE A

- CABINETS TO BE EXTRUDED ALUMINUM WITH 2.25" RETAINERS PAINTED METALLIC SILVER
- FACES TO BE .125 ALUM GAUGE PAINTED WHITE WITH ROUTED TENTENT COPY BACKED WITH II I UMINATO PANELS
- ILLUMINATED WITH WHITE LEDs
- **POWERED** WITH APPROPRIATE LOAD POWER SUPPLIES
- MESSAGE CENTER TO BE FULL COLOR 16mm 60 x 150 MATRIX RGB ELECTRONIC
- POLE TO BE 12" NATURAL STEEL I-BEAM, WILL PATINA TO RUST WITH EXPOSURE
- BASE TO BE NATURAL STEEL SHEET, WILL PATINA TO RUST WITH EXPOSURE

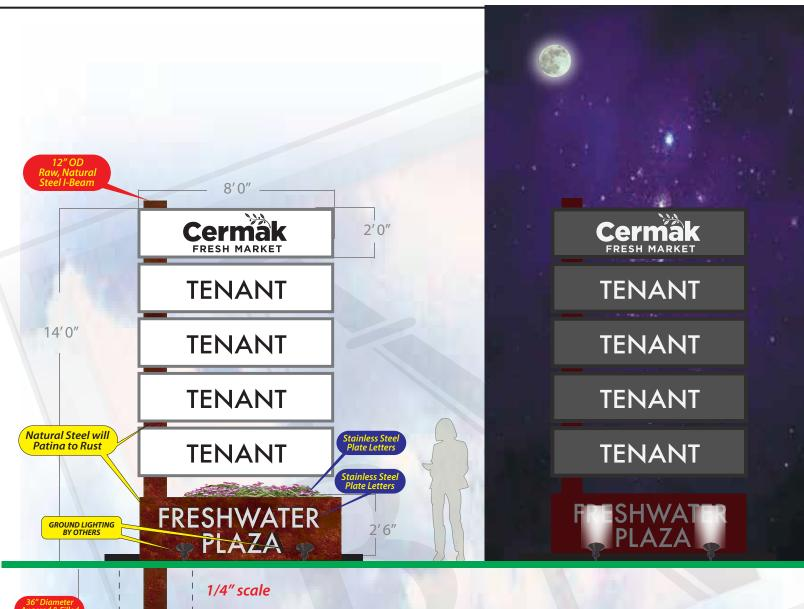


PPROVAL / DATE

2500 South 170th Street New Berlin, Wisconsin 53151 Proudly Made In the USA! wire bauersignusa.com voice 262.784.0500 fax 262.784.6675

SAVED AS Freshwater Plaza SALES REP Bob Hacker

LOCATION Milwaukee Wi DATE 7 Nov 17 REVISION 4 Apr 18 13 June 18 21 June 18



3'0"

8'0"

Freshwater Plaza monument signage SIGN C

SPECIFICATIONS

FABRICATE AND INSTALL 2 SIDED INTERNALLY ILLUMINATED MONUMENT SIGNAGE WITH ELECTRONIC MESSAGE CENTER

SIGN TO BE TYPE A

- CABINETS TO BE EXTRUDED ALUMINUM WITH 2.25" RETAINERS
 PAINTED METALLIC SILVER
- FACES TO BE .125 ALUM GAUGE PAINTED WHITE WITH ROUTED TENANT COPY BACKED WITH ILLUMINATD PANELS
- ILLUMINATED WITH WHITE LEDS
- **POWERED** WITH APPROPRIATE LOAD POWER SUPPLIES
- POLE TO BE 12" NATURAL STEEL I-BEAM, WILL PATINA TO RUST WITH EXPOSURE
- BASE TO BE NATURAL STEEL SHEET, WILL PATINA TO RUST WITH EXPOSURE





PPROVAL / DATE

