Port of Milwaukee

2018 Budget Overview
Finance & Personnel Committee
October 17, 2016

Community Goals and Objectives

Increasing investment and economic vitality throughout the city.

- Provide land for businesses.
- Stimulate trade and business.

Community Goals and Objectives

Measure	2016	2017	2018
	Actual	Planned	Planned
Percentage of total expenses covered by revenues.	100%	100%	100%
Port related job growth.	624 (direct)	624 (direct)	624 (direct)
	732 (indirect)	732 (indirect)	732 (indirect)

2018 Budget Overview

	2017 ADOPTED BUDGET	2018 PROPOSED BUDGET	DIFFERENCE (amount, %)
FTEs - O&M	20.5	19.0	-1.5 (-7.32%)
FTEs - Other			
Salaries & Wages	\$1,263,305	\$1,233,000	-\$30,305 (-2.4%)
Fringe Benefits	568,487	567,180	-1,307 (-0.23%)
Operating Expenditures	1,214,000	1,216,000	+2,000 (+0.16%)
Special Funds	2,930,000	2,124,000	-806,000(-27.51%)
TOTAL	\$5,975,792	\$5,140,180	-\$835,612 (-13.98%)

2018 Budget Changes

Overall budget decreased by 14%

- Salaries decreased by 2.4%
 - Port Marketing Manager position eliminated
 - Funding and 0.5 FTE eliminated for Marketing intern
- Special Funds decreased by 27.5%
 - Leasehold Demolition/Facilities Upgrade account does not include new funding for 2018
 - Projects planned for 2017 have been delayed resulting in a substantial balance that can be used for projects in 2018

2018 Capital Projects

- Dockwall and Breakwater Rehabilitation
 - \$200k for ongoing dockwall rehabilitation program
- Rail Track Upgrades
 - \$300k for additional improvements to address safety and service load requirements
- Pier, Berth, and Channel Improvements
 - \$200k for ongoing maintenance and improvements to the heavy lift dock, mooring basin, and outer harbor
 - \$800k, or 80% of total project costs provided by a grant from the State Department of Transportation
 - 2018 funds will be used for structural repairs to the ferry terminal building

2018 Revenue

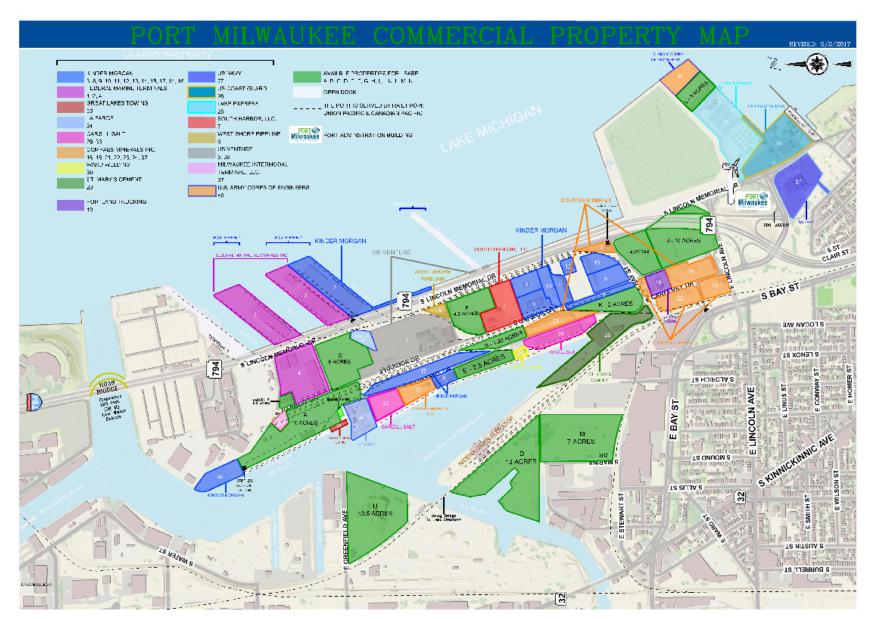
Revenues

- The majority of Port revenues are derived from a combination of facility rentals and the Summerfest lease
- 2018 budgeted revenues total approximately \$5.5 million

Department Presentation

Port Milwaukee 2018 Budget

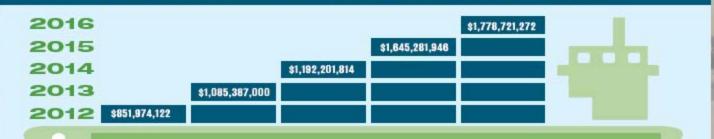










TOTAL VALUE OF SHIPMENTS INCLUDING MERCHANDISE, VALUE ADDED, LABOR, PROFIT AND OVERHEAD




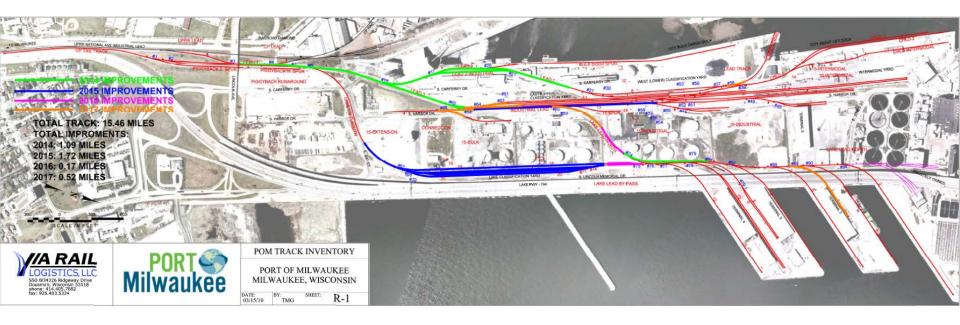
2016 INCREASE: + \$133,439,326


















Lake Lead North





Liquid Cargo Pier













Thank You

