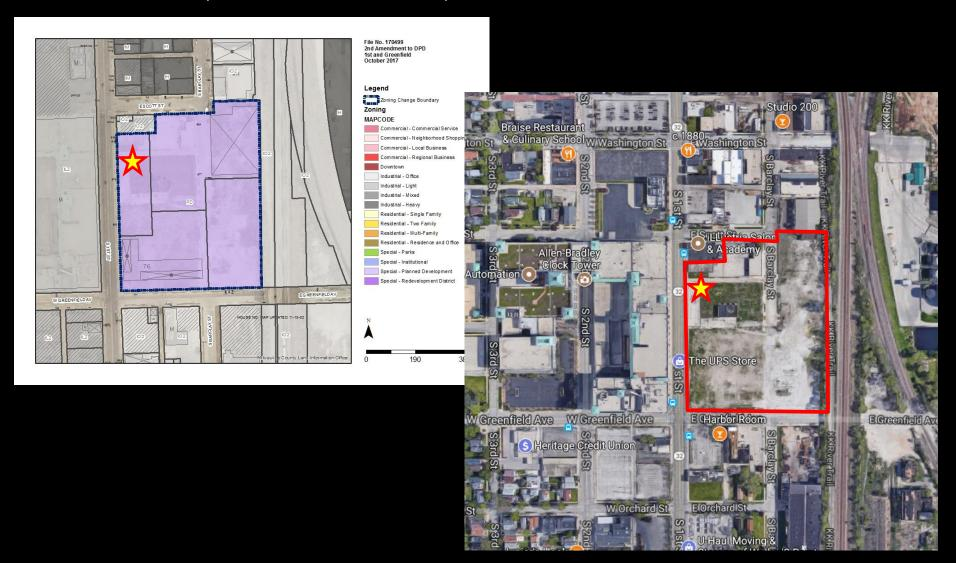
File No. 170499. A substitute ordinance relating to the Second Amendment to the Detailed Planned Development known as 1<sup>st</sup> and Greenfield – Phase 1 to permit Phase 2 development on the north outlot of the development site located on the north side of East Greenfield Avenue, east of South 1<sup>st</sup> Street, in the 12<sup>th</sup> Aldermanic District.



#### File No. 170499. Site Context Photos.



View from East Greenfield and South 1st Street



View from South 1st Street and East Scott Street





View west from South 1st Street

#### Amendment to DPD

### Freshwater Plaza - Phase II Sherwin Williams Paint Store 1278 S 1<sup>st</sup> Street



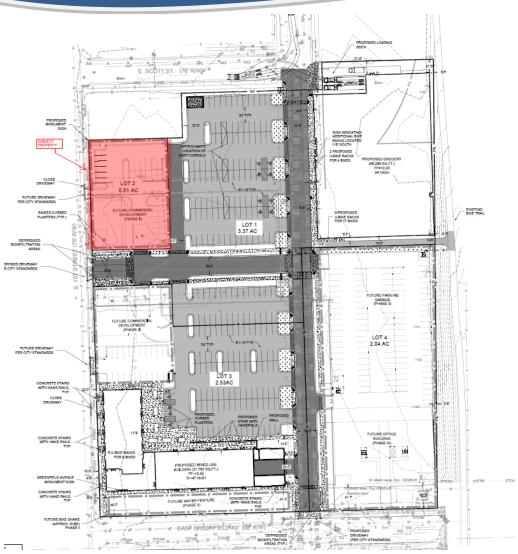


# Site Location Map





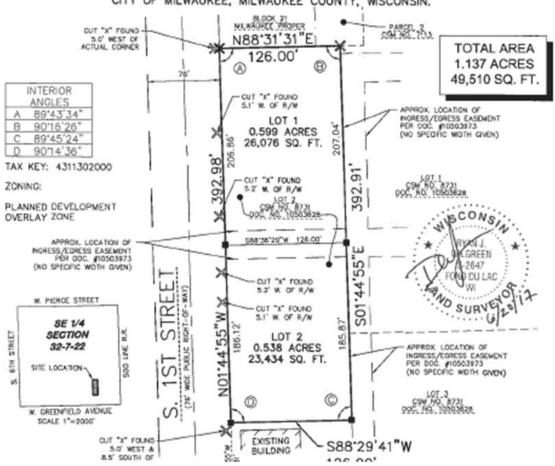
#### Master Site Plan






### Certified Survey Map

LOT 2, CERTIFIED SURVEY MAP NO. 8731, LOCATED IN THE SOUTHEAST 1/4 OF THE SOUTHEAST 1/4 OF SECTION 32, TOWNSHIP 7 NORTH, RANGE 22 EAST, CITY OF MILWAUKEE, MILWAUKEE COUNTY, WISCONSIN.





#### Site Photos







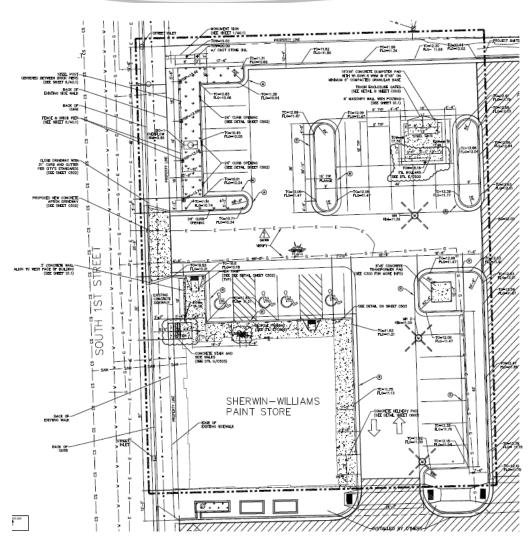
#### Site Photos







#### Site Plan



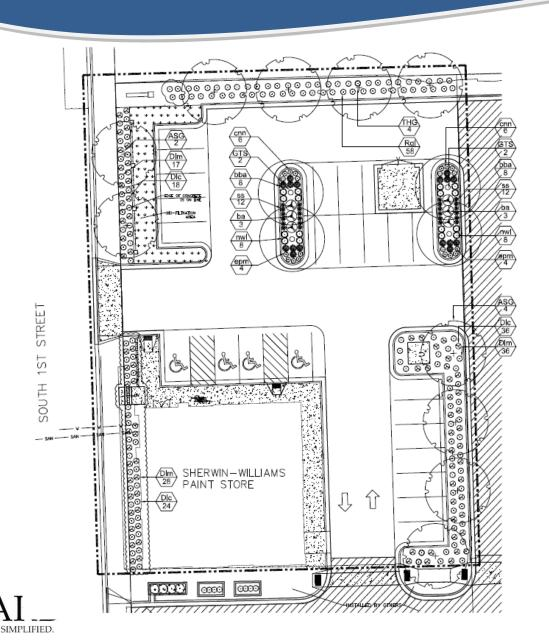


- SEE ARDHTECTURAL PLANS FOR WATER, SANITARY, AND SEWER LI LOCATIONS, SAS AND FLECTRIC METER LOCATIONS.
- 2. BUILDING PINISHED PLOCE ELEVATION = 11.974"
- TOWYTOP OF WALL
   TOP-TOP OF PER

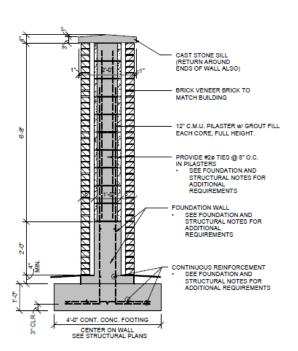


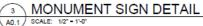


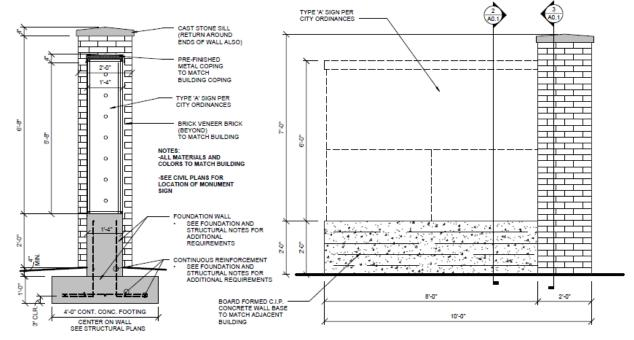
# Landscaping Plan



## Monument Sign Details







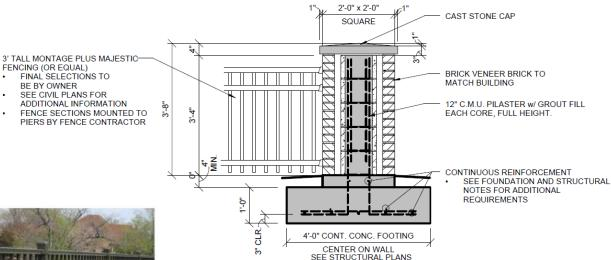
MONUMENT SIGN DETAIL

SCALE: 1/2" - 1'-0"

1 MONUMENT SIGN ELEVATION
A0.1) SCALE: 1/2" - 1'-0"



## Parking Lot Fence Details



SCALE: 1/2" = 1'-0"

PARKING LOT FENCE DETAIL



ORNAMENTAL STEEL FENCE



## Exterior Renderings



3D VIEW



## Exterior Renderings




EXTERIOR FINISH KEY		
(9)	EXPOSED STEEL BEAM (PAINTED) COLOR TO MATCH UNA-CLAD REGAL BLUE'	
8	STANDING SEAM METAL ROOFING MFR MBCI CRAFTSMAN SERIES #SB12 COLOR: MATCH METAL TRIM	
Ó	MASONRY BRICK VENEER MFR: INTERSTATE BRICK COLOR: GOLDEN BUFF	
6	ALUMINUM FRAMED STOREFRONT SYSTEM THERMALLY BROKEN FRAMES W/ 1" LOW-E GLAZING SEE A6 SHEETS FOR SPANDREL LOCATIONS	
(5)	PREFINISHED METAL TRIM MFR: PAC CLAD (OR EQUAL) COLOR: MATCH #SW 6166 ECLIPSE	
4	NOT USED	
3	CONCRETE WALL BASE BOARD FORMED CAST IN PLACE SEALED PER SPEC SECTION 04 20 00	
2	PREFINISHED METAL WALL PANEL SYSTEM MFR: FIRESTONE DELTA CFP-12F COLOR TO BE UNACLAD ' REGAL BLUE'	
1	PREFINISHED METAL WALL PANEL SYSTEM MFR: FIRESTONE DELTA CFP-12 COLOR TO BE UNACLAD "CITYSCAPE"	

#### NORTH ELEVATION





## Exterior Renderings



SOUTH ELEVATION





EAST ELEVATION

#### **Exterior Finishes**















CITYSCAPE SR



## Building Signage

SHERWIN -WILLIAMS - 2005 Graphics

3 sets of ILLUMINATED LETTERS with 18" CTE ICON • 18" / 14/12"

#1814 Milwaukee, WI - New Store

SQUARE FOOTAGE • Logo: 1.2 Letters: 25.50 TOTAL: 26.70 sq. ft.

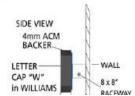
CUSTOM - BLUE ALUMINUM BACKER 2'- 0" x 19'- 5" = 39 square feet

PLEASE NOTE: PLACEMENT and SIZE of GRAPHICS on the ELEVATIONS are for SKETCH PURPOSE ONLY





2'-0" x 19'-5" ALUMINUM BACKER PANELS









#### WINDOW SWATCH GRAPHICS - 84" HIGH





WEST ELEVATION



## Questions?



