Existing facade to be renovated

Eyebrow to be removed

Walk up window location



Existing Streetscape (Eastside of Downer Ave)

Existing Parking Lot to be ~ converted to patio

Drive thru canopy to be removed

Remove existing pole and sign



Existing Site Aerial









Streetscape Westside of Downer








Streetscape Northside of Park St.



Existing Site Aerial




Streetscape Southside of Park St.

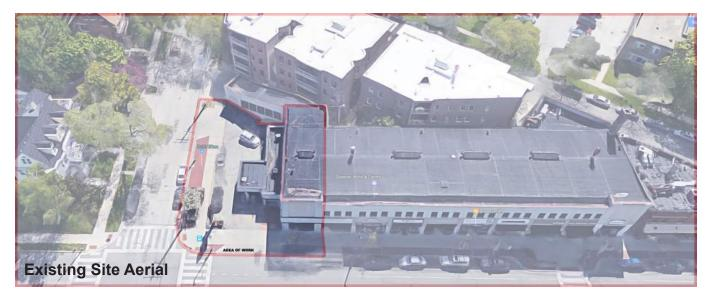


Edge of site































STONE CREEK COFFEE





Site Plan / Floor Plan

1/16" = 1'-0"







Park St Elevation

3/32" = 1'-0"

NOTE: All building heights and roof lines to remain unchanged,









Edison String Lights



Step Lights



Board Formed Concrete (bottom half) Cedar Wood (top half)



Painted Brick (color representative)



Metal and Window/Door Finish Color



