

GROTH DESIGN GROUP

Streetscape Westside of Downer

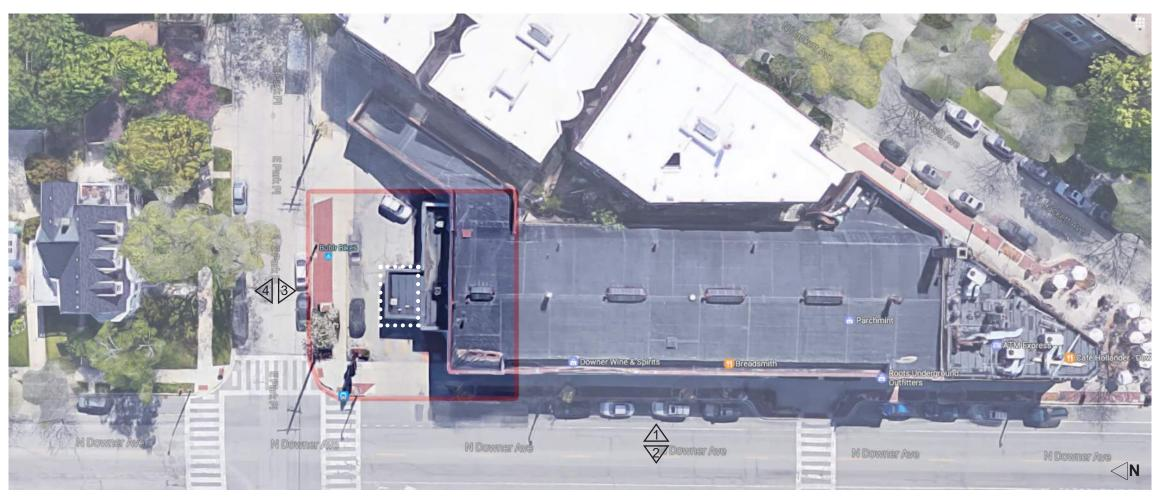








Streetscape Northside of Park St.



Existing Site Aerial




Streetscape Southside of Park St.



Edge of site







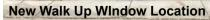
















Existing Building Photos





View 3



Looking Northeast

EXTERIOR PERSPECTIVES - SEE ELEVATIONS FOR MORE DETAILS







1/16" = 1'-0"





Park St Elevation

3/32" = 1'-0"

NOTE: All building heights and roof lines to remain unchanged,

GROTH DESIGN GROUP

— PAINT EXISTING BRICK - LIGHT BROWN / DARK CREAM COLOR
 NEW METAL COPING TO MATCH EXISTING NEW PAINTED STEEL ENTRY CANOPY. WIDE FLANGE POSTS SUPPORING C-CHANEL STRUCTURE WITH PREFINISHED CORRUGATED METAL ROOFING. ALL TO BE FINSHED DARK GREY
 NEW DISTRESSED PAINTED LOGO OVER EXISTING WOOD NEW CONCEALED LED STRIP LIGHTS TO UP WASH LOGO
— NEW STOREFRONT SLIDING SERVICE WINDOW - DARK ANNODIZED BRONZE W/ CLEAR GLASS
NEW CONCRETE COUNTERTOP W/ UNDERMOUNT LED LIGHT STRIP TO ILLUMINATE NEW SIGNAGE NEW WOOD FINISH TO MATCH EXISTING WOOD ABOVE. RUN
HORIZONTALLY. NEW MOSIAC TILE SIGN NEW PREFINISHED METAL SIGN

NEW LED WALL WASH OVER NEW PREFINISHED METAL SIGN ON STAND OFFS

- NEW METAL COPING TO MATCH EXISTING

- NEW PAINT LINE. PAINT TO BE GREY

NEW LED WALL WASH STRIP

NEW PREFINISHED METAL SIGN

NEW PAINTED STEEL ENTRY CANOPY. WIDE FLANGE POSTS SUPPORING C-CHANEL STRUCTURE WITH PREFINISHED CORRUGATED METAL ROOFING. ALL TO BEFINSIHED DARK GREY

NEW PENDANT LIGHT (A)

BOARD FORMED GREY CONCRETE WALL WITH NATURALLY WEATHERED CEDAR WOOD TOP W/ LED STEP LIGHTS

- NEW STOREFRONT WINDOW - DARK ANNODIZED BRONZE W/ CLEAR INSULATED GLASS

NEW ALUMINUM GLASS GARAGE DOORS - DARK ANNODIZED BRONE (X3)







Step Lights



Board Formed Concrete (bottom half) Cedar Wood (top half)

Painted Brick (color representative)



Metal and Window/Door Finish Color



