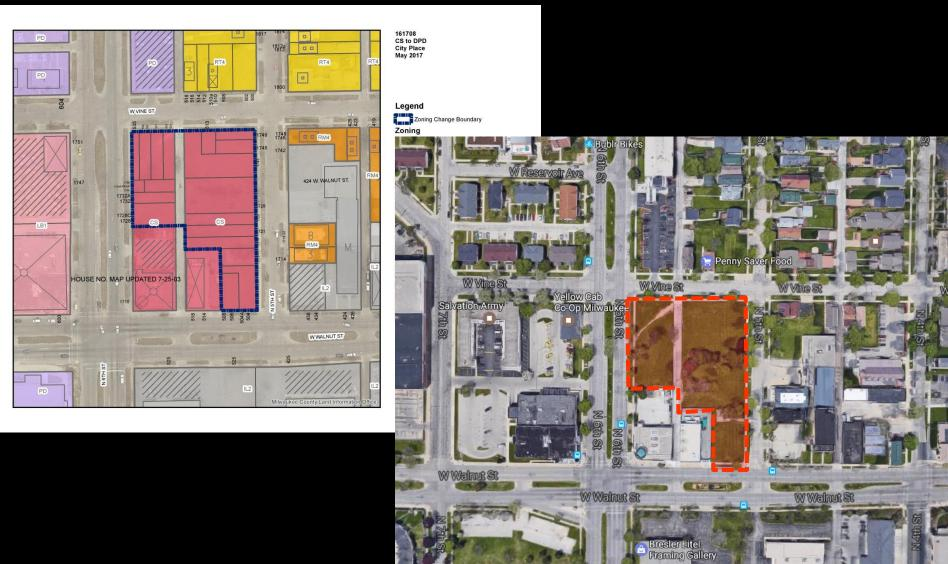

File No. 161708. A substitute ordinance relating to the change in zoning from Commercial Service, CS, to a Detailed Planned Development known as City Place for a multi-family development on land located on the north side of West Walnut Street, west of North 5th Street, in the 6th Aldermanic District.



File No. 161708. Site Context Photos.



View from North 6th and West Vine Streets





View from West Vine and North 5th Streets



View from North 5th and West Walnut Streets

IS IBI II IS IS II IS IS IS II IS IS IS II IS IS IS IS IS IS IS IS

- PROJECT SITE

W Galena S

KORB+ ASSOCIATES ARCHITECTS

43

648 N. Plankinton Ave, Suite 240

Milwaukee, Wisconsin 53203

page 7 of 32 p: 414.273.8230

Vicinity Map



648 N. Plankinton Ave, Suite 240

Milwaukee, Wisconsin 53203

page 8 of 32 p: 414.273.8230

Vicinity Map

Site Images





View South from W. Vine Street and N. 5th Street

View North on N. 6th Street



View Southeast from N. 6th Street and W. Vine Street



View Northwest from W. Walnut Street and N. 5th Street



View North on N. 5th Street



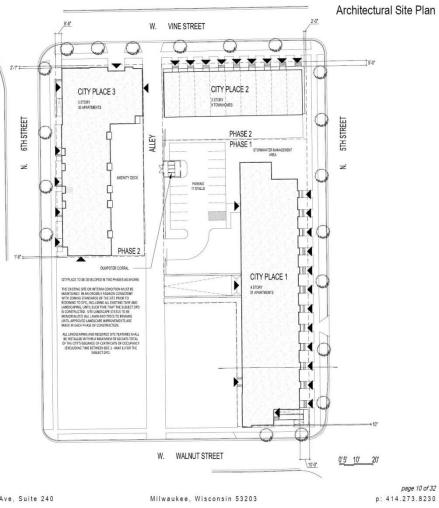
View East on W. Vine Street

KORB+ ASSOCIATES ARCHITECTS

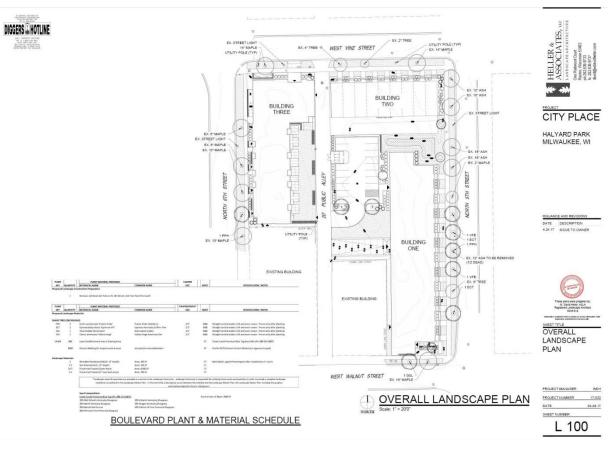
648 N. Plankinton Ave, Suite 240

Milwaukee, Wisconsin 53203


page 9 of 32 p: 414.273.8230



648 N. Plankinton Ave, Suite 240



Landscaping: Overall Landscape Plan

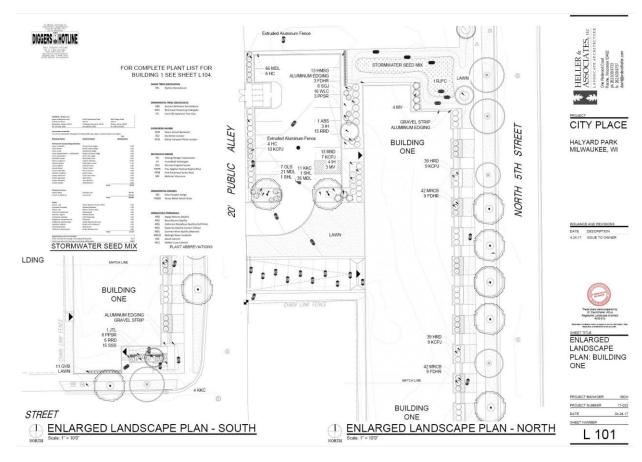


648 N. Plankinton Ave, Suite 240

KORB+ ASSOCIATES ARCHITECTS

Milwaukee, Wisconsin 53203

p: 414.273.8230



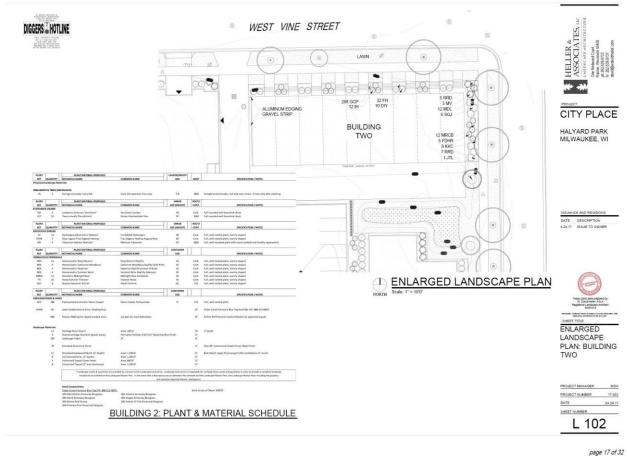
Landscaping: Enlarged Plan - Building ONE

KORB+ ASSOCIATES ARCHITECTS

648 N. Plankinton Ave, Suite 240

Milwaukee, Wisconsin 53203

page 16 of 32 p: 414.273.8230



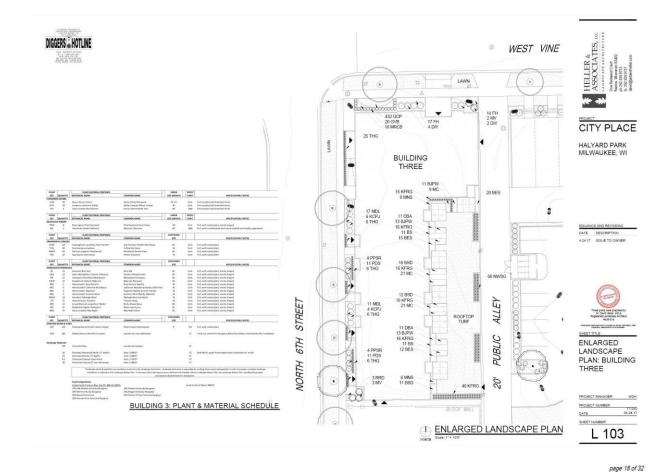
Landscaping: Enlarged Plan - Building TWO

KORB+ ASSOCIATES ARCHITECTS

648 N. Plankinton Ave, Suite 240

Milwaukee, Wisconsin 53203

page 17 of 32 p: 414.273.8230

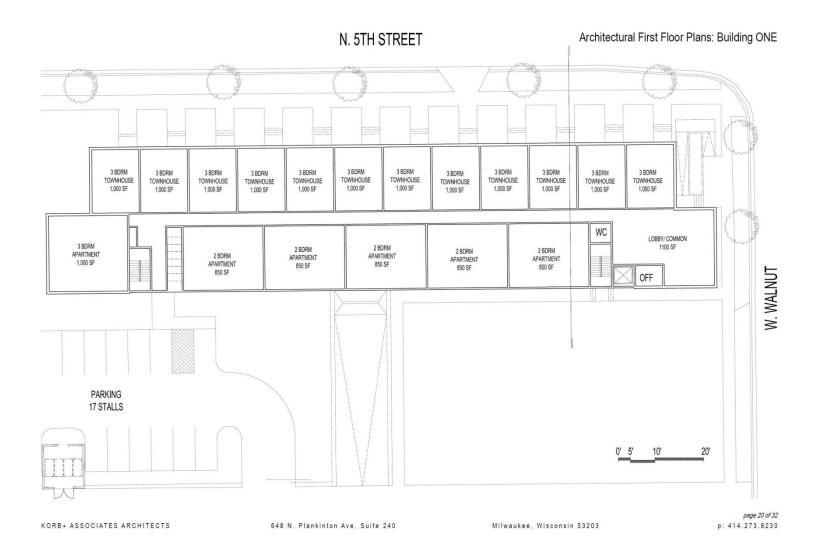




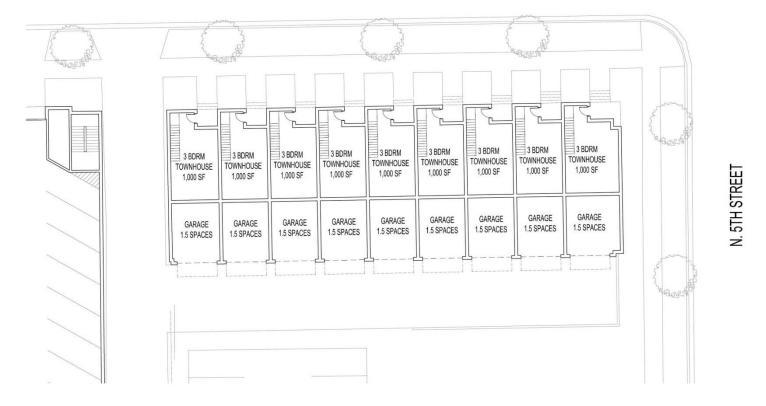
648 N. Plankinton Ave, Suite 240

Milwaukee, Wisconsin 53203

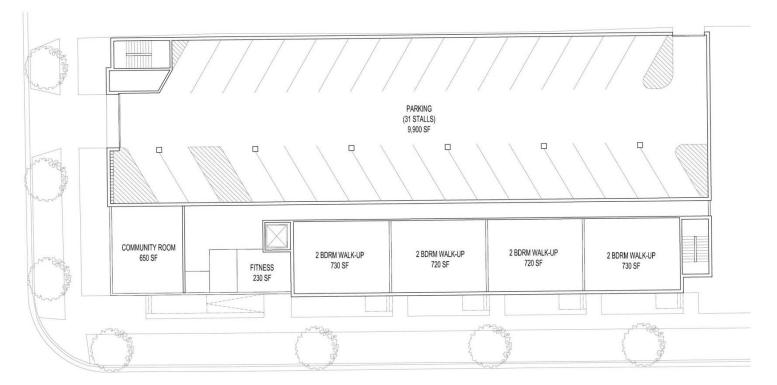
KORB+ ASSOCIATES ARCHITECTS











N. 6TH STREET

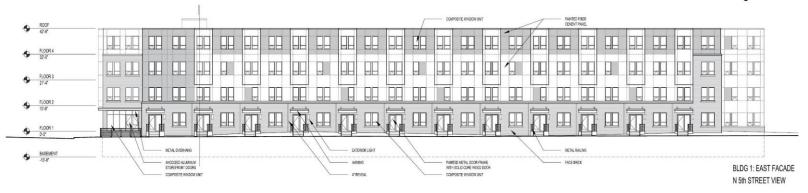
KORB+ ASSOCIATES ARCHITECTS

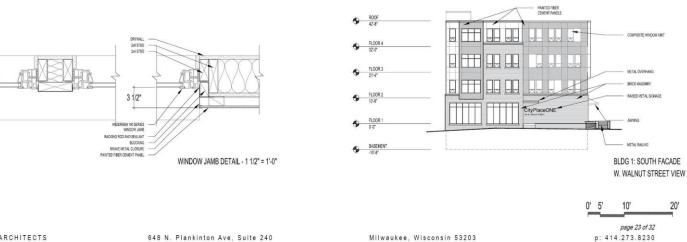
648 N. Plankinton Ave, Suite 240

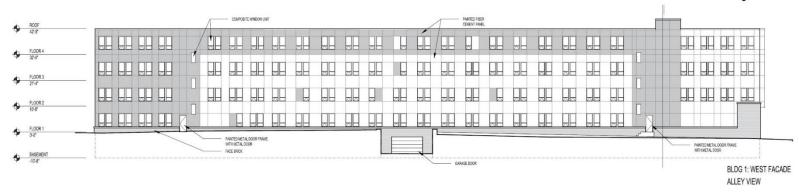
Milwaukee, Wisconsin 53203

page 22 of 32 p: 414.273.8230

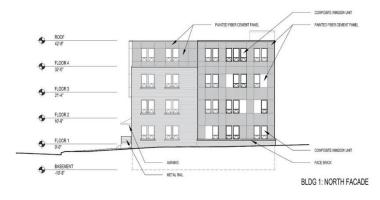
Architectural Elevations: Building ONE











0' 5' 10' 20' page 24 of 32 p: 414.273.8230

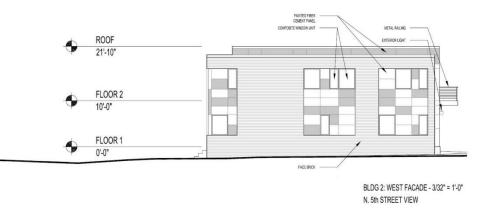
KORB+ ASSOCIATES ARCHITECTS

648 N. Plankinton Ave, Suite 240

Milwaukee, Wisconsin 53203

Architectural Elevations: Building TWO





KORB+ ASSOCIATES ARCHITECTS

648 N. Plankinton Ave, Suite 240

Milwaukee, Wisconsin 53203

page 25 of 32 p: 414.273.8230

Architectural Elevations: Building TWO

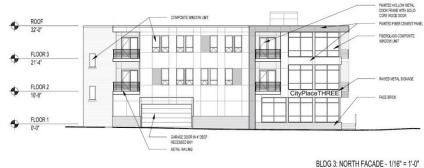




KORB+ ASSOCIATES ARCHITECTS

Architectural Elevations: Building THREE





W. VINE STREET VIEW

KORB+ ASSOCIATES ARCHITECTS

648 N. Plankinton Ave, Suite 240

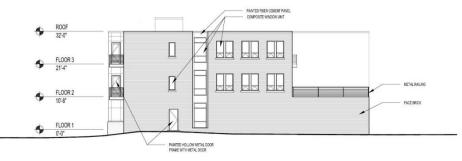
Milwaukee, Wisconsin 53203

page 27 of 32 p: 414.273.8230

Architectural Elevations: Building THREE



ALLEY VIEW



BLDG 3: SOUTH FACADE - 1/16" = 1'-0"

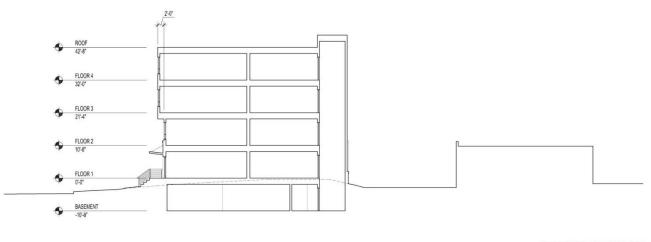
KORB+ ASSOCIATES ARCHITECTS

648 N. Plankinton Ave, Suite 240

Milwaukee, Wisconsin 53203

page 28 of 32 p: 414.273.8230

Architectural Section: Building ONE



BLDG 1: SECTION CUT FACING SOUTH





KORB+ ASSOCIATES ARCHITECTS

648 N. Plankinton Ave, Suite 240

Milwaukee, Wisconsin 53203



648 N. Plankinton Ave, Suite 240

Milwaukee, Wisconsin 53203

page 30 of 32 p: 414.273.8230



648 N. Plankinton Ave, Suite 240

Milwaukee, Wisconsin 53203

page 31 of 32 p: 414.273.8230



648 N. Plankinton Ave, Suite 240

Milwaukee, Wisconsin 53203

page 32 of 32 p: 414.273.8230