PRESERVATION -	Certificate of Appropriateness—Amended ilwaukee Historic Preservation Commission/200 E. Wells Street/Milwaukee, WI 53202/phone 414-286-5712/fax 414-286-3004
Property	1933 N. 2ND ST. Brewers Hill Historic District
Description of work	Applicant has side entrance for which there is no longer a porch or steps. He is under orders from the Department of Neighborhod Services to provide a porch (covered) or stoop (open).
	Applicant will build a stoop with a landing at 4' in height and 3x3' from which will descend sufficient steps to meet code requirements. Design to be as follows with options for finials. <u>Skirting is required</u> and options are shown. Any concrete post must be <u>completely</u> hidden by skirting.
	Skitting.
	(Previously approved design does not meet code.)
Date issued	6/6/2016 (Amended 4/17/2017) PTS ID 111313 COA Build Stoop at side entry
	sions of Section 320-21 (11) and (12) of the Milwaukee Code of Ordinances, the Milwaukee Historic Preservation Commission propriateness for the work listed above. The work was found to be consistent with preservation guidelines. The following ficate of appropriateness:
elements for a period of on resistant wood species for a	nooth and free of knots and must be painted upon completion. Note: when new, bare wood is left exposed to the exterior ly a week or two, the life the of the paint job subsequently applied to it will be decreased. The use of a naturally decay- exterior finish applications is highly recommended but not required. Using western white pine or Ponderosa pine is ''at is wood has no natural decay resistance and can deteriorate in some exterior settings in just a few years.
Design to be as shown with hidden by skirting.	available options for finials and skirting to be amongst those shown. Concrete posts may only be used if <u>completely</u>

IF

All work must be done in a craftsman-like manner, and must be completed within one year of the date this certificate was issued. Staff must approve any changes or additions to this certificate before work begins. Work that is not completed in accordance with this certificate may be subject to correction orders or citations. If you require technical assistance, please contact Tim Askin of the Historic Preservation staff as follows: Phone: (414) 286-5712 E-mail: HPC@milwaukee.gov.

If permits are required, you are responsible for obtaining them from the Milwaukee Development Center. If you have questions about permit requirements, please consult the Development Center's web site, <u>www.milwaukee.gov/build</u>, or call (414) 286-8210.

Im ans

City of Milwaukee Historic Preservation Staff Copies to: Development Center, Ald. Milele Coggs, Contractor, Inspector John Cunningham (286-2538)

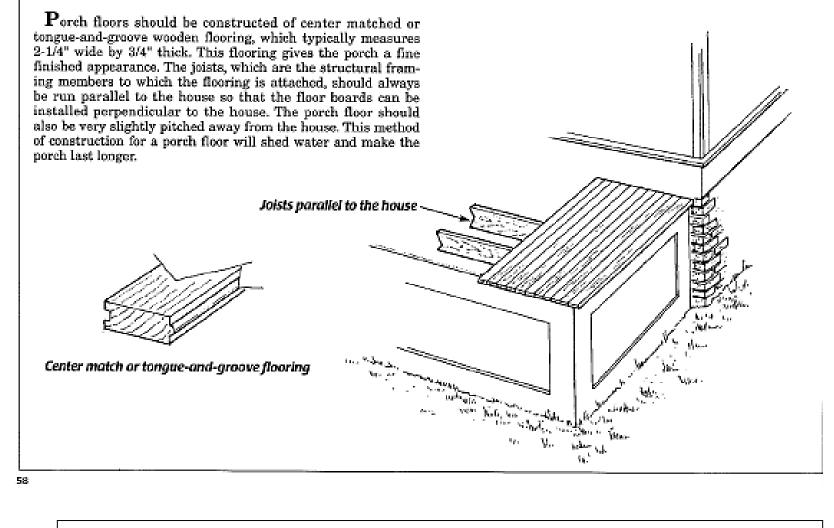


Current conditions showing current stairs that do not meet code.





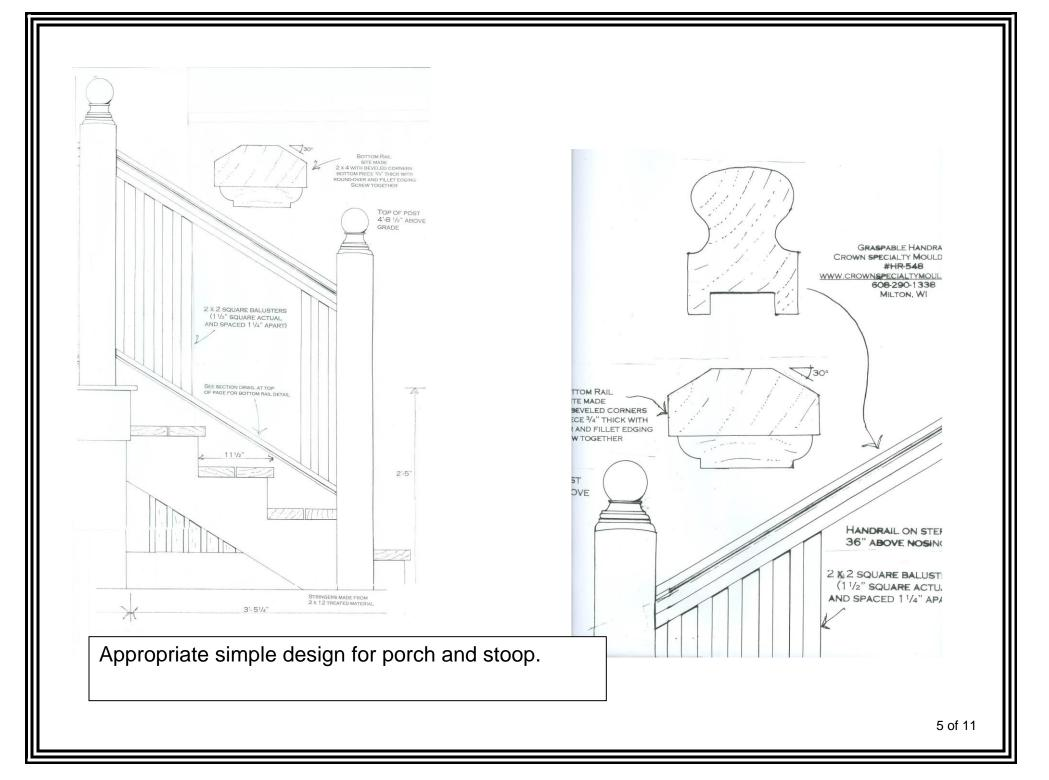
Traditional Porch Floors

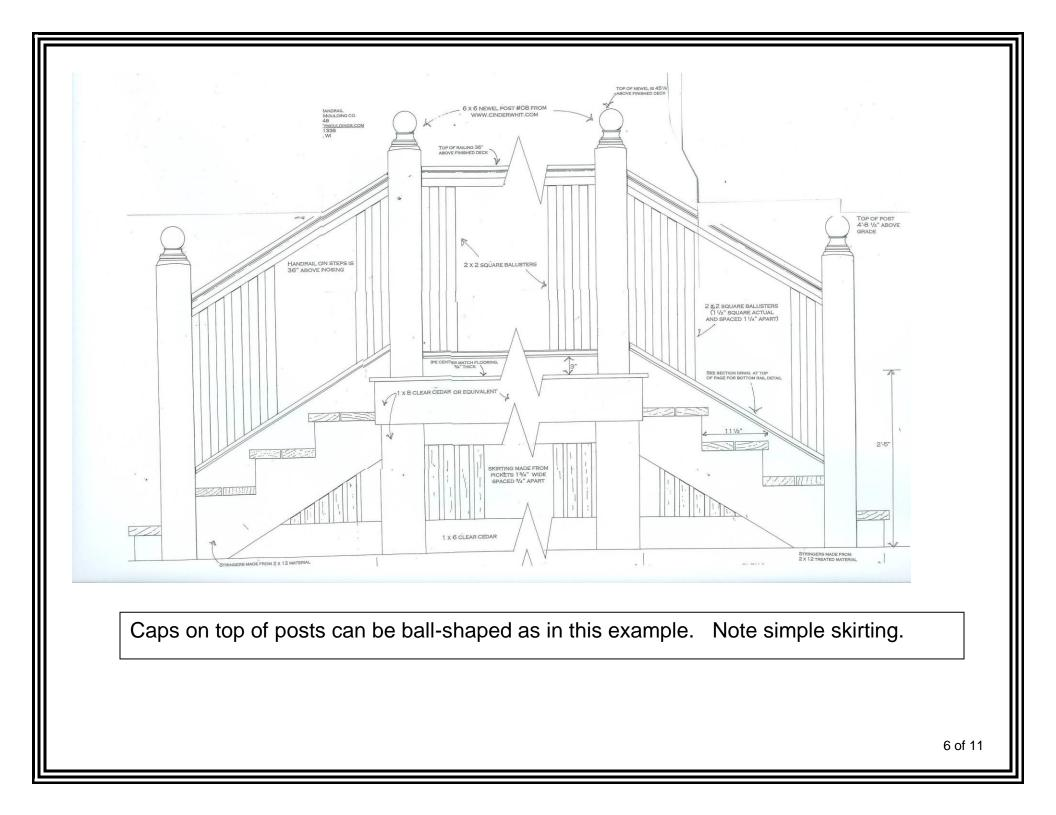


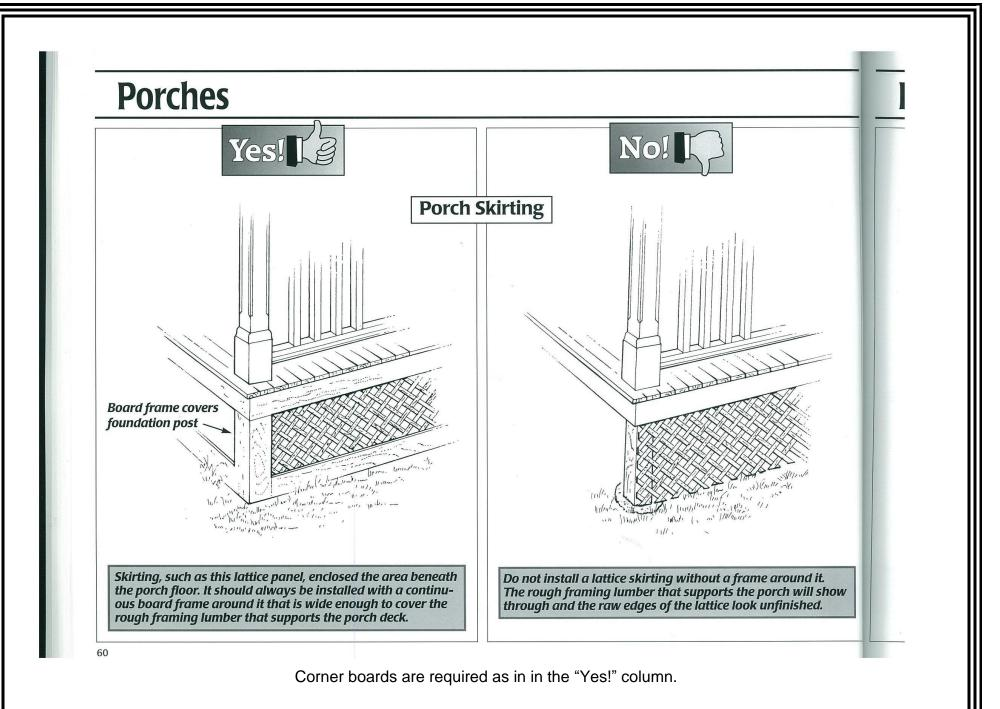
All porches and stoops need a deck on which to stand while using the door.

Note handrail has breadloaf shaped top for easy graspability. Bottom rail is sloped to shed water. Top and bottom rails cannot be simple planks of lumber


4 of 11







⁷ of 11



A FEW OF THE DOZENS OF HISTORIC SKIRTING DESIGNS FOUND IN MILWAUKEE

Skirting options. Note that corner boards are required unless using brick posts and lattice skiring must be framed regardless.

75	51/4" ¥
1/2" 21° 75	- Cap - Make From 2x Stock
	3/4" Cove Houlding

Tops of posts can also be square as in this example or match the ball type on pages 5-6, other options to follow. Note use of cove molding.

