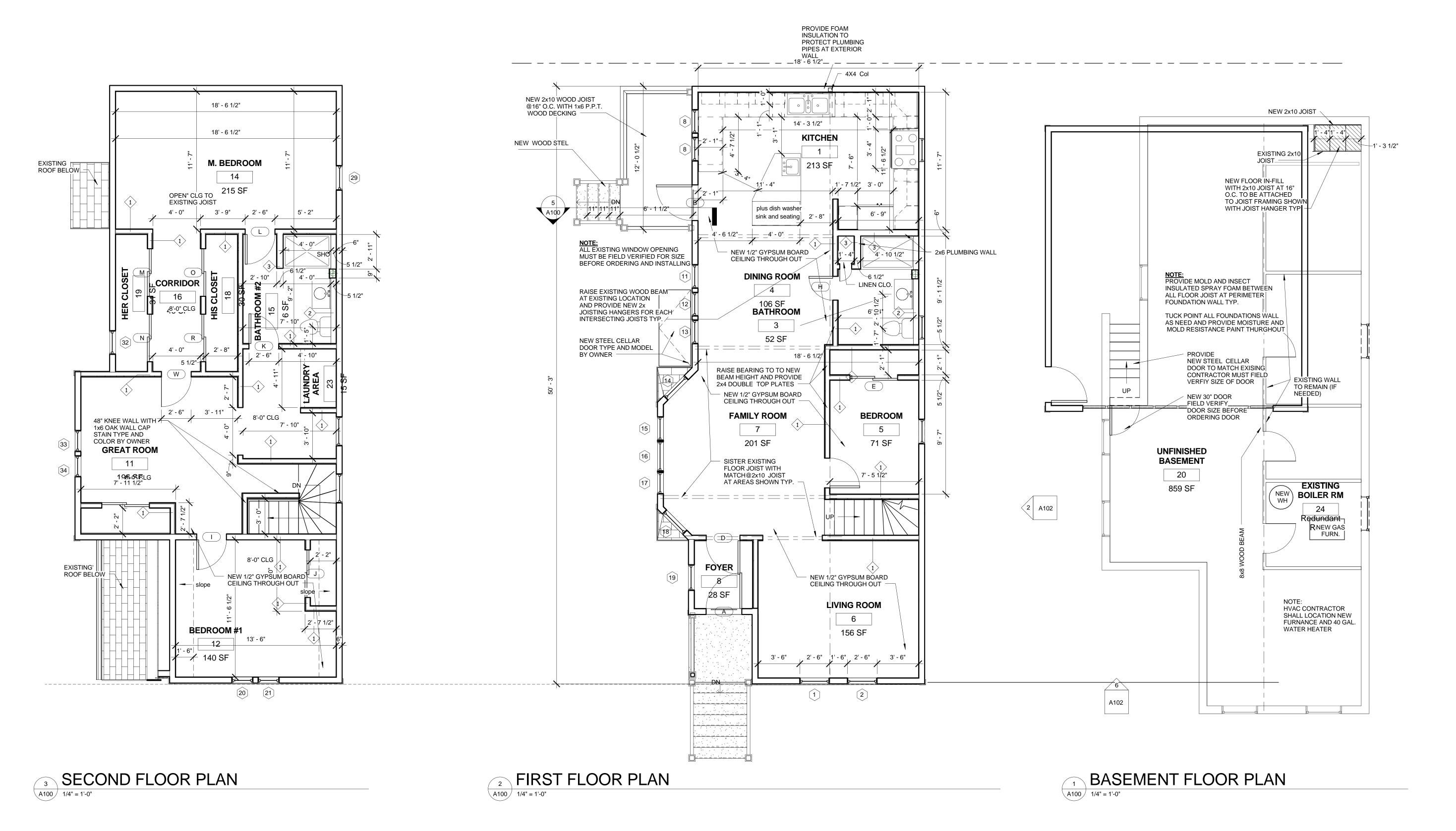


EAST PORCH SECTION

A100 1/4" = 1'-0"





Proj

PROPOSED ADDITION 103 W LLOYD ST MILWAUKEE,WI 53212

Sheet Title

FLOOR PLANS, WALL TYPES AND DETAILS

Revisions

Project Manager Designer

DrawnBy/Chk By Author

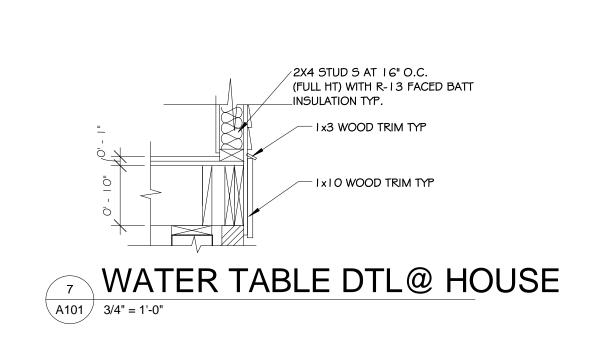
Wilson D Proj.No. Project Number

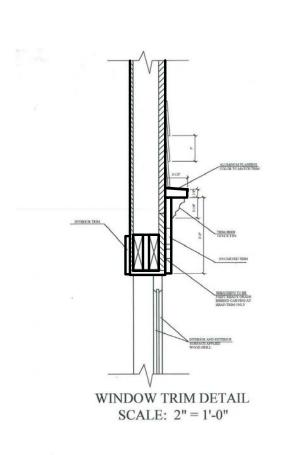
Client Project No. Project Number

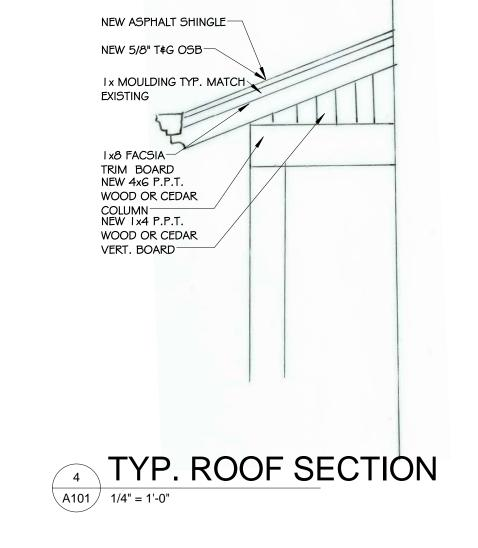
Date 04/27/16

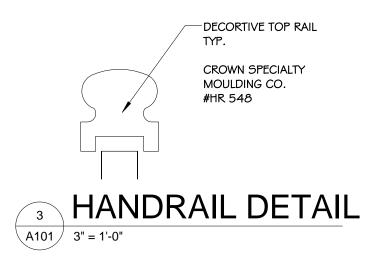
Sheet No.

A100

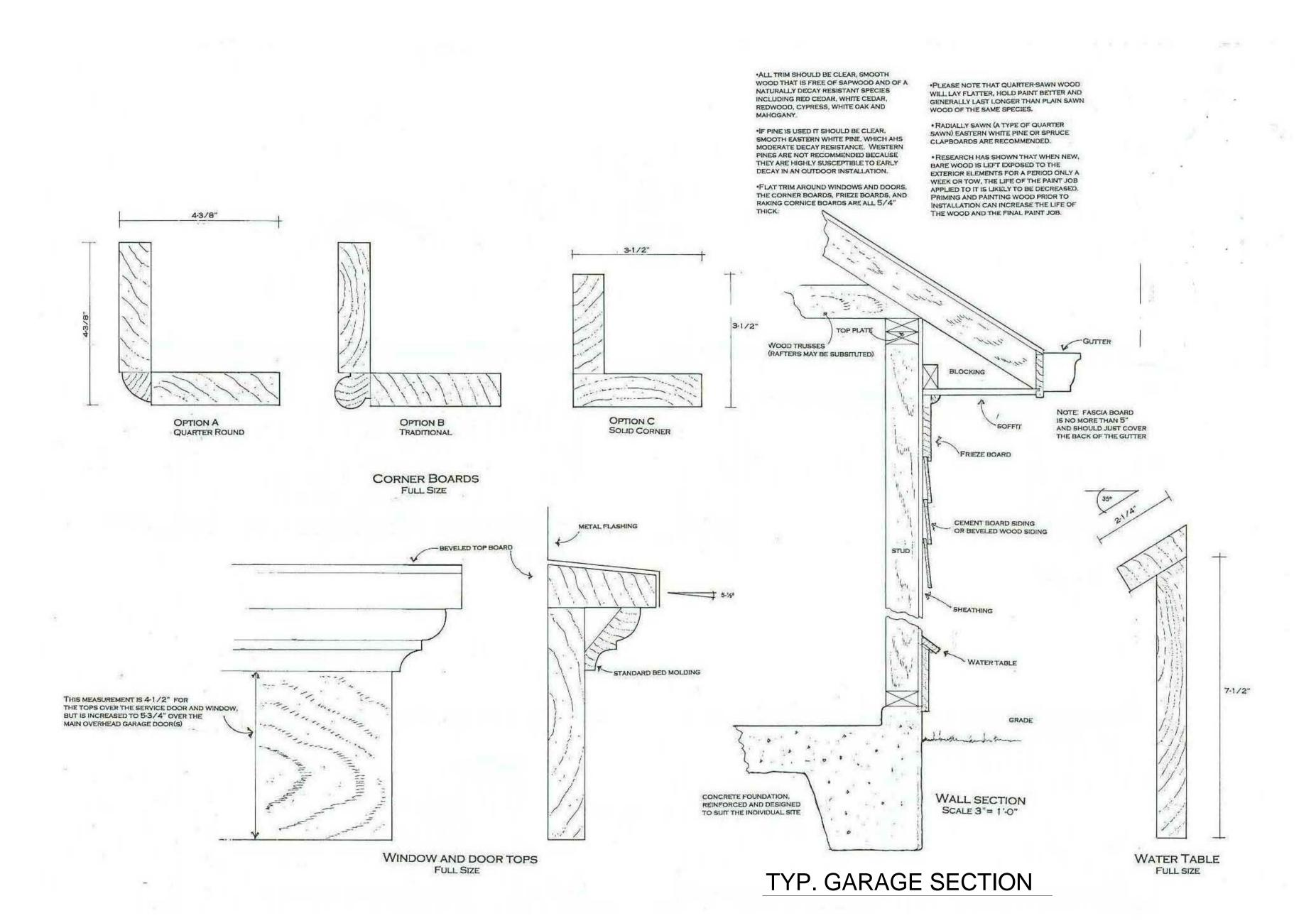












Window Schedule										
* Existing			Modifications							
	Existin					+				
Mark	g Type	Width	Height	Type	Glazing	Details	Model	Manufacturer	Comments	
1	DH	2' - 6"	4' - 6"	DH	Clr			MARVIN ULTIMATE	NEW WINDOWS	
2	DH	2' - 6"	4' - 6"	DH				MARVIN ULTIMATE	NEW WINDOWS	
3		2' - 1"	4' - 1"	DH			MUDH2020	MARVIN ULTIMATE	New exterior wood	
4		2' - 1"	3' - 0"						New exterior wood	
5		2' - 1"	3' - 0"							
8	DH	2' - 0"	4' - 6"	DH				MARVIN ULTIMATE	New exterior wood	
8	DH	2' - 0"	4' - 6"	DH				MARVIN ULTIMATE	New exterior wood	
9		2' - 1"	3' - 0"							
11	DH	2' - 0"	4' - 6"	DH				MARVIN ULTIMATE	New exterior wood	
12	DH	2' - 0"	4' - 6"	DH				MARVIN ULTIMATE	New exterior wood	
13	DH	2' - 0"	4' - 6"	DH				MARVIN ULTIMATE	New exterior wood	
14	DH	2' - 5 3/8"	4' - 5"	DH			WUDH2422	MARVIN ULTIMATE	New exterior wood	
15	DH	2' - 0"	4' - 6"	DH				MARVIN ULTIMATE	New exterior wood	
16	DH	2' - 6"	4' - 6"	DH				MARVIN ULTIMATE	New exterior wood	
17	DH	1' - 10"	4' - 6"	DH				MARVIN ULTIMATE	New exterior wood	
18	DH	2' - 5 3/8"	4' - 5"	DH			WUDH2422	MARVIN ULTIMATE	New exterior wood	
19	DH	2' - 2"	4' - 0"	DH				MARVIN ULTIMATE		
20	DH	1' - 9 3/8"	4' - 5"	DH			MUDH1622	MARVIN ULTIMATE		
21	DH	1' - 9 3/8"	4' - 5"	DH			MUDH1622	MARVIN ULTIMATE		
29		2' - 1"	4' - 1"	DH			MUDH2020	MARVIN ULTIMATE		
32		2' - 0"	4' - 6"	DH				MARVIN ULTIMATE		
33		1' - 9 3/8"	4' - 5"	DH			MUDH1622	MARVIN ULTIMATE		
34		1' - 9 3/8"	4' - 5"	DH			MUDH1622	MARVIN ULTIMATE		
36	Awn	3' - 0"	2' - 0"	AWNING				-		
37	Awn	3' - 0"	2' - 0"	AWNING				-		
38	Awn	3' - 0"	2' - 0"	AWNING				-		
39	Awn	3' - 0"	2' - 0"	AWNING				-		
40	Awn	3' - 0"	2' - 0"	AWNING				-		
41	Awn	3' - 0"	2' - 0"	AWNING				-		
42	Awn	3' - 0"	2' - 0"	AWNING				-		
44		2' - 5 3/8"	4' - 5"	DH			WUDH2422	MARVIN ULTIMATE		
45		2' - 5 3/8"	4' - 5"	DH			WUDH2422	MARVIN ULTIMATE		

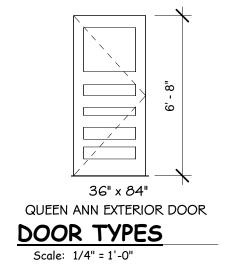


WILSON DESIGNERS Residentials

Remodeling, & Construction Managers

8084 N 66th Street
Browndeer, Wisconsin 53223
Phone (414) 807-9675
Fax (414) 463-3366
E-Mail: wilson32@sbcglobal.net

* Existing Modifications							
			Prime Door			Storm Door	
				Storm		Storm	
ark	Width	Height	Type	Finish	Glazing	Door Storm Finish	Comments
Α	3' - 0"	6' - 8"	36" × 84"	St	Clr		New primary door Finish to be stained at exterior and stained at interior.Provide and install new exterior wood trim.
В	3' - 0"	6' - 8"	36" × 84"	St	Clr		New primary door Finish to be stained at exterior and stained at interior.Provide and install new exterior wood trim.
С	2' - 6"	6' - 8"	30" x 80"	St	Clr		
D	2' - 10"	6' - 8"	34" × 80"	St	-		
Е	4' - 0"	6' - 8"	48" × 80"	St	-		
G	1' - 0"	6' - 8"	12" × 80	St	-		
Н	2' - 0"	6' - 8"	24" × 80"	St	-		
Ι	2' - 6"	6' - 8"	30" × 80"	St	-		
J	4' - 0"	6' - 8"	48" × 80"	St	-		
K	2' - 6"	6' - 8"	30" × 80"	St	-		
L	2' - 6"	6' - 8"	30" × 80"	St	-		
M	4' - 0"	6' - 8"	48" × 80"	St	-		
N	4' - 0"	6' - 8"	48" × 80"	St	-		
0	4' - 0"	6' - 8"	48" × 80"	St	-		
Р	4' - 0"	6' - 8"	48" × 80"	St	-		
Q	2' - 6"	6' - 8"	30" × 80"	St	-		
R	4' - 0"	6' - 8"	48" × 80"	St	-		
S	2' - 6"	6' - 8"	30" × 80	St	-		
Т	2' - 6"	6' - 8"	30" × 80	St	-		
U	2' - 6"	6' - 8"	30" × 80	St	-		
W	2' - 6"	6' - 8"	30" × 80	St	-		
X	16' - 0"	7' - 0"	16039_Overhead_Panel_Garage_Door_Colonial_1953				
У	3' - 0"	6' - 8"	36" × 84"				



Project

PROPOSED ADDITION 103 W LLOYD ST MILWAUKEE,WI 53212

Sheet Title

SCHEDULE, AND DETAIL

Revisions

Project Manager CSW

DrawnBy/Chk By CSW

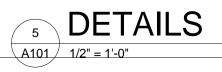
Wilson D Proj.No. Project Number

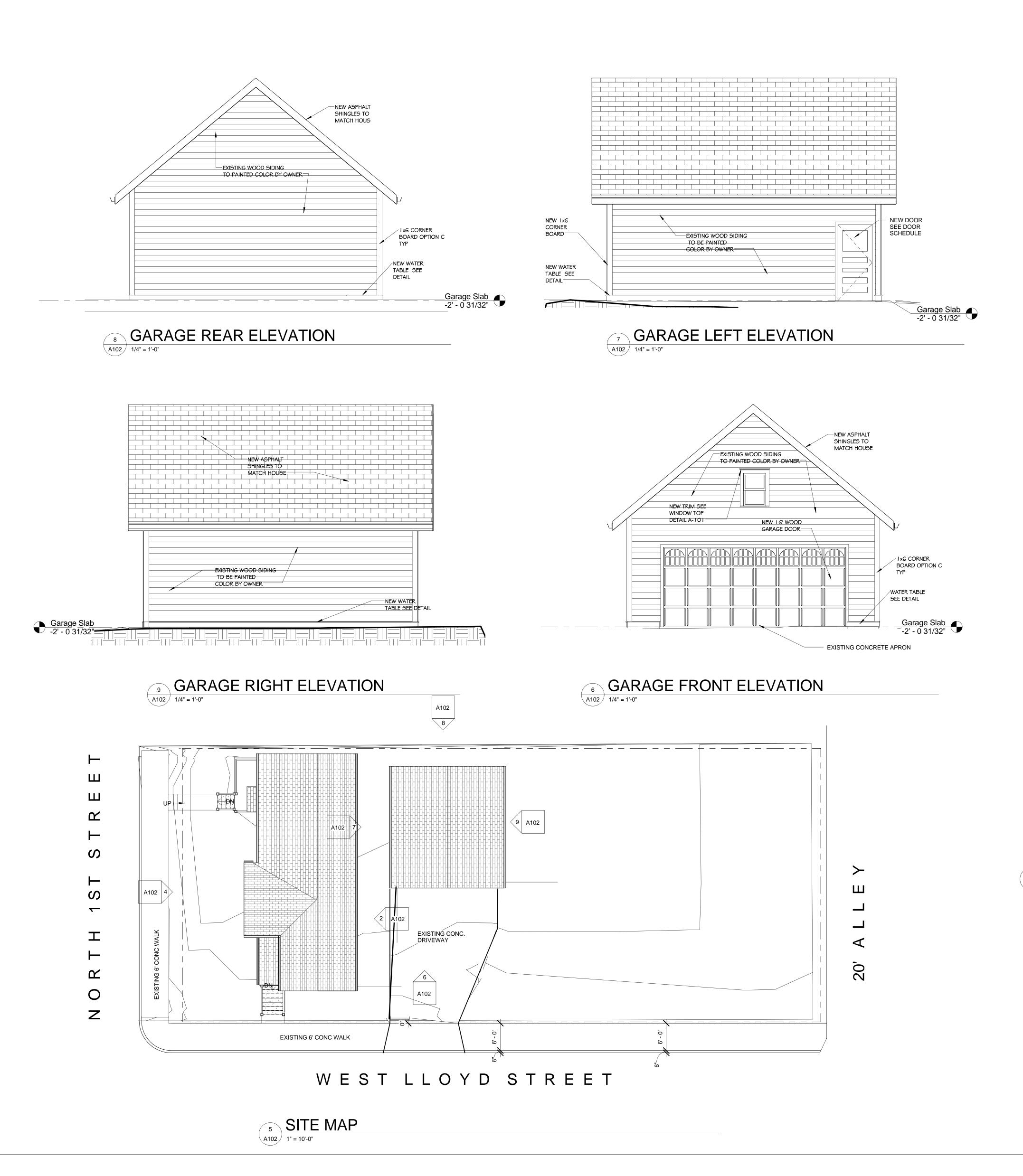
Client Project No. Project Number


Date 02/05/16

Sheet No.

A101







Remodeling, &
Construction Managers

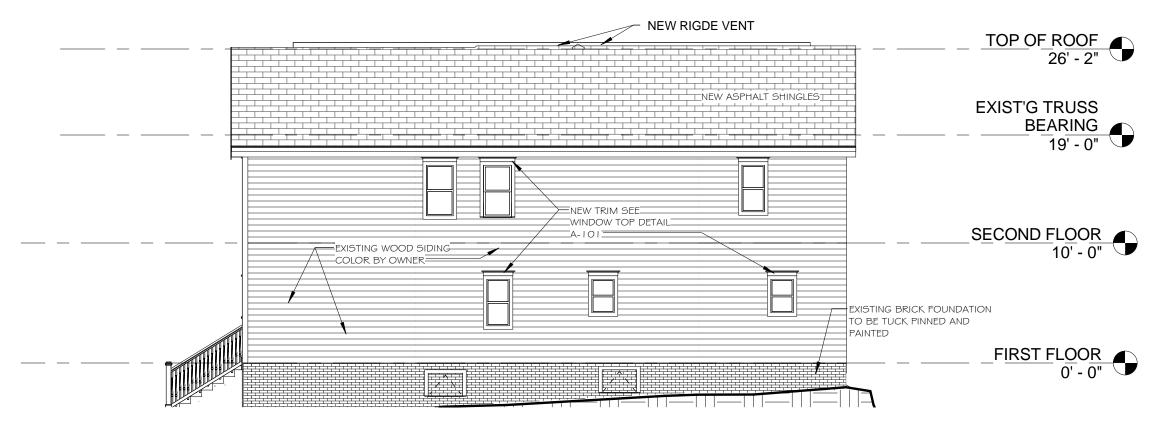
8084 N 66th Street
Browndeer, Wisconsin 53223
Phone (414) 807-9675
Fax (414) 463-3366
E-Mail: wilson32@sbcglobal.net

PROPOSED ADDITION 103 W LLOYD ST MILWAUKEE,WI 53212

ELEVATIONS AND SITE PLAN

SOUTH ELEVATION

3
A102
1/8" = 1'-0"



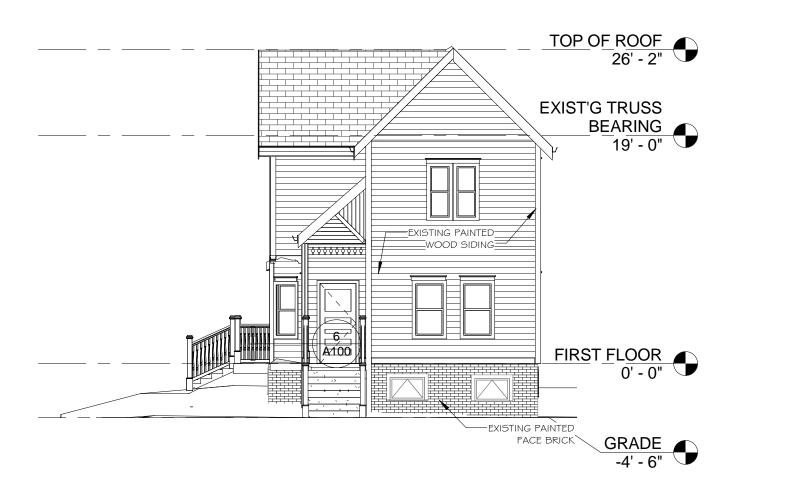
TOP OF ROOF 26' - 2"

EXIST'G TRUSS

SECOND FLOOR

WEST ELEVATION

1/8" = 1'-0"



NORTH ELEVATION

1/8" = 1'-0"



Project Manager Designer

DrawnBy/Chk By Author

Wilson D Proj.No. Project Number

Client Project No. Project Number

Sheet No.

A102