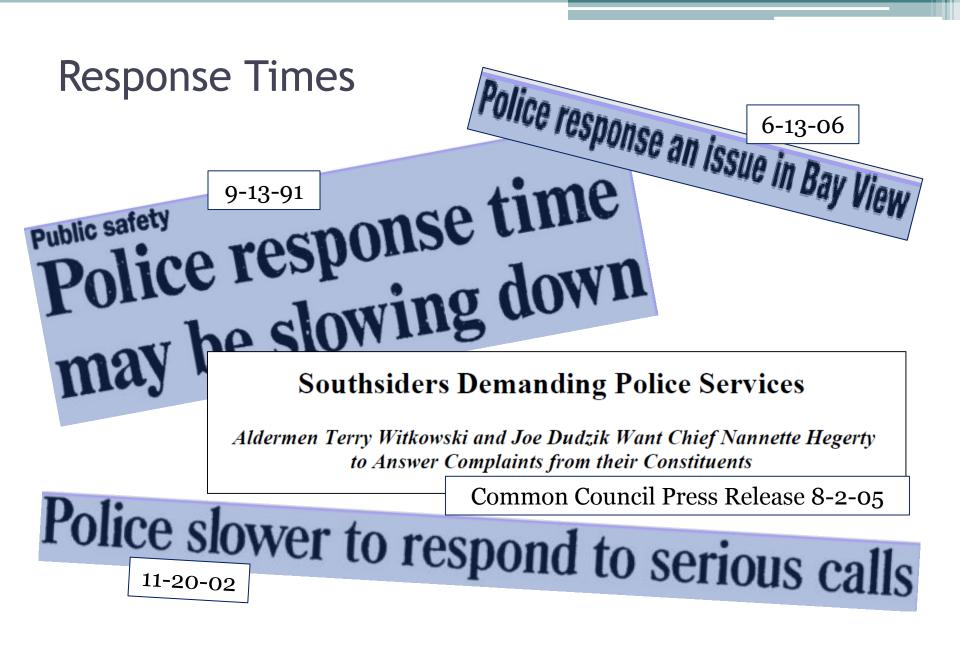


# Public Safety Committee Briefing Notes

Milwaukee Police Department Chief Edward A. Flynn June 23, 2016







# **TCD Workload in Context**

	2015
Administrative Calls	275,237
Emergency Calls	758,708
TOTAL	1,033,945

Self-Initiated Activity	313,439
-------------------------	---------

## **TCD Workload in Context**

	2016 Jan 1 to May 31
Administrative Calls	100,175
Emergency Calls	303,317
TOTAL	403,492

# MPD Median Response Times

Priority	YTD 2015	YTD 2016
Priority 1	0:07:29	0:07:13
Priority 2	0:15:10	0:15:05
Priority 3	0:27:45	0:27:36

Data was obtained from the Computer Aided Dispatch (CAD) system and counts distinct dispatched calls for service for the time period of January 1 - May 31, 2015-2016. Excludes proactive activity and cancelled calls. Median response times reflect the Entered Time to the OnScene Time.

#### **Call Priorities**

- P1 Life-threatening emergency or serious crimes inprogress/just occurred; suspect on-scene; serious injury or death
- P2 Crimes just occurred/in-progress; major property damage, suspect not on scene; serious crime not involving life-threatening conditions
- P3 Crimes that do not require immediate response to prevent injury/property loss; crime scene/preservation of evidence not an issue

P4 & P5 are calls that do not require a squad response or minor incidents, such as noise nuisances. Also includes requests for other non-emergency police services.

# Dispatched Calls & DPR Source: CAD

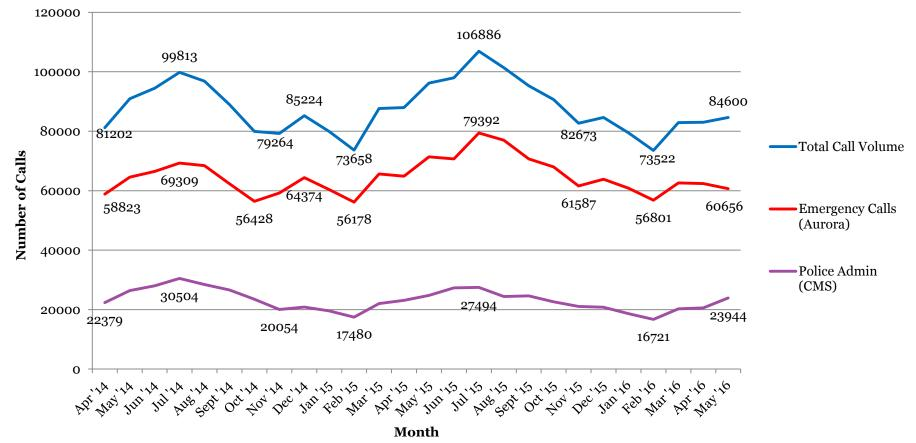
Priority	2011	2012	2013	2014	2015
Emergency	53	65	68	70	75
1	57,761	60,382	58,020	61,908	65,613
2	82,289	89,155	87,463	95,179	101,945
3	80,249	84,151	80,356	83,203	83,603
4	13,646	12,735	11,244	10,157	9,624
5	39,816	36,800	24,237*	554 <sup>*</sup>	1,459*
Totals	273,994	283,288	261,388	251,071	262,319

\* Non-emergency data affected by policy changes and administrative reporting differences.

# MPD Dispatched & DPR Calls

Priority	2015 Calls Yearly	2015 Jan 1 - May 31	2016 Jan 1 - May 31	Percentage Change
Priority E	77	26	35	35%
Priority 1	68,945	25767	27135	5%
Priority 2	102,389	39002	40089	3%
Priority 3	83,820	32315	34501	7%
Priority 4	9,638	3459	3459	0
Priority 5	1454	215	365	70%
TOTAL	266,323	100,784	105,584	5%

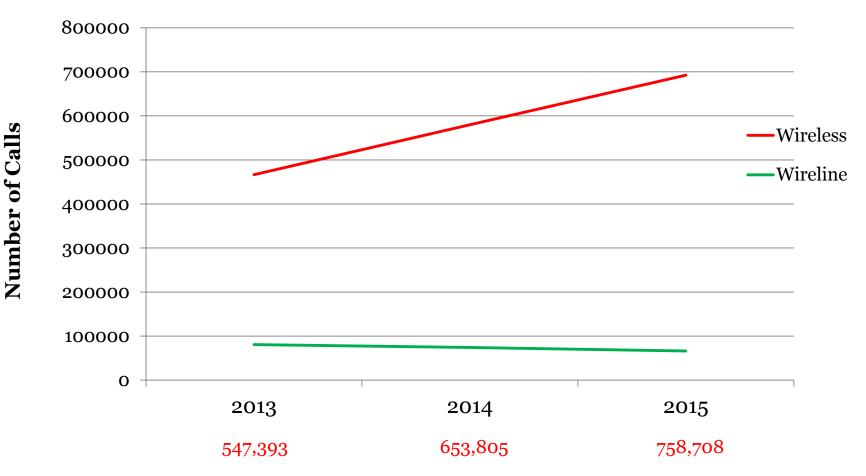
# Call Volume



**Call Volumes** 

# Call Volume

#### **Emergency Call Volume**



## **Emergency Communications Staffing**

- Looking to fill 31 Emergency Communications
  Operator positions
- Non-exempt/civil service—significantly affects ability to fill positions quickly
- Continuously working with FPC and DER on alternatives
  - Position reclassifications done
  - Pay range increases to increase retention & assist in recruiting
  - Non-traditional recruiting: part-time, temp services