

All final details to be approved by staff, including the following:

Materials and design of passage door, trim, door surrounds, brackets, porch posts and spandrel, and door into residence

Delineation of roof pitch

Exact location and orientation of garage

Drive materials, configuration, and modifications to curb cut, if any

Materials and design of verge board, wall cornice, raking cornice, and soffits

Location of downspouts

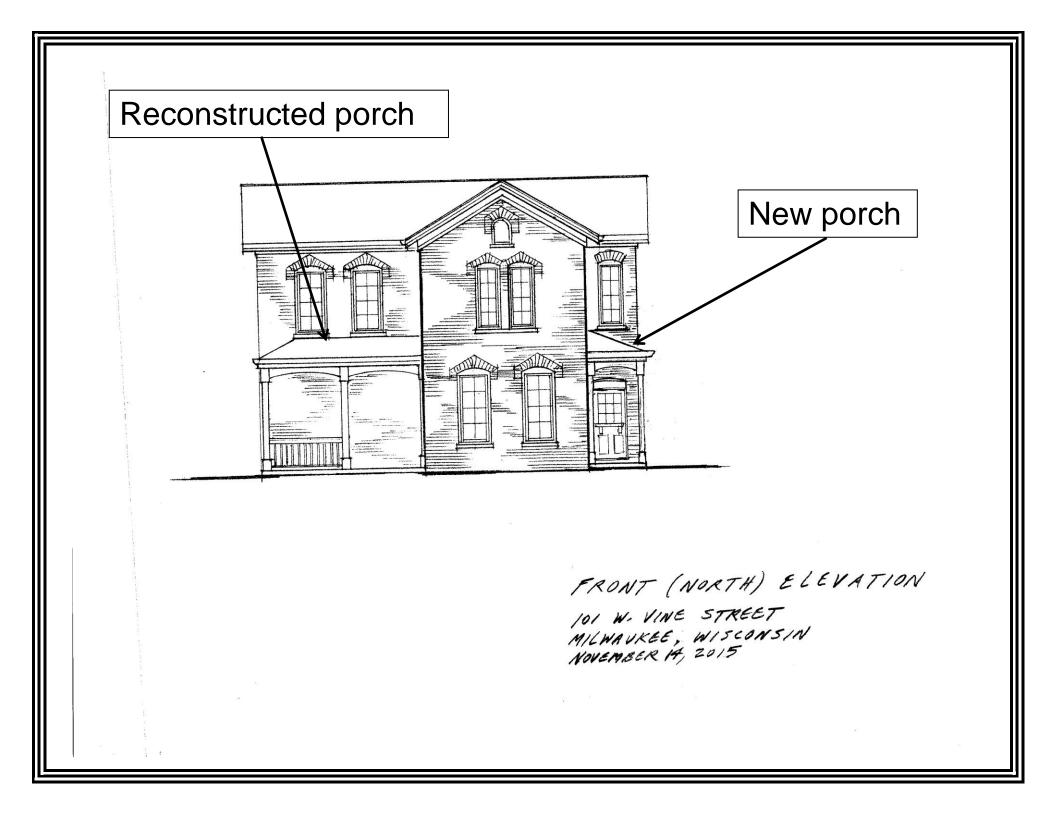
Type and materials of door within northeast porch reconstruction (if replaced)

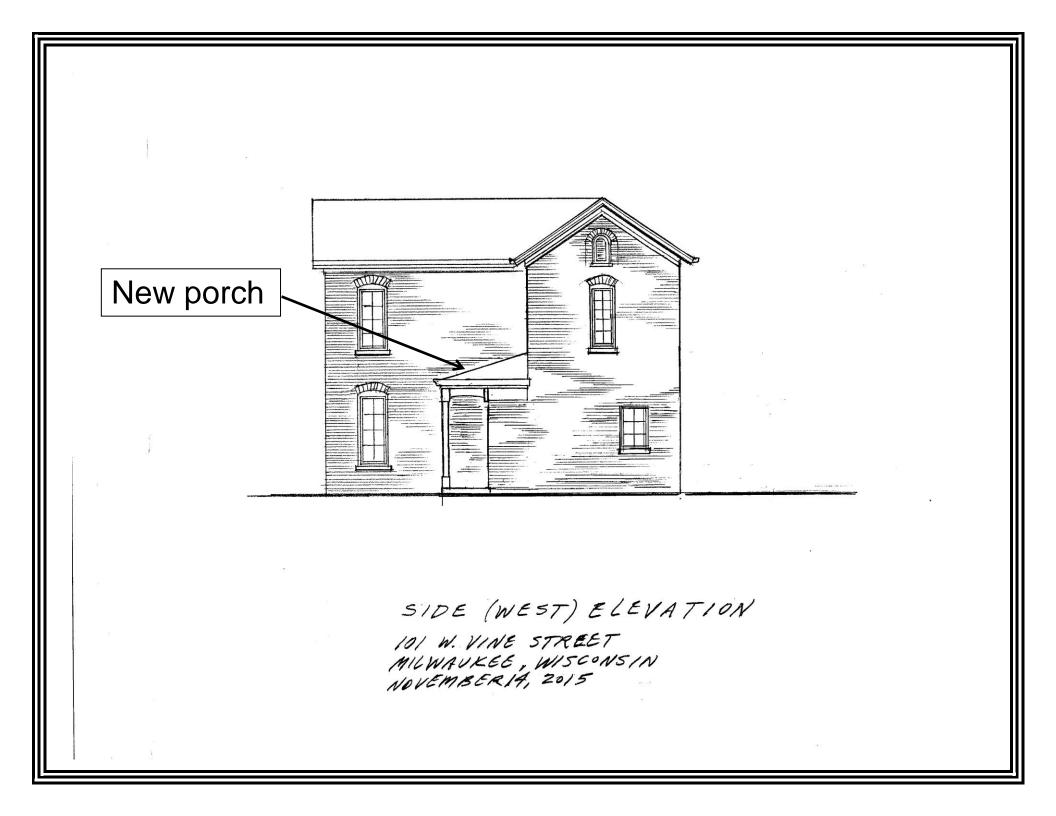
All work must be done in a craftsman-like manner, and must be completed within one year of the date this certificate was issued. Staff must approve any changes or additions to this certificate before work begins. Work that is not completed in accordance with this certificate may be subject to correction orders or citations. If you require technical assistance, please contact Dean Doerrfeld of the Historic Preservation staff as follows: Phone: (414) 286-5712 E-mail: Dean.Doerrfeld@milwaukee.gov.

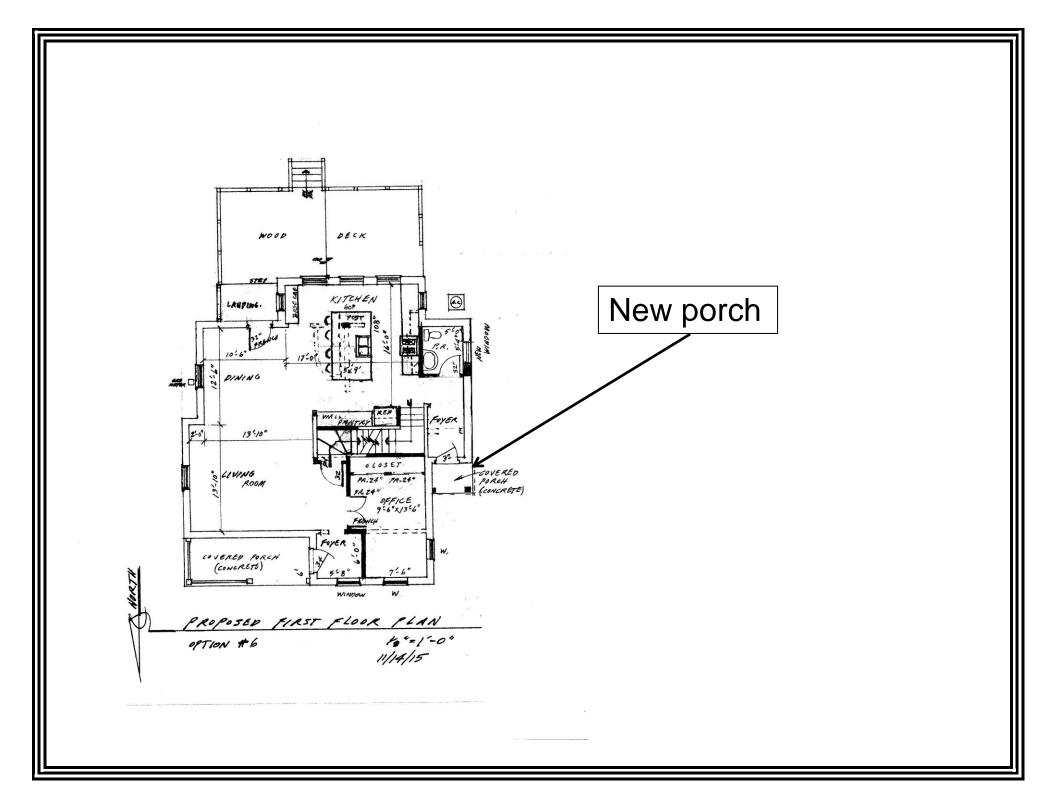
If permits are required, you are responsible for obtaining them from the Milwaukee Development Center. If you have questions about permit requirements, please consult the Development Center's web site, <u>www.milwaukee.gov/build</u>, or call (414) 286-8210.

City of Milwaukee Historic Preservation Staff

Copies to: Development Center, Ald. Milele Coggs, Contractor, Inspector Peter Schwartz (286-2537)







BULLO UP GRADE BEHIND GARAGE WITH EXCANATED SOLL VLOT LINE LOCATION. 24'-04 5'? SHELVES (24 "DEEP, Garage floorplan ŧ 0 Ĩ GARAGE 1 SNB 22 X 2 X 2 X 2 (INSIDE DIMENSIONS) 5 E OVER CH CONG STOOP 36 28 9'x 8' 30+ CRACKETS TROFILE OF BARAGE EAVE DRIVEWAY

