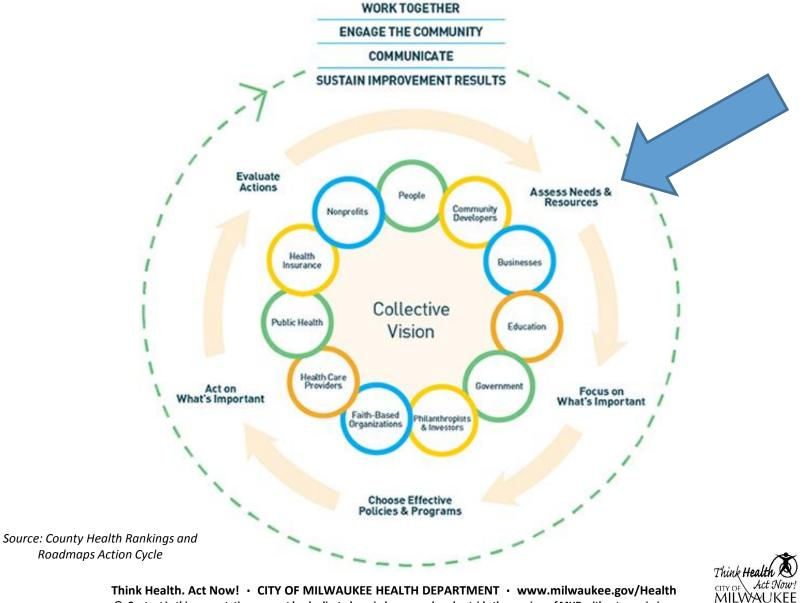
2015-2016 City of Milwaukee Community Health Assessment




Bevan K. Baker, FACHE Commissioner of Health April 7, 2016

COMMUNITY HEALTH IMPROVEMENT PROCESS



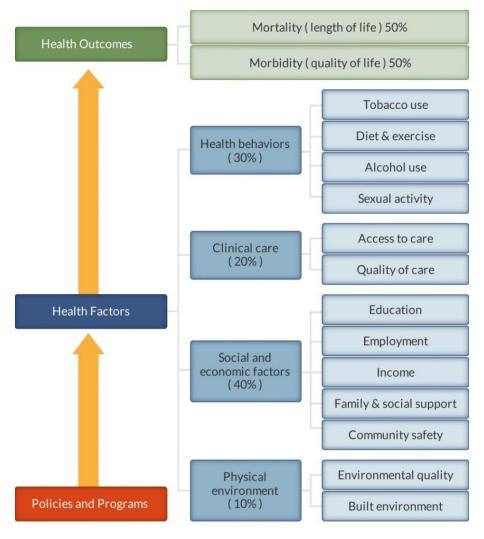
HEALTH DEPARTMENT

City of Milwaukee Community Health Assessment



- Phone survey of 1,000+ city residents
- 41 key informant interviews
- 4 focus groups
- 1 community stakeholder meeting
- Primary data
- Secondary data

What Makes a Community Healthy?



County Health Rankings model ©2012 UWPHI



Health Outcomes / Indicators

- More than 100 measures in 21 core variables
- Status: Data compared to State, National, and nationwide Healthy People 2020 goals
- Trend: Based upon local data

Infant Mortality Rate per 1,000 Live Births, City of Milwaukee

2003- 2005	2006- 2008	2009- 2011	2012- 2014	WI	US	HP 2020	Status	Trend
11.6	10.9	10.1	9.9	5.7	6.0	6.0	×	+

Youth Tobacco Use: Smoked Cigarettes on at Least 1 day During Past 30 days, City of Milwaukee

2007	2009	2011	2013	WI	US	HP 2020	Status	Trend
12.3%	10.5%	10.4%	8.6%	11.8%	15.7%	16%	\checkmark	



Health Priorities: Three Perspectives

Community-Identified Issues (See Appendix B)

- Alcohol and Drug Use
- Chronic Disease
- Mental Health
- Violence

MHD-Identified Issues (See Appendix C)

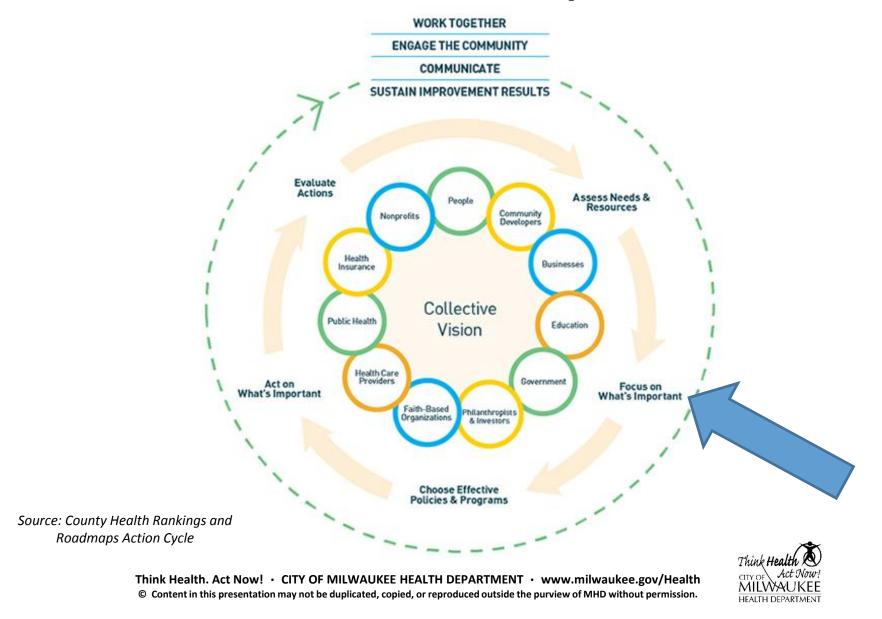
- Childhood Lead Poisoning Prevention
- •Healthy Birth Outcomes:
 - Infant Mortality
 - •Low Birthweight
 - Pre-term Birth
 - Stillbirth
- Sexually Transmitted Diseases
- •Teen Pregnancy Prevention

Nationally Identified Issues (See Appendix D)

- Air Pollution
- Alcohol Use
- Chronic Disease
- Education
- Employment
- Housing
- •Infant Mortality
- •Mental Health
- Obesity
- Poverty
- Sexually Transmitted Diseases
- Teen Pregnancy
- Uninsured
- Unintentional Injury
- Violence



Our Next Steps





Tom Barrett, Mayor Bevan K. Baker, Commissioner of Health www.milwaukee.gov/health Bevan K. Baker, FACHE Commissioner of Health April 7, 2016