

### CERTIFICATE OF APPROPRIATENESS APPLICATION FORM

Incomplete applications will not be processed for Commission review. Please print legibly.

lioin	g with history	<i>-</i>					
1.	HISTORIC NAME OF PROPERTY OR HISTORIC DISTRICT: (if known)						
	ADD	RESS OF PROPERTY:					
2.	NAME AND ADDRESS OF OWNER:						
	Name(s):						
	Addre	ess:					
	City:		State:	ZIP:			
	Emai	Email:					
	Telep	phone number (area code & nu	mber) Daytime:	Evening:			
3.	APPLICANT, AGENT OR CONTRACTOR: (if different from ownerD						
	Name(s):						
	Addre	Address:					
	City:		State:	ZIP Code:			
	Emai	Email:					
	Telephone number (area code & number) Daytime: Evening:						
4.	<b>ATTACHMENTS:</b> (Because projects can vary in size and scope, please call the HPC Office at 414-286-5712 for submittal requirements)						
	A.	A. REQUIRED FOR MAJOR PROJECTS:					
		Photographs of affected areas & all sides of the building (annotated photos recommended)					
	Á	Sketches and Elevation Drawings (1 full size and 1 reduced to 11" x 17" or 8 ½" x 11")Á Æ∰∰∰∰∰€£åð ãæ∳Æ[]^Áj-ÁœÁj @ d •Áæ) åÁ妿, ð *•Áæ Áæ∳[Á^ັ`^•৫\åÈ					
	Material and Design Specifications (see next page) (included in drawings)						
	R	NEW CONSTRUCTION ALSO DECLUDES:					

Floor Plans (1 full size and 1 reduced to a maximum of 11" x 17")

Site Plan showing location of project and adjoining structures and fences

PLEASE NOTE: YOUR APPLICATION CANNOT BE PROCESSED UNLESS **BOTH PAGES OF THIS FORM ARE PROPERLY COMPLETED** AND SIGNED.

5.	DESCRIPTION OF PROJECT:

#### 6. SIGNATURE OF APPLICANT:

	,,,,,	
Signature		
		Б. (
P∣^æ•^Áj rint or type name		Date

This form and all supporting documentation **MUST** arrive by 12:00 noon on the deadline date established to be considered at the next Historic Preservation Commission Meeting. Any information not provided to staff in advance of the meeting will not be considered by the Commission during their deliberation. Please call if you have any questions and staff will assist you.

Hand Deliver or Mail Form to: Historic Preservation Commission City Clerk's Office 200 E. Wells St. Room B-4 Milwaukee, WIÁ HŒG

PHONE: (414) 286-5722 FAX: (414) 286-3004 www.milwaukee.gov/hpc



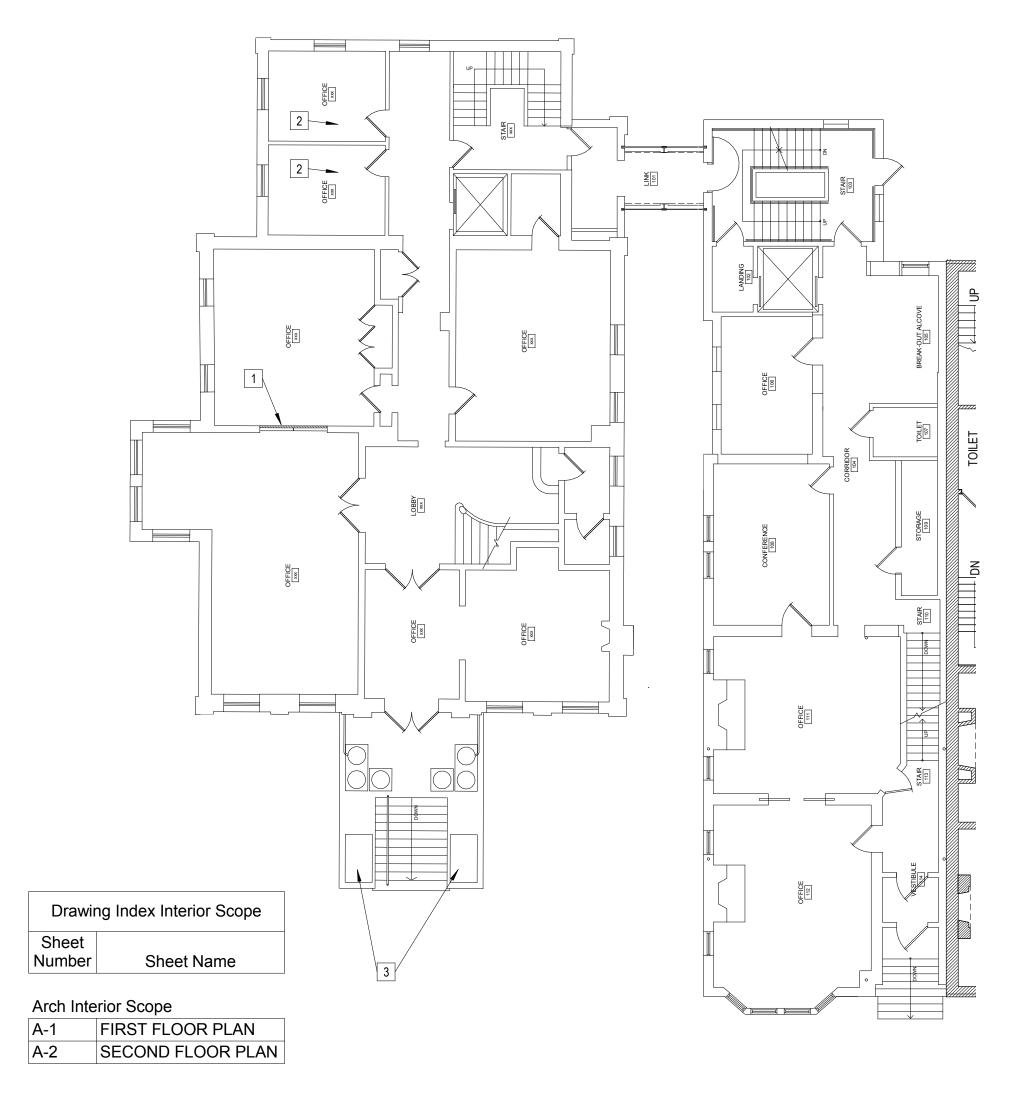












Remodeling First level
3/32" = 1'-0"

## **KEYED NOTES**

- CLOSE EXISTING SLIDING DOOR AND PROVIDE FELT STRIPS BETWEEN POCKET DOORS AND AROUND THE PERIMETER OF THE DOOR TO PROVIDE SOUND PROTECTION, PROVIDE SASH LOCKS ON THE OFFICE SIDE OF THE DOORS TO SECURE THE DOORS TIGHT, PROVIDE WOOD MILLWORK AT THE BOTTOM OF THE DOORS TO PROVIDE SOUND PROTECTION.
- REMOVE EXISTING CROWN MOULDING, REMOVE LIGHT FIXTURE, REMOVE HVAC VENT, PROTECT EXISTING FLOORING, PROVIDE CEILING SUPPORT SYSTEM TO DROP THE EXISTING CEILING 1 FEET DOWN, EXTEND THE HVAC DUCTWORK, EXTEND THE ELECTRICAL LIGHT SUPPLY, PROVIDE 5/8" DRYWALL CEILING ON 1/2" RESILIENT CHANNELS, TAPED AND FINISHED, PROVIDE SOUND BATT INSULATION ABOVE DRYWALL, REINSTALL THE SALVAGED CROWN MOULDING, PAINT THE NEW DRYWALL CEILING, PAINT THE SALVAGED CROWN MOULDING.
- 3 REPAIR BASE OF LIONS AND DECKING.



Title FIRST FLOOR PLAN

Bradley Foundation Remodeling Project 1241 N. Franklin Pl.

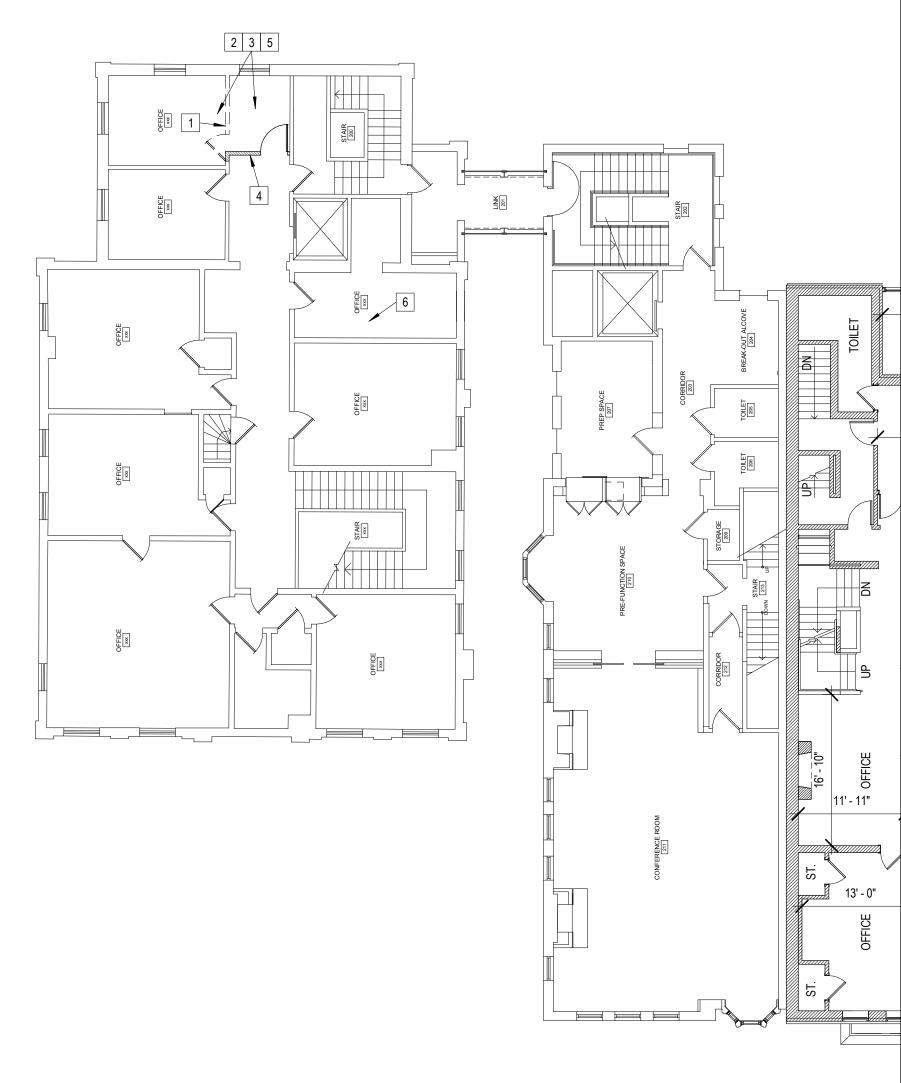
UWA Project Number 13-107

Date 10/06/15
Drawn by SCW Int

1241 N. Franklin Pl. 13-107 10/06/15 Scale As indicated

Drawing No.

A-1



Remodeling Second level 3/32" = 1'-0"

## **KEYED NOTES**

- 1 REMOVE WALL AND DOOR. SALVAGE DOOR AND CASING AND RUNNING TRIM FOR REUSE.
- REMOVE CARPET AND REPLACE.
- 3 ELECTRICAL SCOPE DESIGN BUILD. ADJUST LIGHTING TO BE CONTROLLED FROM WITHIN THE ROOM. RELOCATE SWITCHES AND POWER AS NEEDED.
- 4 NEW WD STUD WALL WITH 5/8" GYP BOARD EACH SIDE AND SOUND BATT INSULATION.
- 5 NEW RUNNING TRIM TO MATCH EXISTING AS NEEDED FOR BASE AND CROWN MOLDING.
- 6 ADD POWER AND DATA/TEL AS NEEDED.



Title SECOND FLOOR PLAN

**Bradley Foundation Remodeling** 

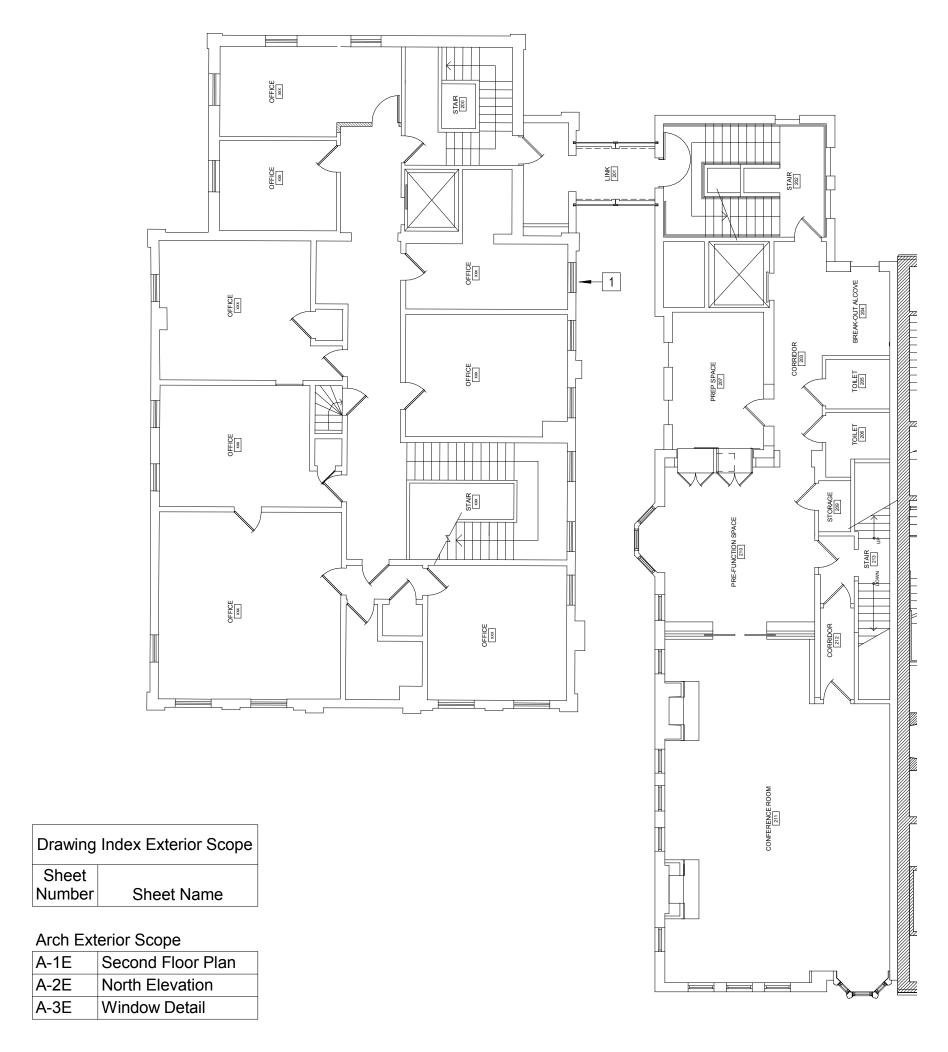
13-107

Project 1241 N. Franklin Pl.

UWA Project Number Date 10/06/15 Drawn by SCW Int

Drawing No. A-2 10/13/2015 12:23:53 PM

Scale As indicated



Remodeling Exterior Second level 3/32" = 1'-0"

## **KEYED NOTES**

REMOVE WALL AND BRICK VENEER AT NEW WINDOW OPENING. MATCH EXTERIOR AND INTERIOR CASING AND HEADS OF EXISTING WINDOWS FOR NEW WINDOW. PAINT AND S&V TO MATCH EXISTING. NEW WINDOW TO MATCH WINDOWS IN ADDITION.

Title

Second Floor Plan

Project

**UWA Project Number** 

Date Drawn by **Bradley Foundation Remodeling** 1241 N. Franklin Pl.

13-107 10/06/15 SCW

Scale As indicated

Drawing No.

A-1E



# **KEYED NOTES**

REMOVE WALL AND BRICK VENEER AT NEW WINDOW OPENING. MATCH EXTERIOR AND INTERIOR CASING AND HEADS OF EXISTING WINDOWS FOR NEW WINDOW. PAINT AND S&V TO MATCH EXISTING. NEW WINDOW TO MATCH WINDOWS IN ADDITION.



Title

North Elevation

Project

**UWA Project Number** 

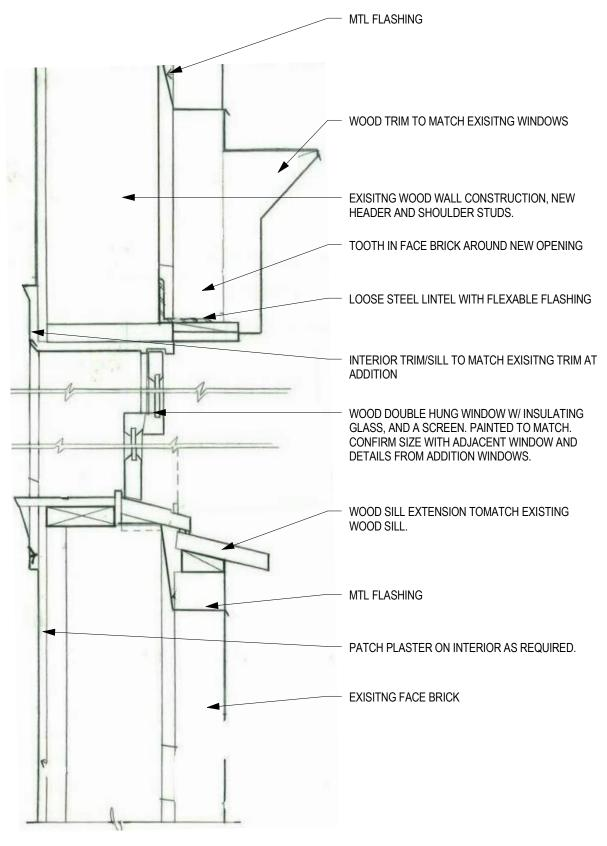
Date Drawn by **Bradley Foundation Remodeling** 1241 N. Franklin Pl.

> 13-107 10/06/15 Author

Scale As indicated

Drawing No.

A-2E



Window Detail 1 1/2" = 1'-0"



WINDOW ON ADDITION TO MATCH



Title

Drawn by

Window Detail

Project

**UWA Project Number** Date

**Bradley Foundation Remodeling** 1241 N. Franklin Pl.

13-107 10/06/15 SCW

Scale 1 1/2" = 1'-0"

Drawing No.

A-3E