The Port of Milwaukee

The Port of Milwaukee is a critical transportation and distribution link to Southeastern Wisconsin's Economy

<u>The Commercial Port's</u> <u>Mission</u>

The Mission of the Port is to enhance the overall economic and social environment of our region by stimulating trade, business and employment.

Consistent with the Port's water-related location, the Port shall strive to be a premier provider of transporation and distribution services for its commercial customers and support public recreation, leisure and other uses the Port deems to be in the public interest.

Shipping through the Port of Milwaukee saves area consumers over \$58 million annually on transportation costs.

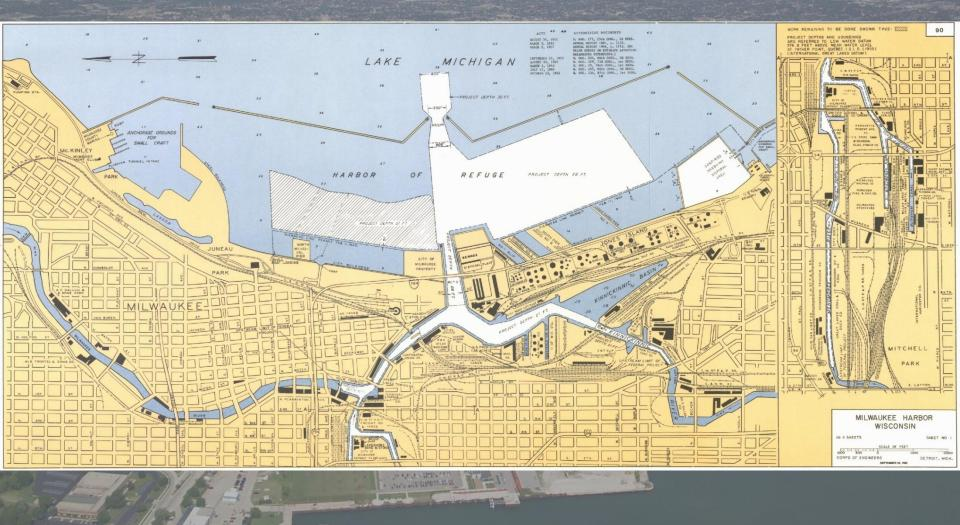


OVERVIEW

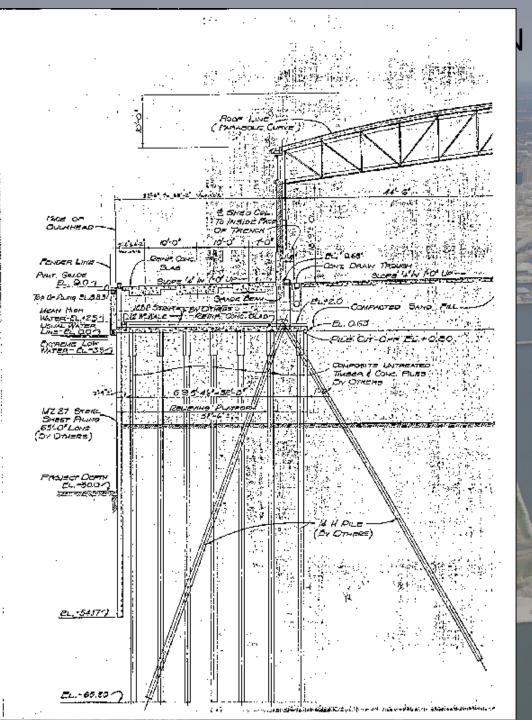
SWATERWAYS **SHIP APRONS & ROADS № PIERS & TERMINALS ⇒**PIPELINES **SEWERS S**→WATER LINES **3**✓ ELECTRIC SERVICES **S**BUILDINGS **S**EQUIPMENT **SENVIRONMENTAL REMEDIATION**



Symater WATERWAYS



S-DOCKWALLS

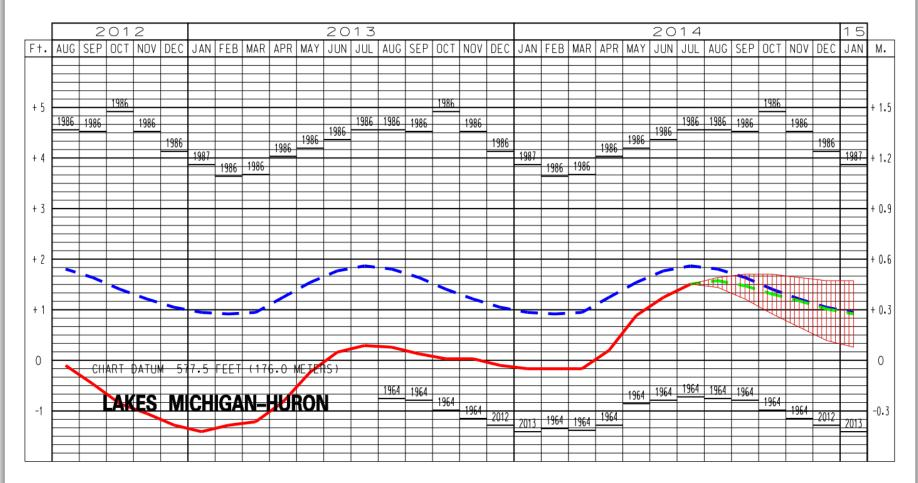




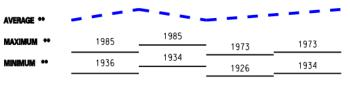


SDREDGING

LAKES MICHIGAN-HURON WATER LEVELS - AUGUST 2014







** Average, Maximum and Minimum for period 1918-2013

Like snow that fall on roads, material that settles out in the shipping channel needs to be removed to kept the ships moving.

The material is dredged and placed in a dredge material management facility creating new usable land over time.



SHIP APRONS & ROADS

Type of Dock loading









№ PIERS & TERMINALS



International and domestic cruise ship business the c. Columbus.

and former

Discovery World at Pier Wisconsin

cruise ship dock

Small ships like the Grand Mariner make 4 to5 trips each year to the cruise ship dock at Pier Wisconsin.

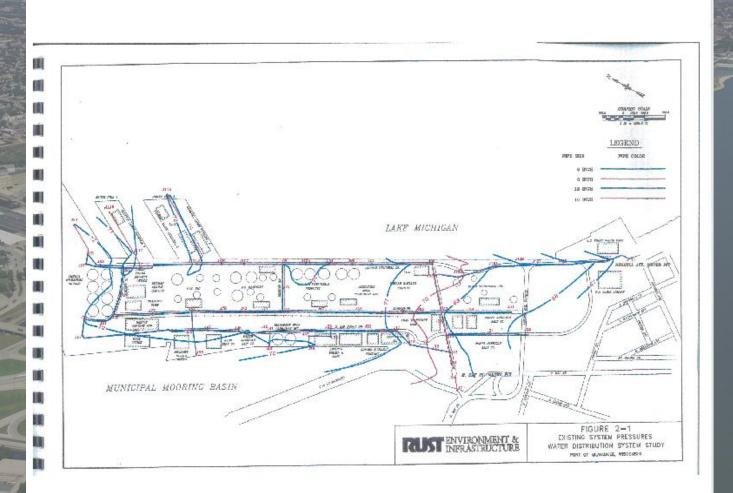
✤PIPELINES





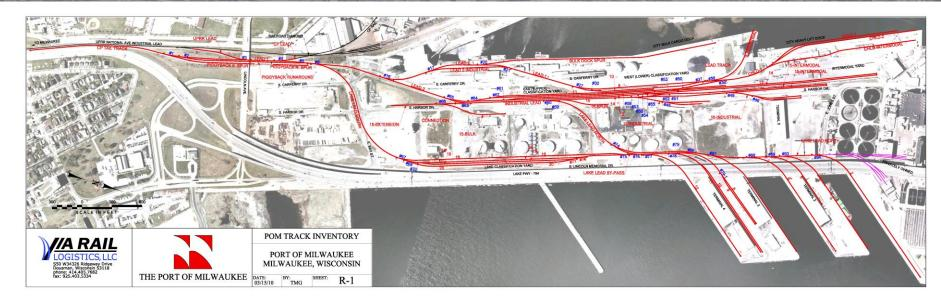
systems 5 € SEWERS

S→WATER LINES



SELECTRIC SERVICES

S-RAILROAD TRACK











SBUILDINGS

CENERAL CARGO TERMIN

FEDERAL MARINE TERMINALS, INC.





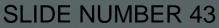


SEQUIPMENT



PORT OF MILWAUKEE PRESENTATION











SENVIRONMENTAL REMEDIATION

Srants €

QUESTIONS ?

THANKS YOU !