

Operations Division

Sections:

Sanitation

Forestry

Fleet

Sanitation Services

Food Waste Reduction Demonstration & Study Project

- City of Milwaukee and InSinkErator® partnership
- In-Sink Disposers study group: 75-100 homes
- Compost bins study group: 75-100 homes

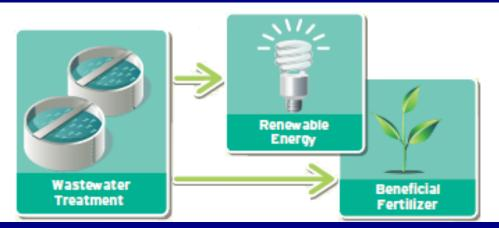


















Leaf Collection





-Citizens can rake leaves to curb from Oct 1st – Nov 15th

-Enter address on DPW webpage for next leaf pickup date



2011

-1 cubic yard outside the cart

-Extra garbage cart fee

-Negotiated Single Sort Recycling



2012

-Single Sort Recycling fully implemented

-Expand 2 Week Recycling Pilot

-New cart contract

<u>2013 - 2014</u>

-5 automated collection routes

-Food Waste Program Pilot

-New recycling & solid waste & contracts

<u>2015 – 2020</u>

-Food Waste Program

-Every 2 Week recycling

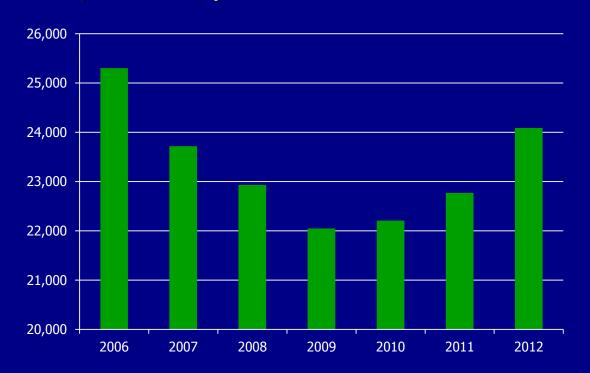
-Other diversion opportunities

-Right sizing carts

Recycling on the Rise



- 5.8% increase in recycling tons from 2011 to 2012
- Another 3.8% increase through Sept 30, 2013 vs. Jan-Sept 2012
- >2,000 ton/yr increase vs. 2009





MRF Update

- RFP jointly issued w/ Waukesha County
- Proposals due Nov.12th
- 3 Options
 - Process at Mt. Vernon, new public MRF equip.
 - Transfer to existing
 MRF from Mt. Vernon
 - Transfer/direct haul to new private MRF or other creative option



Year Round Cart Set Out

Current Winter – Up the drive

Proposed Winter – From the curb

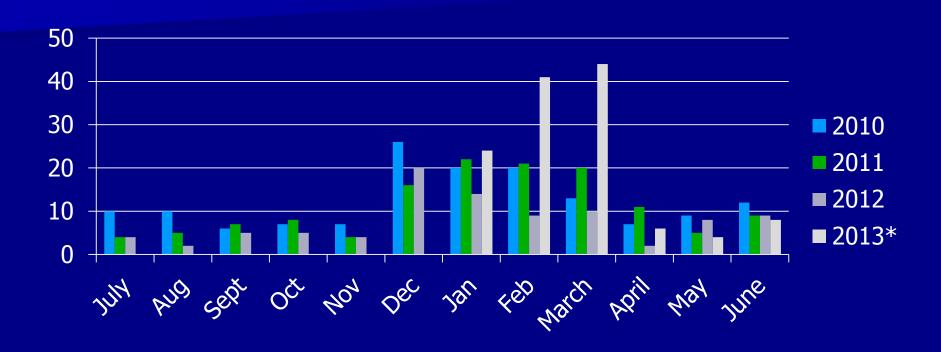




December – March

Year Round Cart Set Out

Improved Employee Safety



- Reduced worker injuries from slips & falls
- Proposed reduction of \$150,000 in worker's comp fund

Year Round Cart Set Out Reliable Schedule

Dec 2013 (Automated)



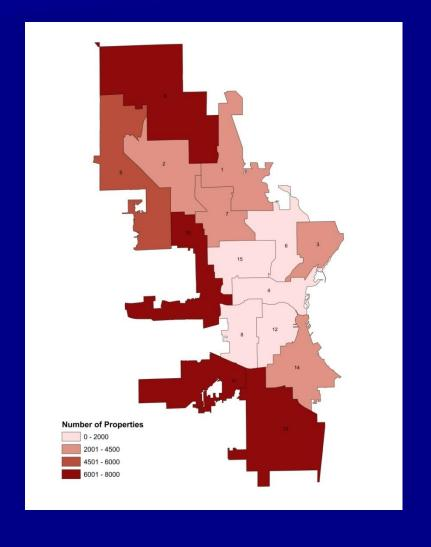
Year Round Cart Set Out General Plowing Days

- Average of 4X per year
- E-Notify, website updates and news media
- Residents place carts at curb after plowing
- Cart collection resumes day after plowing
- Recycling would be caught up on Saturday

Year Round Cart Set Out

Up the Driveway Properties

Aldermanic District	# of properties		
11	7,984		
10	6,646		
9	6,403		
13	6,358		
5	4,914		
1	4,217		
2	3,870		
3	3,039		
7	2,590		
14	2,380		
6	1,964		
12	1,345		
15	1,260		
8	1,207		
4	603		
Total	54,780		



Year Round Cart Set Out

Future Operational Improvements

- Expanded use of automated trucks
- Ultimately same collection day year round
- Explore alternative work schedules
- Potential scheduled bulk/brush pickup days

Automated Collection

- Automated collection
 - 3 Recycling Routes
 - 2 Garbage Routes
- 2014 savings
 - 1 Laborer FTE
 - **-** \$40,000



Automated Collection Expansion Criteria

- Set out compliance
- Employee retraining
- Handling excess outside of the cart
- Opportunities for route consolidation
- Snow & ice control operation impacts
- Bulky collections

- Garbage vs. recycling routes
- Alley and driveway collection
- Winter cart set out
- Furlough days & schedules
- New routing software
- Staffing Impacts



Self Help

 2014 Increases fee to \$20 per load for construction debris

- **2010 486,900**
- **2011** 693,600
- **2012 \$709,300**
- 2013 projected revenue of \$987,000

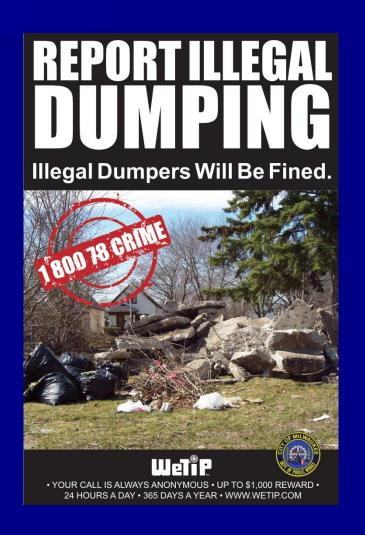




WETIP Hotline

Implemented May 2011

- Received 191 illegal dumping tips
- 100 residents requested a reward



Forestry Services

Top Ten Forestry Award



Soil Screening

- Trommel Screen purchased for \$133,000
- Saves ~ \$60,000 a year in topsoil
- Gain-sharing budget reduction: \$30,000



Wood Utilization









City Owned Land Management

- Good neighbor standard
- \$715,000 for vacant lot maintenance
- \$1,222,000 for In-Rem Property





Hazard Trees



Payments can now be spread over 6 years on tax roll

Helps homeowners manage unbudgeted removal cost

7 Inch Weed Rule



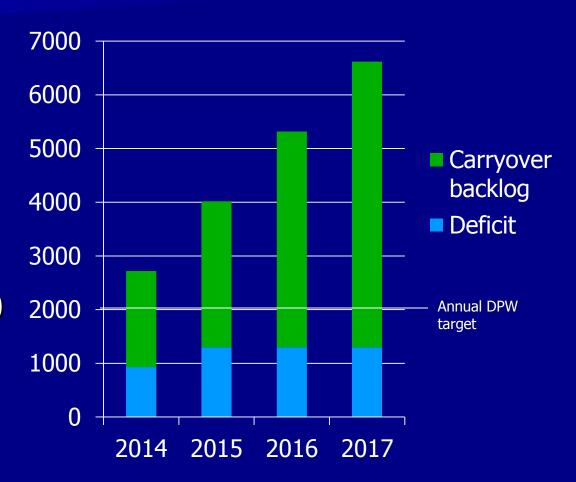


- Common Council changed from 9 inches to 7 inches
- Improves appearance of city
- Allows for city wide sweeps
- Revenue offsets enforcement costs

Stump Removal

Each year Forestry generates ~3,300 stumps

Each year Forestry staff grinds ~ 2,000 stumps



Emerald Ash Borer Mitigation Grant

Ash Removal/replacement or treatment – Private Property

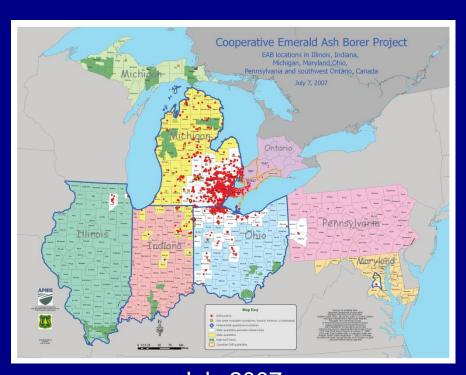
■ 121 Ash trees treated

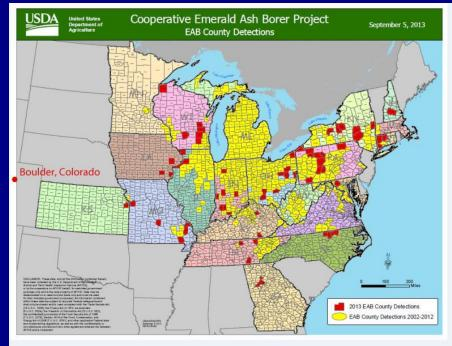
192 Ash trees removed and replaced





Emerald Ash Borer

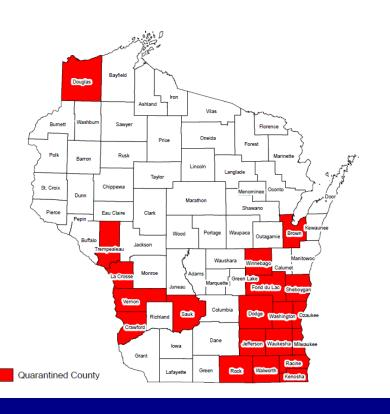




July 2007 6 states; 1 Canadian province September 2013 21 states; 2 Canadian provinces

Emerald Ash Borer

Emerald Ash Borer Quarantined Counties August 2013





EAB detected 88th and Adler Street

Fleet Services









Top 100 Fleets in North America



This award:

- Recognizes peak performing governmental fleet operations
- Allows benchmarking with other fleet operations
- Identifies and encourages performance improvement
- Distinguishes Milwaukee's fleet among over 25,000 eligible fleets

VST Re-Class





- Eliminated barrier between Light and Heavy Repair
- 63% increase in certifications earned
- 55% increase in Master Certifications
- Dual Master Certifications jumped from 2 to 15 techs



Demolitions

- 6 person crew
- \$896,000 in special fund
- Goal of 100 homes







MPD Reimbursable Changes





- Reimbursable will no longer be used for MPD vehicle repairs
- Funding is in Fleet Budget
 - + \$300,000 in Tools &Machinery Parts
 - +400,000 in VehicleRepair Services
 - \$400,000 in Salaries
- \$1.1m total

Compressed Natural Gas Vehicles



- 21 CNG Packers currently in fleet
- Savings of ~ \$6,500 per vehicle in fuel on CNG vs. diesel
- Current grant provides 80% marginal cost for another 20 CNG Packers
- Currently 3 CNG cars
- 5 CNG Cargo Vans delivered in 2014

- Currently diesel is \$3.434 per gallon
- CNG retail cost is \$1.299 per gasoline gallon equivalent (GGE)
- Projected fuel savings of \$257,500 in 2014



Fleet Repairs







Equipment Availability 2012

	Goal	Avg.	% In Service High/Low
• Light Equipment (882 Pcs.):	95%	90.6%	94.3 / 87.8
• Police Equipment (757 Pcs.):	95%	94.9%	98.0 / 89.8
Heavy Equipment (760 Pcs.):	90%	90.1%	93.0 / 86.2

