**From:** Tim Elverman [telverman@hwz-gov.com]

Sent: Friday, January 25, 2013 12:55 PM

To: Bohl, James; Wade, Willie; Murphy, Michael (Alderman); Bauman, Robert; Witkowski, Terry

Cc: Coggs, Milele; Lee, Chris

**Subject:** MATC Support for Ald. Coggs File 120737

Dear Members of the Zoning, Neighborhoods & Development Committee:

The District Board of Directors of Milwaukee Area Technical College (MATC) has asked me to notify you that the MATC Board voted unanimously at its December 18, 2012 meeting to support Alderwoman Coggs' substitute ordinance, File No. 120737, dealing with city financial assistance to for-profit institutions of higher education or to developers of projects including such institutions.

I am attaching the agenda for the December 18, 2012 MATC Board meeting, which contains the Resolution adopted by the Board. Please look at page 86 of the attachment for the Resolution.

We understand that Alderwoman Coggs' proposed ordinance (File No. 120737) will be on your committee agenda next Tuesday, January 29, 2013. We appreciate her diligence in proposing this ordinance, and would appreciate your support for this proposed ordinance when it comes before your committee for consideration next Tuesday.

Please feel free to contact me with any questions. Thank you for your consideration.

Tim

## Tim Elverman

**Hubbard Wilson & Zelenkova, LLC** 

706 N. Milwaukee St. Milwaukee, WI 53202 Mobile: 414/429-2012 telverman@hwz-gov.com



#### **MATC Vision**

MATC is a premier, comprehensive technical college that provides excellence in education to enrich, empower and transform lives in our community

December 14, 2012

NOTICE TO RESIDENTS OF THE MILWAUKEE AREA TECHNICAL COLLEGE DISTRICT, WISCONSIN

A regular open meeting\* of the MILWAUKEE AREA TECHNICAL COLLEGE DISTRICT BOARD, WISCONSIN, will be held in the BOARD ROOM, ROOM M210, of MILWAUKEE AREA TECHNICAL COLLEGE, 700 WEST STATE STREET, MILWAUKEE, WISCONSIN, on TUESDAY, DECEMBER 18, 2012, beginning at 5:00 P.M. The agenda\*\* for said meeting is presented as follows:

- A. Roll Call
- B. Compliance with the Open Meetings Law
- C. Approval of Minutes
  - C-1 Regular Board Meeting: November 27, 2012
- D. Comments from the Public
- E. Approval of Consent Agenda Items

FPO-2 Bills – November 2012

Bills – By Check Number

Bills - By Payee

Bills – Checks Exceeding \$2,500

Bills - Channels 10/36

Voided Checks Student Activities

FPO-3 Financial Report — November 2012

FPO-4 Human Resources Report

#### FPO-5 **Procurement Report**

#### I. **External Contracts** None.

#### II. **Procurements**

Advertising Expenditures for Milwaukee Public TV

November	Actual	\$20,941.08	Minority Media Percentage was 7 %
December	Estimated	\$10,587.34	Minority Media Percentage is 10-12%
January	Estimated	\$8,000.00	Minority Media Percentage is 10-12%

Advertising Expenditures for MATC

November	Actual	\$45,335.74	Minority Media Percentage was 24%
December	Estimated	\$29,154.58	Minority Media Percentage is 10-12%
January	Estimated	\$40,985.03	Minority Media Percentage is 10-12%

#### III. **Contracts for Services**

Three Defibrillator Systems (Change order)

Zoll Medical Group Chelmsford, MA. \$79,745.82

## IV. Construction Contracts

## RENOVATION AND REMODELING

Downtown Main Campus-Remodeling Specified Areas Absolute Construction Enterprises, Inc. Racine, WI \$289,000.00\*

#### ٧. Lease Agreements None.

#### F. **Chairperson's Report**

- G. **President's Report**
- Н. **Student Government Report**
- l. **Legislative Matters Report**

## **Action Items**

- **I-1** Resolution in Support of City of Milwaukee Ordinance No. 120737
- MATC Legislative Advocacy Plan for 2013-2014 **I-2**

- J. Public Television Committee Report
- K. Education, Services, and Institutional Relations Committee Report

## **Action Item**

ESIR-2 Resolution (E0056) to Approve Concept Review of Program Titled Truck Driver (30-458-1)

## L. Finance, Personnel, and Operations Committee Report

#### **Action Item**

FPO-6 Approval of Memorandum of Understanding between Milwaukee Area Technical College and the Milwaukee Area Technical College Foundation, Inc.

#### Information Items

- FPO-7 Budget Variance Report Five Months Year-to-Date Ended November 30, 2012, FY2012-2013
- FPO-8 Milwaukee Area Technical College District Fiduciary Fund MATC Post-Employment Benefits (OPEB) Trust Report November 2012

## M. Miscellaneous Items

- 1. Communications and Petitions
- 2. Information Items

#### N. Old Business/New Business

- Future Agenda Items
- 2. Date of Next Meeting:

Tuesday, January 22, 2013 5:00 p.m. Regular Board Meeting, Downtown Milwaukee Campus, Board Room M210

- O. Discussion Regarding Leasing Opportunities of Everest College Building\*\*\*
- P. Board may Reconvene into Open Session to Take Action on Matters Discussed in Closed Session under Items O.

- \* This meeting may be conducted in part by telephone. Telephone speakers will be available to allow the public to hear those parts of the proceedings that are open to the public.
- \*\* Action may be taken on any agenda item, whether designated as an action item or not. Agenda items may be moved into Closed Session for discussion when it becomes apparent that a Closed Session is appropriate under Section 19.85 of the Wisconsin Statutes. The board may return into Open Session to take action on any item discussed in Closed Session.
- \*\*\* It is anticipated that this item may be discussed in Closed Session pursuant to Section 19.85 (e) of the Wisconsin Statutes.



C-1

# MILWAUKEE AREA TECHNICAL COLLEGE DISTRICT BOARD MILWAUKEE, WISCONSIN November 27, 2012

#### **CALL TO ORDER**

The regular monthly meeting of the Milwaukee Area Technical College District Board was held in Open Session on Tuesday, November 27, 2012, and called to order by Chairperson Wilson at 5:02 p.m. in the Board Room, Room M210, at the Downtown Milwaukee Campus of Milwaukee Area Technical College.

#### ITEM A. ROLL CALL

Present: David Dull; Melanie Holmes; Michael Katz; Graciela

Maizonet; Kurt Wachholz; Bobbie Webber and Ann Wilson. José Pérez arrived at 5:08 p.m. and Lauren

Baker arrived at 5:18 p.m.

#### ITEM B. COMPLIANCE WITH THE OPEN MEETINGS LAW

Discussion Chairperson Wilson indicated that proper notice of the meeting had

been given in compliance with the Wisconsin Open Meetings Law.

ITEM C. APPROVAL OF MINUTES

C-1 Regular Board Meeting: October 23, 2012 C-2 Special Board Meeting: November 12, 2012

Motion It was moved by Mr. Webber, seconded by Mr. Katz, to approve the

minutes of the Regular Board Meeting: October 23, 2012; and the Special

Board Meeting: November 12, 2012.

Action Motion approved.

#### ITEM D. COMMENTS FROM THE PUBLIC

Discussion

Michael Rosen, president, AFT Local 212, thanked the board for directing administration to open contract negotiations with AFT Local 212. He also praised Officer Sam Lenda, MATC graduate and current employee, for his actions during the Sikh Temple massacre.

Sue Silverstein, AFT Local 212, recounted her history as an MATC student and her career as an instructor in the WTCS System.

#### ITEM E. APPROVAL OF CONSENT AGENDA ITEMS

FPO-2 Bills – October 2012

FPO-3 Financial Report – October 2012

**FPO-4** Human Resources Report

**FPO-5** Procurement Report

Motion It was moved by Mr. Katz, seconded by Mr. Webber, to approve the

Consent Agenda.

Action Motion approved.

## ITEM F. CHAIRPERSON'S REPORT

#### Discussion

Chairperson Wilson:

- Read resolution recognizing Linda McGuire's service to the board.
- Participated in the Diversity Council's Summit.
- Encouraged board members to attend Winter Commencement.

#### Information Item

## F-1 Foundation Report

#### Discussion

Dr. Burke gave highlights of the November 15, 2012, MATC Foundation Board Meeting:

- Golfing for Scholarships event netted nearly \$40,000 to be awarded in scholarships in spring and fall semesters in 2013.
- Foundation Board approved the Memorandum of Understanding between MATC and the foundation.
- Introduced Christine McGee, director of MATC Foundation, who
  presented to the board a number of dashboard indicators which
  will measure the progress of reaching the financial goals of the
  foundation.

#### ITEM G. PRESIDENT'S REPORT

#### Discussion

Dr. Burke:

- Reported receiving the Wisconsin Forward Feedback Report.
- Announced that the I94 corridor reconstruction project will likely maintain both the 60<sup>th</sup> and 70<sup>th</sup> street ramp in West Allis.
- Represented MATC at the following:
  - Business Journal Roundtable of Milwaukee College Presidents
  - Panelist at UEDA's 11<sup>th</sup> Annual Community Development Summit at Manpower
  - o Be Bold Summit 2
  - o MMAC "Building the Skills Gap" Meeting
  - LULAC Scholarship Event
  - Voces de la Frontera Annual Gala
- Thanked faculty and staff for hosting the annual "Open House".
- Participated in the Phi Theta Kappa National Technical Honor Society Honoree Induction.
- Introduced Paul Gabriel, executive director of the Wisconsin Technical College District Boards Association, who spoke to the board about its mission.

#### ITEM H. STUDENT GOVERNMENT REPORT

#### Discussion

Ms. Staab:

- Reported on the following student activities:
  - o Recognition of new club, Imaginative Fiction.
  - o Approval of funds for annual Green Energy Summit.
  - o Approval of Student Accident Insurance fee.
- Reported on the following district-wide events:
  - Open House.
  - National Center for Student Leadership Conference (NCSL).
  - American Student Association of Community Colleges Conference (ASACC).
  - Tribute to Veterans.

#### ITEM I. LEGISLATIVE MATTERS REPORT

#### Discussion

Ms. Baker gave highlights of the November 15, 2012, Legislative Task Force Committee meeting:

- Federal Issues
  - Federal Elections.
- State Issues
  - State Elections.
  - 2013-2014 Legislative Advocacy Plan.

## Milwaukee Area Technical College District Board November 27, 2012 Page 4

- West Allis Entry and Exit Ramps.
- Local Issues
  - Milwaukee County Budget Amendment Regarding Food Service.

#### ITEM J. PUBLIC TELEVISION COMMITTEE REPORT

Discussion

Ms. Holmes gave highlights of the November 20, 2012, Public Television Committee meeting.

## **Policy Approvals**

- J-1 Revised Policy I0505 WMVS/WMVT Affirmative Action and EEO Policy
- J-2 Revised Policy A0104-B FCC Responsibilities for MATC Board Members
- J-3 Revised Policy A0111-A Areas of Responsibility of District Board Committees
- J-4 Revised Policy I0102 MATC Board Oversight and Financial Support of WMVS/WMVT
- J-5 Revised Policy I0410 Public Service Announcements (PSAs)
- J-6 Revised Policy I0100 Public TV Stations

Motion

It was moved by Mr. Wachholz, seconded by Mr. Webber to approve Revised Policy I0505 – WMVS/WMVT Affirmation Action and EEO Policy; Revised Policy A0104-B – FCC Responsibilities for MATC Board Members; Revised Policy A0111-A – Areas of Responsibilities of District Board Committees; Revised Policy I0102 – MATC Board Oversight and Financial Support of WMVS/WMVT; Revised Policy I0410 – Public Service Announcements (PSAs); and Revised Policy I0100 – Public TV Stations.

Action Motion approved.

Milwaukee Area Technical College District Board November 27, 2012

Page 5

ITEM K. EDUCATION, SERVICES, AND INSTITUTIONAL RELATIONS COMMITTEE REPORT

Discussion Ms. Baker gave highlights of the November 19, 2012, Education,

Services, and Institutional Relations Committee meeting.

**Action Items** 

ESIR-2 Resolution to Approve Scope Proposal For Program

Titled Barbering (31-502-5)

Motion It was moved by Ms. Baker, seconded by Mr. Webber, to approve

Resolution to Approve Scope Proposal For Program Titled Barbering

(31-502-5).

Action Motion approved.

ITEM L. FINANCE, PERSONNEL AND OPERATIONS COMMITTEE

**REPORT** 

Discussion Mr. Katz gave highlights of the November 26, 2012, Finance,

Personnel, and Operations Committee meeting.

**Action Items** 

FPO-7 Resolution (F0014-11-12) Authorizing the Issuance of

\$1,500,000 General Obligation Promissory Notes, Series 2012-2013(G) of Milwaukee Area Technical

College District, Wisconsin

Motion It was moved by Mr. Katz, seconded by Mr. Webber, to approve

Resolution (F0014-11-12) Authorizing the Issuance of \$1,500,000 General Obligation Promissory Notes, Series 2012-2013(G) of

Milwaukee Area Technical College District, Wisconsin.

Action Motion approved, the roll call vote being as follows:

Ayes: Baker, Dull, Holmes, Katz, Maizonet, Pérez, Wachholz,

Webber, and Wilson – 9.

Noes: None.

# Milwaukee Area Technical College District Board November 27, 2012

Page 6

FPO-8 Resolution (F0015-11-12) to Revise Fiscal Year 2012-2013 Renovation/Remodeling (Capital) Projects)

Motion It was moved by Mr. Katz, seconded by Ms. Holmes, to approve

Resolution (F0015-11-12) to Revise Fiscal Year 2012-2013

Renovation/Remodeling (Capital) Projects).

Action Motion approved, the roll call vote being as follows:

Ayes: Dull, Holmes, Katz, Maizonet, Pérez, Wachholz, Webber,

Baker, and Wilson – 9.

Noes: None.

FPO-9 Resolution (F0016-11-12) to Approve FY2012-2013

**Budget Modification** 

Motion It was moved by Mr. Katz, seconded by Mr. Webber, to approve

Resolution (F0016-11-12) to Approve FY2012-2013 Budget

Modification.

Action Motion approved.

FPO-10 Resolution (F0017-11-12) to Approve FY2011-2012

**Comprehensive Annual Financial Report** 

**FPO-11** Approval of Management Letter

FPO-12 Approval of Single Audit

Motion It was moved by Mr. Katz, seconded by Ms. Holmes to approve

Resolution (F0017-11-12) to Approve FY2011-2012 Comprehensive

Annual Financial Report; Approval of Management Letter; and

Approval of Single Audit.

Action Motion approved.

**Discussion Items** 

FPO-13 Milwaukee Area Technical College Preliminary FY2013-

2014 Budget Assumptions

Discussion Mr. Katz reviewed the Preliminary FY2013-2014 Budget

Assumptions.

# Milwaukee Area Technical College District Board November 27, 2012

Page 7

L-1 Advisory Audit Committee Report.

Discussion

Mr. Katz reviewed the Advisory Audit Committee Report.

Information Items

FPO-14 Budget Variance Report Four Months Year-to-Date Ended October 31, 2012, FY2012-2013

FPO-15 Milwaukee Area Technical College District Fiduciary Fund - MATC Post-Employment Benefits Trust October 2012

Discussion

Mr. Katz presented the items as information.

#### ITEM M. MISCELLANEOUS ITEMS

1. Communications and Petitions

None.

2. Information Items

None.

## ITEM N. OLD BUSINESS/NEW BUSINESS

1. Future Agenda Items

None.

2. Date of Next Meeting

Tuesday, December 18, 2012, 5:00 p.m. Regular Board Meeting, Downtown Milwaukee Campus, Board Room (M210).

# Milwaukee Area Technical College District Board November 27, 2012

Page 8

ITEM O. President's Quarterly Evaluation \*\*\*

Motion It was moved by Ms. Holmes, seconded by Mr. Webber to convene

into Closed Session pursuant to Sections 19.85(1)(c) of the Wisconsin Statutes to discuss Item O, President's Quarterly

Evaluation. The Board may reconvene into Open Session to take action on matters discussed in Closed Session under Item O.

Action Motion approved, the roll call vote being as follows:

Ayes: Holmes, Katz, Maizonet, Perez, Wachholz, Webber, Baker,

Dull and Wilson - 9

Noes: None.

Adjournment

The meeting adjourned at 7:15 p.m.

Respectfully submitted,

Lauren C. Baker Secretary

## Attachment FPO - 2

## **BOARD BILLS LIST**

The following bills are to be presented for approval at the meeting of the Milwaukee Area Technical College District Board, State of Wisconsin, to be held on 12-18-12.

Check No.	Company	For		Amount				
	BILLS PAYABLE RECAPITULATION							
	Month of November 2	2012						
Payments fo	or encumbrances and monthly expenditures v	vere made for the follo	owir	ng funds:				
(	General Fund	5,794,734.310						
;	Special Revenue Fund-Operational	132,293.620						
;	Special Revenue Fund-Non Aidable	46,458.310						
	Enterprise Fund	312,869.250						
(	Capital Projects Fund	2,699,212.740						
	Debt Service Fund	2,277,475.000						
	Internal Service Fund	1,834,588.660						
l	Public Television Fund	365,035.620						
	Total Expenditures	_	\$	13,462,668				

Chair

Secretary

## **BOARD BILLS LIST**

The following bills are to be presented for approval at the meeting of the Milwaukee Area Technical College District Board, State of Wisconsin, to be held on 12-18-12.

# Bank Transfer Payments November 2012

Humana Health and Dental Insurance Claims	\$ -
Humana Health and Dental Insurance Premiums	\$ 1,205,217.05
UMR Health Insurance Claims	\$ <u>-</u>
M & I Investment Management Fees	\$ 49.42
Bank Service Charges	\$ 676.62
Merchant Service Credit Card Fees	\$ 7,804.00
Wisconsin Retirement System	\$ 1,434,014.33
OPEB Trust Transfers	\$ -
Federal Payroll Tax	\$ 2,767,184.64
State Payroll Tax	\$ 608,574.24
State, County, and Stadium Sales Tax	\$ 29,992.67

# Debt Service Fund Wire Payments November 2012

<b>General Obligation Debt Series</b>	<u>Interest</u>	<u>Principal</u>
Series 2008-09L	222,625	2,000,000

			by (	BILL LIST Check No /30/12	Page 1	
Check Date	Check No	Vendor Name		Object Description	Object Amount	Check Amt
11/01/12 11/01/12 11/01/12 11/01/12	0003340 0003341 0003342 0003343	Kent Aschenbrenner Heidi Blossy Wilma L. Bonaparte Rochelle A. Cole	5201 5201 5201 5201	Travel Expenses Travel Expenses Travel Expenses	149.90 30.00 16.65 193.75	149.90 30.00 16.65 251.72
11/01/12 11/01/12 11/01/12 11/01/12 11/01/12 11/01/12 11/01/12 11/01/12 11/01/12 11/01/12 11/01/12 11/01/12 11/01/12 11/01/12 11/01/12 11/01/12 11/01/12 11/01/12 11/01/12 11/01/12 11/01/12 11/01/12 11/01/12 11/01/12 11/01/12 11/01/12 11/01/12 11/01/12 11/06/12 11/06/12	0003344 0003345 0003345 0003347 0003349 0003351 0003351 0003355 0003355 0003355 0003356 0003356	Robert J. Holland Daniel O. Inyang Heidi L. Katte Gloria Klimeck Kevin Kukowski Alfredo D. Luna Mona Schroeder-Beers Carolyn B. Spain Mari-Jo Travis Batzner Pest Managem Grunau Industrial Electroni Brennan Inc. J M Michael Best & Fried Milwaukee Area Tech Milwaukee Transport Nations Roof Richard F. Ammon Michael L. Burke Richard A. Cole Jr	5201 5201 5355 3411 5230 3411	Travel Expenses Travel Expenses Classroom & Lab Supp Travel Expenses Travel Expenses Travel Expenses Travel Expenses Travel Expenses Travel Expenses Other Contracted Ser Resd for Encumbrance Classroom & Lab Supp Resd for Encumbrance Legal Services Payable to OPEB Trus Commissions - Bus Other Contracted Ser Travel Expenses	209.21 126.02 71.04 106.56 10.00 232.66 122.00 47.230.00 1,759.89 12.500.00 25.000.00 97.342.74 4.517.00 432.00	73.31 338 67 54.00 209.21 126.02 71.04 106.56 10.00 232.66 122.00 47.230.00 1.759.89 12.500.00 25.000.00 25.000.74 4.517.00 4.32.00 15.54 371.23
11/06/12 11/06/12 11/06/12 11/06/12 11/06/12 11/06/12 11/06/12	0003366 0003367 0003368 0003369 0003370 0003371	Liddie M. Collins Jose A. Lozano Cynthia J. Rogers Cindy D. Secker Jill L. Shumpert Debra A. Wisniewski Absolute Constructio	5201 5201 5201 5201 5201 5668	Travel Expenses Seminars & Workshops Travel Expenses Travel Expenses Travel Expenses Travel Expenses Travel Expenses Travel Expenses Prayel Expenses Program Production Imprymnts/Remdling Resd for Encumbrance Equipment	292.00 55.00 31.08 24.42 95.74 1.225.00 7.372.46	292.00 55.00 31.08 24.42 95.74 1,225.00 224,270.19
11/06/12 11/06/12 11/06/12 11/06/12 11/06/12 11/06/12 11/06/12 11/06/12 11/06/12 11/06/12 11/06/12 11/06/12 11/06/12 11/06/12 11/06/12 11/06/12 11/06/12 11/06/12 11/06/12	0003373 0003375 0003376 0003376 0003378 0003378 0003382 0003382 0003383 0003383 0003383 0003383 0003383 0003383 0003383	B&H Photo Video Pro Batteries Plus LLC Cintas Corporation Creative Business In Dane's Machine Repai DEB Wholesale Inc Full Compass Systems Giddings Hawkins Humana Insurance Com Hurt Electric Inc Hy Test Safety Shoe Industrial Electroni Miller Baking Co Parts Hut Inc PB Communications LL RED the Uniform Tail Rundle Spence S&S Industrial Suppl	523864044552 553864044552 55555555555555555555555555555555	Resa for Encumbrance Equipment Maint. & Cust. Supp Other Contracted Ser Imprvmnts/Rendling Program Production Equipment Groceries-Resale Equipment Other Contracted Ser Dental Exp - Claums Imprvmnts/Rendling Production Supplies Classroom/Lab Eq Re Groceries-Resale Classroom & Lab Supp Imprvmnts/Rendling Production Supplies Maint. & Cust. Supp Classroom & Lab Supp	184.00 74.75 5.613.50 1.666.00 5.139.38 5.686.53 5.581.00 4.105.00 14.269.48 21.032.51 129.98 252.70 5.401.39 -38.92	13,217.90 184.00 74.75 5,613.50 1.666.00 5.139.38 5.686.53 5.581.00 4.105.00 14.269.48 21.032.51 129.98 252.70 5.401.39 144.30 2.920.00 411.78 668.61
11/06/12						

			by C	BILL LIST Check No '30/12	Page 2	
Check Date	Check No	Vendor Name		Object Description	Object Amount	Check Amt
11/06/12 11/08/12 11/08/12 11/08/12 11/08/12 11/08/12 11/08/12 11/08/12	0003392 0003395 0003396 0003397 0003398 0003399 0003400	Seeing the Word LLC ASC1 Robert W Baird & Co Baker Tilly Virchow Burkhart Constructio Cintas Corporation Creative Advertising Forest Incentives Lt	5355 5281 5970 5357 3411 5355 5711 5243 5259	Other Contracted Ser Classroom/Lab Eq Re Admin Exp-Debt Servi Professional & Consu Resd for Encumbrance Other Contracted Ser Supplies-Resale Other Supplies	1,920.00 138.94 31,250.00 18,000.00 165,545.57 1,692.08 4,649.18 380.50	1.920 00 131 99 31.250.00 18.000.00 165.545.57 149.50 1.692.08 5.029.68
11/08/12 11/08/12 11/08/12 11/08/12 11/08/12 11/08/12 11/13/12 11/13/12 11/13/12 11/13/12 11/13/12 11/13/12 11/13/12 11/13/12 11/13/12 11/13/12 11/13/12 11/13/12 11/13/12 11/13/12 11/13/12 11/13/12 11/13/12 11/13/12 11/13/12 11/13/12 11/13/12 11/13/12	0003402 0003403 0003405 0003405 0003405 0003410 0003412 0003415 0003415 0003415 0003416 0003415 0003416 000342 000342	Milwaukee Area Tech Moody's Investors Sv Northeast Wisconsin Paragon Development Service Wholesale In Tri City True Value Lauren C. Baker Michael D. Clark Ronald Fancher Alterra Coffee ASC1 Brailsford & Dunlave Burkhart Constructio C H Coakley & Co EduServe Internation Humana Insurance Com Integrys Energy Serv Kenmark Group Member Benefits Inc Miller Baking Co PDQ Tooling Inc	4831 59840 5587138 557138 552079 452004 5522079 452004 552811 34411 34411 34411 5547204 557204 557204 557204 557204 557204 557204 557204 557204 557204 557204 557204 557204 557204 557204 557204 557204 557204 557204 557204 557204 557204 557204 557204 557204 557204 557204 557204 557204 557204 557204 557204 557204 557204 557204 557204 557204 557204 557204 557204 557204 557204 557204 557204 557204 557204 557204 557204 557204 557204 557204 557204 557204 557204 557204 557204 557204 557204 557204 557204 557204 557204 557204 557204 557204 557204 557204 557204 557204 557204 557204 557204 557204 557204 557204 557204 557204 557204 557204 557204 557204 557204 557204 557204 557204 557204 557204 557204 557204 557204 557204 557204 557204 557204 557204 557204 557204 557204 557204 557204 557204 557204 557204 557204 557204 557204 557204 557204 557204 557204 557204 557204 557204 557204 557204 557204 557204 557204 557204 557204 557204 557204 557204 557204 557204 557204 557204 557204 557204 557204 557204 557204 557204 557204 557204 557204 557204 557204 557204 557204 557204 557204 557204 557204 557204 557204 557204 557204 557204 557204 557204 557204 557204 557204 557204 557204 557204 557204 557204 557204 557204 557204 557204 557204 557204 557204 557204 557204 557204 557204 557204 557204 557204 557204 557204 557204 557204 557204 557204 557204 557204 557204 557204 557204 557204 557204 557204 557204 557204 557204 557204 557204 557204 557204 557204 557204 557204 557204 557204 557204 557204 557204 557204 557204 557204 557204 557204 557204 557204 557204 557204 557204 557204 557204 557204 557204 557204 557204 557204 557204 557204 557204 557204 557204 557204 557204 557204 557204 557204 557204 557204 557204 557204 557204 557204 557204 557204 557204 557204 557204 557204 557204 557204 557204 557204 557204 557204 557204 557204 557204 557204 557204 557204 557204 557204 557204 557204 557204 557204 557204 557204 557204 557204 557204 557204 557204 557204 557204 557204 557204 557204 557204 557204 557204 557204 557204 557204 557204 557204 557204 55720	Postage Aux. Serv. Rev No Admin Exp-Debt Servi Equipment Equipment Supplies-Resale Maint. & Cust. Supp Travel Expenses Parking Citation - N Travel Expenses Groceries-Resale Classroom/Lab Eq Re Resd for Encumbrance Resd for Encumbrance Imprvmnts/Remdling Resd for Encumbrance Dental Exp - Claims Gas Supplies-Resale Other Supplies Groceries-Resale Classrm/Lab Equip Classroom & Lab Supp	1,900.00 10,850.00 15,756.33 2.093.00 13,538.67 28.12 142.08 25.00 139.86 1,894.13 406.11 24.224.64 8.117.10 14.880.00 18.800.00 22.236.00 16.776.40 52.75 1.240.05 1.006.74 466.00 623.40	1.900.00 10.850.00 15.756.33 2.093.00 13.403.29 28.12 142.08 25.00 139.86 48.17.10 14.880.00 12.224.64 8.117.10 14.880.00 12.236.00 16.776.40 52.75 1.240.05 1.006.74 1.089.40
11/13/12 11/13/12 11/13/12 11/13/12 11/15/12 11/15/12 11/15/12 11/15/12 11/15/12 11/15/12 11/15/12 11/15/12 11/15/12 11/15/12 11/15/12 11/15/12 11/15/12 11/15/12 11/15/12 11/15/12 11/15/12 11/15/12 11/15/12 11/15/12 11/15/12 11/15/12 11/15/12 11/15/12 11/15/12 11/15/12 11/15/12 11/15/12 11/15/12 11/15/12 11/15/12 11/15/12 11/15/12 11/15/12 11/15/12 11/15/12 11/15/12 11/15/12 11/15/12 11/15/12 11/15/12 11/15/12 11/15/12 11/15/12 11/15/12 11/15/12 11/15/12 11/15/12 11/15/12 11/15/12 11/15/12 11/15/12 11/15/12 11/15/12 11/15/12 11/15/12 11/15/12 11/15/12 11/15/12 11/15/12 11/15/12 11/15/12 11/15/12 11/15/12 11/15/12 11/15/12 11/15/12 11/15/12 11/15/12 11/15/12 11/15/12 11/15/12 11/15/12 11/15/12 11/15/12 11/15/12 11/15/12 11/15/12 11/15/12 11/15/12 11/15/12 11/15/12 11/15/12 11/15/12 11/15/12 11/15/12 11/15/12 11/15/12 11/15/12 11/15/12 11/15/12 11/15/12 11/15/12 11/15/12 11/15/12 11/15/12 11/15/12 11/15/12 11/15/12 11/15/12 11/15/12 11/15/12 11/15/12 11/15/12 11/15/12 11/15/12 11/15/12 11/15/12 11/15/12 11/15/12 11/15/12 11/15/12 11/15/12 11/15/12 11/15/12 11/15/12 11/15/12 11/15/12 11/15/12 11/15/12 11/15/12 11/15/12 11/15/12 11/15/12 11/15/12 11/15/12 11/15/12 11/15/12 11/15/12 11/15/12 11/15/12 11/15/12 11/15/12 11/15/12 11/15/12 11/15/12 11/15/12 11/15/12 11/15/12 11/15/12 11/15/12 11/15/12 11/15/12 11/15/12 11/15/12 11/15/12 11/15/12 11/15/12 11/15/12 11/15/12 11/15/12 11/15/12 11/15/12 11/15/12 11/15/12 11/15/12 11/15/12 11/15/12 11/15/12 11/15/12 11/15/12 11/15/12 11/15/12 11/15/12 11/15/12 11/15/12 11/15/12 11/15/12 11/15/12 11/15/12 11/15/12 11/15/12 11/15/12 11/15/12 11/15/12 11/15/12 11/15/12 11/15/12 11/15/12 11/15/12 11/15/12 11/15/12 11/15/12 11/15/12 11/15/12 11/15/12 11/15/12 11/15/12 11/15/12 11/15/12 11/15/12 11/15/12 11/15/12 11/15/12 11/15/12 11/15/12 11/15/12 11/15/12 11/15/12 11/15/12 11/15/	0003426 0003429 0003429 0003430 0003445 0003446 0003445 0003451 000345 000345 000345 000345 000345 000345 000345 000345 000345	Rundle Spence Safeway Pest Mgmt Co Service Wholesale In Stericycle Inc T Y Design Studio LL Michael J. Ritter Air Supply Systems I Electronics Research G&K Services Hurt Electric Inc Miller Baking Co Nations Roof Paragon Development PB Communications LL QBF Service Wholesale In Service Wholesale In Service Wholesale In Robert C. Barton Catherine A. Bohte Sandra Both Barbara A. Bretl Michael Brever Edward J. Bushman	53515533553553553555555555555555555555	Maint. & Cust. Supp Other Contracted Ser Supplies-Resale Other Contracted Ser Other Contracted Ser Other Supplies Other Contracted Ser Resd for Encumbrance Operating Supplies Other Contracted Ser Groceries-Resale Resd for Encumbrance Equipment Imprymnts/Remdling Printing & Duplicati Supplies-Resale Supplies-Resale Supplies-Resale Travel Expenses Travel Expenses Travel Expenses Travel Expenses Travel Expenses	3.87 600.00 2.892.27 36.73 3.330.00 463.13 691.34 541.44 634.70 1.765.88 18.156.87 53.172.00 2.280.00 1.553.04 241.72 1.036.54 62.16 281.07 169.13 389.58 128.66 167.61	3 87 600 00 2 892 27 36.73 3 330 00 75.00 463.13 691.34 614.44 634.70 1,765.88 18.155.87 53.172.00 1,553.472.00 2,280.00 1,553.472.00 2,281.07 621.72 1,036.54 621.72 1,036.54 621.72 1,036.54 621.72 1,036.54 621.72 1,036.54 621.72

BOARD BILL LIST	Page	3
by Check No		
11/30/12		

Check Date	Check No	Vendor Name	Object Description	0 b j e c t Amoun t	Check Amt
11/20/12 11/20/12	0003465 0003466	Ronald Fancher Thomas P. Heraly	5201 Travel Expenses 5211 Seminars & Works 5201 Travel Expenses	72.15 hops 45.00 233.10	72.15 278.10
11/20/12 11/20/12 11/20/12 11/20/12 11/20/12 11/20/12 11/20/12 11/20/12 11/20/12 11/20/12 11/20/12 11/20/12 11/20/12 11/20/12 11/20/12 11/20/12 11/20/12 11/20/12 11/20/12 11/20/12 11/20/12	0003467 0003468 0003470 0003470 0003471 0003472 0003474 0003475 0003475 0003475 0003478 0003478 0003481 00034884 00034884 00034884	Vickie L. Hinds Kathleen G. Hohl Mark A. Kastelic Jose A. Lozano Lois H. Maurer Chris D. Michalski Justin E. Migliano Orlanda R. Quintanil Dean H. Schlueter Carrie S. Schoner Carrol J. Seaman Cynthia J. Steffen Dianne Strackbein Carol J. Timm Nancy J. Vrabec Ann Wilson Charles J. Wimmer Kathleen M. Worzalla Erwin A. Wuehr Fillinger Inc., A	5201 Travel Expenses 5201 Travel Expenses 4879 Parking Citation 5201 Travel Expenses 5201 Travel Expenses 5201 Travel Expenses 5201 Travel Expenses 5203 Books 5243 Other Supplies 5201 Travel Expenses	108 20 83 25 25 00 33 00 187 12 97 00 100 00 190 00 79 19 33 39 113 78 180 93 10 55 56 61 106 00 381 72 86 58	108.20 83.25 25.00 33.00 187.12 97.00 100.00 79.19 33.30 113.78 180.93 10.55 56.61 106.00 381.72 86.528 90.47
11/20/12 11/20/12 11/20/12 11/20/12 11/20/12 11/20/12 11/20/12 11/20/12	0003487 0003488 0003489 0003499 0003491 0003492 0003493	Auto Industrial Colo Avid Technology Inc Robert W Baird & Co Building Service Inc	5711 Supplies-Resale 5230 Classroom & Lab 5674 Technical Operat 5970 Admin Exp-Debt S 5840 Equipment 3411 Resd for Encumbr 5704 Groceries-Resale 5704 Other Contracted 5243 Other Supplies 5259 Postage	Supp 604.81 ions 1,204.29 ervi 12,750.00 16.625.00 ance 18,019.00 3,296.05	1,218,91 1,204,29 12,750,00 16,625,00 18,019,00 3,296,05 2,440,40 87,31
11/20/12 11/20/12 11/20/12 11/20/12 11/20/12 11/20/12 11/20/12 11/20/12 11/20/12 11/20/12 11/20/12 11/20/12 11/20/12 11/20/12 11/20/12 11/20/12 11/27/12 11/27/12 11/27/12	0003495 0003496 0003497 0003498 0003502 0003502 0003502 0003505 0003505 0003507 0003507 0003507 0003512 0003512 0003512 0003512	Humana Insurance Com Interstate Batteries J A Sparbel Corp Liberty Parts Team I Miller Baking Co Milwaukee Area Tech Milwaukee Area Tech Milwaukee Area Tech Milwaukee Area Tech Milwaukee Transport Occupational Health PB Communications LL Remel Inc Service Wholesale In Stay Lite Lighting I US Brands Linda Kanthack Mona Schroeder-Beers Joanne L. Williams Absolute Constructio Alterra Coffee Ardor Agency LLC Burkhart Constructio	5682 Dental Exp - Cla 5840 Equipment 3411 Resd for Encumbr 5281 Classroom/Lab Eq 5704 Groceries-Resale 2227 Payable to OPEB 1329 A/R Matc Foundat 4854 Commissions - Bu 5355 Other Contracted 5830 Imprvmnts/Remd1i 5230 Classroom & Lab 5711 Supplies-Resale 5830 Imprvmnts/Remd1i 5259 Postage 5201 Travel Expenses 5668 Program Producti 5668 Program Producti 5704 Groceries-Resale 5714 Resd for Encumbr 5704 Groceries-Resale 5355 Other Contracted	ims 20,406.50 ance 7,298.50 ance 1,197.31 . Re 234.95 . Trus 31.665.87 ion 750.00 s 2,925.50 ng 2,320.00 Supp 389.95 3,344.83 ng 1,265.00 643.91 23.31 23.31 59.40 on 1,700.00 ance 129.350.20	20,406.50 7,298.50 1,197.31 234.95 499.27 31,665.87 750.00 2,925.50 85.50 2,320.00 389.95 3,344.83 1,265.00 643.91 23.31 59.40 1.700.00 129.350.20 925.93 427.75 27,683.29

			by Ci	BILL LIST heck No 30/12	Page 4	
Check Date	Check No	Vendor Name		Object Description	Object Amount	Check Amt
11/27/12	0003519	CDW Government	5 2 4 3 5 2 5 0 5 8 4 0	Other Supplies Computer Hardware Equipment	32.45 0.00 147,770.92	177,263.89
11/27/12 11/27/12 11/27/12 11/27/12 11/27/12 11/27/12 11/27/12 11/27/12 11/27/12 11/27/12 11/27/12 11/27/12 11/27/12 11/27/12 11/27/12 11/27/12 11/27/12 11/27/12 11/27/12 11/27/12 11/29/12 11/29/12 11/29/12 11/29/12	0003520 0003521 0003522 0003523 0003525 0003525 0003527 0003528 0003530 0003530 0003530 0003531 0003530 0003530 0003530	Creative Advertising Dow Lohnes PLLC Duet Resource Group Humana Insurance Com Interstate Parking C Lurie Companies Inc Masstech Americas In Milwaukee Area Tech Milwaukee Area Tech Packerland Rent-A-Ma Paragon Development Rundle Spence Service Wholesale In Ultimate Refinishing West Payment Center Dean A. Mertins Margaret S. Steger ASCI Batzner Pest Managem Burkhart Constructio CDW Government	3411 57161 57161 57161 57161 57161 57161 57161 57161 57161 57161 57161 57161 57161 57161 57161 57161 57161 57161 57161 57161 57161 57161 57161 57161 57161 57161 57161 57161 57161 57161 57161 57161 57161 57161 57161 57161 57161 57161 57161 57161 57161 57161 57161 57161 57161 57161 57161 57161 57161 57161 57161 57161 57161 57161 57161 57161 57161 57161 57161 57161 57161 57161 57161 57161 57161 57161 57161 57161 57161 57161 57161 57161 57161 57161 57161 57161 57161 57161 57161 57161 57161 57161 57161 57161 57161 57161 57161 57161 57161 57161 57161 57161 57161 57161 57161 57161 57161 57161 57161 57161 57161 57161 57161 57161 57161 57161 57161 57161 57161 57161 57161 57161 57161 57161 57161 57161 57161 57161 57161 57161 57161 57161 57161 57161 57161 57161 57161 57161 57161 57161 57161 57161 57161 57161 57161 57161 57161 57161 57161 57161 57161 57161 57161 57161 57161 57161 57161 57161 57161 57161 57161 57161 57161 57161 57161 57161 57161 57161 57161 57161 57161 57161 57161 57161 57161 57161 57161 57161 57161 57161 57161 57161 57161 57161 57161 57161 57161 57161 57161 57161 57161 57161 57161 57161 57161 57161 57161 57161 57161 57161 57161 57161 57161 57161 57161 57161 57161 57161 57161 57161 57161 57161 57161 57161 57161 57161 57161 57161 57161 57161 57161 57161 57161 57161 57161 57161 57161 57161 57161 57161 57161 57161 57161 57161 57161 57161 57161 57161 57161 57161 57161 57161 57161 57161 57161 57161 57161 57161 57161 57161 57161 57161 57161 57161 57161 57161 57161 57161 57161 57161 57161 57161 57161 57161 57161 57161 57161 57161 57161 57161 57161 57161 57161 57161 57161 57161 57161 57161 57161 57161 57161 57161 57161 57161 57161 57161 57161 57161 57161 57161 57161 57161 57161 57161 57161 57161 57161 57161 57161 57161 57161 57161 57161 57161 57161 57161 57161 57161 57161 57161 57161 57161 57161 57161 57161 57161 57161 57161 57161 57161 57161 57161 57161 57161 57161 57161 57161 57161 57161 57161 57161 57161 57161 57161 57161 57161 57161 57161 57161 57161 57161 57161 57161 57161 57161 57161 57161 57161 57161 57161 5	Resd for Encumbrance Supplies-Resale Legal Services Equipment Building Rental Maint. & Cust. Supp Resd for Encumbrance Payable to OPEB Irus Other Contracted Ser Equipment Maint. & Cust. Supp Supplies-Resale Improvents/Remdling Resd for Encumbrance Other Supplies Other Supplies Classroom/Lab Eq. Re Other Contracted Ser Resd for Encumbrance Other Supplies	29, 460, 52 985, 90 692, 00 22, 450, 74 17, 068, 34 39, 933, 63 7, 000, 00 366, 204, 32 63, 832, 66 1, 741, 59 7, 596, 00 120, 14 8, 086, 88 2, 580, 00 1, 221, 74 8, 400 74, 99 635, 26 122, 00 100, 402, 90 44, 352, 51	985.90 692.00 22.450.74 17.068.34 39.933.63 7.500.00 7.000.00 316.204.32 63.832.66 1.741.59 7.596.00 1.19.72 8.086.88 2.580.00 1.221.74 84.00 74.90 603.50 100.402.90 46.683.01
11/29/12 11/29/12 11/29/12 11/29/12 11/29/12 11/29/12 11/29/12 11/29/12 11/29/12 11/01/12 11/01/12	0003555 0003556 0003557 0003559 0003559 0003560 0003562 0717145 0717146	Creative Constructor 5 Corners Full Compass Systems Giddings Hawkins Grunau Brennan Inc. J M Madison National Lif Service Wholesale In Action Express Inc Adelman Maintenance Airgas USA LLC	5841 3415 3415 53685 5285 53864 55287 5538 5538 5538 5538 5538 5538 5538 55	Equipment Resd for Encumbrance Other Contracted Ser Studio Equipment Rep Building Repairs Other Contracted Ser Building Repairs Life Insurance Pay Supplies-Resale Traffic Other Contracted Ser Classroom & Lab Supp Maint. & Cust. Supp	1,631,35 21,064,77 2,634,13 1,116,00 5,305,00 189,69 228,75 43,162,54 376,06 13,81 800,00 99,27 6,51	21,064.77 2,634.13 1,116.00 5,305.00 189.69 228.75 43.162.54 372.30 13.81 800.00 112.29
11/01/12 11/01/12 11/01/12	0717148 0717149 0717150	Gallagher, Arthur J. Badger Distributing Boelter Companies	5714 5442 5704 5714 3411	Classroom & Lab Supp Liability Insurance Groceries-Resale Classroom & Lab Supp Resd for Encumbrance	46.00 608.20 17.33	8,392.10 46.00 625.53
11/01/12 11/01/12 11/01/12 11/01/12 11/01/12 11/01/12 11/01/12 11/01/12 11/01/12	0717151 0717152 0717153 0717154 0717156 0717156 0717157 0717158 0717159	Career Youth Develop Community Playthings CEI Cook Co Inc. JF Double T Enterprises Eichenbaum & Associa FedEx Fitness First Flinn Scientific Inc	1340 5432 5840 5246 5355 5830 5270 5674 8	Acct Rec Advance to Uncoll Student Fee E Equipment Software Other Contracted Ser Imprvmnts/Remdling Advertising Traffic Classrm/Lab Equip. Classrm/Lab Equip.	8 . 6 6 8 . 4 0 -2 . 5 0 0 . 0 0 4 . 5 1 1 . 0 0 8 4 2 . 0 0 3 0 5 . 4 5 3 . 8 7 5 . 0 0 1 7 0 . 3 4 7 5 7 . 5 6 4 0 4 . 3 6	6,168.40 4,511.00 842.00 305.45 3,875.00 170.34 757.56 404.36

BOARD BILL LIST by Check No 11/30/12	Page 5

Check Date	Check No	Vendor Name	Object Description	0bject Amount	Check Amt
11/01/12 11/01/12 11/01/12	0717160 0717161 0717162	Armstrong, Frank G&D Thermal Supply C Graybar	5830 Imprvmnts/Remdling 5230 Classroom & Lab Supp 5840 Equipment 5238 Maint. & Cust. Supp 5280 Bullding Repairs	3,990.00 519.47 13,333.20 591.73 1,491.47	3,990.00 519.47 15,416.40
11/01/12 11/01/12 11/01/12 11/01/12 11/01/12 11/01/12 11/01/12	0717164 0717165 0717166 0717167 0717168 0717169 0717170 0717171	Schein, Henry Inc Industrial Controls Jeff Leen Farm Landauer Inc Medical College of W Milwaukee Urban Leag MSC Industrial Suppl National Ace Hardwar	5281 Classroom/Lab Eq. Re 5288 Maint. & Cust Supp 5704 Groceries-Resale 5714 Classroom & Lab Supp 5230 Classroom & Lab Supp 1340 Acct Rec Advance to 5230 Classroom & Lab Supp 5281 Classroom/Lab Eq. Re 5674 Technical Operations	1. 491. 47 1. 042. 24 2. 193 33 961 80 525 89 100 00 11 461 21 3. 178 40 322 92 65 43	1.042 24 2.193 33 961 80 525 89 100 00 11.461 21 3.178 40 388 35
11/01/12 11/01/12 11/01/12 11/01/12 11/01/12 11/01/12 11/01/12	0717172 0717173 0717174 0717175 0717176 0717177 0717178 0717179	National Ace Hardwar Nature's Nook Oklahoma Scoring Ser Orkin Phoenix Braille Inc Power Clean Janitori Publishers Diversifi Reinhart FoodService	5238 Maint & Cust. Supp 5830 Imprvmnts/Remdling 5243 Other Supplies 5355 Other Contracted Ser 5233 Books 5355 Other Contracted Ser 5260 Printing & Duplicati 5704 Groceries-Resale	2 4 4 6 6 323 20 526 00 134 07 504 00 2 650 00 8 022 67 662 64	24.46 6.323.20 526.00 134.07 504.00 2,650.00 8,022.67 910.57
11/01/12 11/01/12 11/01/12 11/01/12 11/01/12 11/01/12	0717180 0717181 0717182 0717183 0717184 0717185	ReNew Life Formulas Russel Metals Speedy Metals LLC State Industrial Pro Taliman Equipment Fisher Scientific	5714 Classroom & Lab Supp 5243 Other Supplies 5230 Classroom & Lab Supp 5230 Classroom & Lab Supp 5238 Maint, & Cust, Supp 5230 Classroom & Lab Supp 5230 Classroom & Lab Supp 5230 Other Supplies	247.93 303.60 359.70 6.558.15 932.43 959.71 611.27	303.60 359.70 6,558.15 932.43 959.71 641.06
11/01/12 11/01/12 11/01/12 11/01/12 11/01/12 11/01/12 11/01/12 11/01/12	0717186 0717187 0717188 0717188 0717189 0717190 0717191 0717192 0717193 0717194	Time Warner Cable United Parcel Servic United Way University of Wi-Mil Waste Management of West Allis Blueprint West Allis Historica WCCAA Wisconsin Dept of Ju	5454 Telephone 5675 Traffic 5211 Seminars & Workshops 1340 Acct Rec Advance to 5359 Waste Disposal 5230 Classroom & Lab Supp 5211 Seminars & Workshops 5220 Membership & Subscri 5356 Permits & License	179 90 40 22 10 00 34 390 84 1 742 25 97 40 40 00 75 00 1 870 00	179.90 40.22 10.00 34.390.84 1.742.25 97.40 40.00 75.00 2.080.00
11/06/12 11/06/12 11/06/12 11/06/12 11/06/12 11/06/12 11/06/12 11/06/12	0717199 0717200 0717201 0717202 0717203 0717204 0717205 0717206	AAT Salt & Distribut AT&T Badger State Industr BarCharts Inc Susanne E. Barthel Benz Oil Inc Boelter Companies Braeger	5243 Other Supplies 5358 Snow Removal 5454 Telephone 3411 Resd for Encumbrance 5707 New Book-Resale 5668 Program Production 5230 Classroom & Lab Supp 5840 Equipment 5230 Classroom & Lab Supp 5711 Supplies-Resale	210 00 776 16 813 20 12 442 00 42 21 3 400 00 301 03 2 779 69 232 37 621 51	776.16 813.20 12.442.00 42.21 3.400.00 301.03 2.779.69 853.88
11/06/12 11/06/12 11/06/12 11/06/12 11/06/12	0717207 0717208 0717209 0717210 0717211	C Coakley Relocation City of Milwaukee Clothes Clinic Inc Council for the Span DiscClonersPlus Inc	5830 Impromnts/Remdling 5355 Other Contracted Ser 5714 Classroom & Lab Supp 1340 Acct Rec Advance to 5243 Other Supplies	4,958.00 211.52 294.10 2,288.94 242.00	4,958.00 211.52 294.10 2,288.94 242.00

BOARD BILL LIST Page 6 by Check No 11/30/12									
Check Date	Check No	Vendor Name		Object Description	Object Amount	Check Amt			
11/06/12 11/06/12 11/06/12	0717212 0717213 0717214	Dueco Inc Ecker Envelope Inc Edward Don & Company	3411 5260 5714 5840	Resd for Encumbrance Printing & Duplicati Classroom & Lab Supp Equipment	69,905.00 3,803.70 119.95 6,035,33	69.905.00 3,803.70 6.155.28			
11/06/12 11/06/12 11/06/12 11/06/12 11/06/12	0717215 0717216 0717217 0717218 0717219	Emergency Medical Pr FedEx John A. Gurda Hein Electric Supply Honeywell	5230 5707 5668	Classroom & Lab Supp New Book-Resale Program Production Other Supplies Other Contracted Ser Imprymnts/Remdling	483.32 193.44 8,100.00 117.88 2,420.00 2,472.80	483.12 193.44 8,100.00 116.50 4,892.80			
11/06/12 11/06/12 11/06/12 11/06/12 11/06/12 11/06/12	0717220 0717221 0717222 0717223 0717224 0717225 0717226	Nadean L. Hooks Houghton Mifflin Har Hyman Enterprises LL MAILwaukee Mailing & Marchese Inc. v Mark's State Auto Bo John T. McGivern	5243 5243 5243 5282 5704 5676 5668	Other Supplies Other Supplies Other Supplies Off. General Eq. Rep Groceries-Resale Vehicle Supplies Program Production	69.00 667.60 971.96 934.42 13,516.99 1,597.85	69.00 667.60 971.96 934.42 13,516.99 1,597.85			
11/06/12 11/06/12 11/06/12 11/06/12 11/06/12 11/06/12 11/06/12 11/06/12 11/06/12	0717227 0717228 0717229 0717230 0717231 0717232 0717233 0717235 0717235	Medline Industries I Menards Milwaukee Achiever Milwaukee Chapter Na Milwaukee Employment Journal Sentinel Milwaukee Water Work Johnny R. Munoz National Educational	5 2 4 8 5 2 3 8 1 3 4 0 5 2 1 1 1 3 4 0 5 7 1 4 5 4 5 5 5 6 7 5 5 4 5 4	Classrm/Lab Equip. Maint. & Cust. Supp Acct Rec Advance to Seminars & Workshops Acct Rec Advance to Classroom & Lab Supp Water Program Production Traffic Telephone	6 24 28 82 1 659 72 225 00 13 365 91 118 30 15 195 81 900 00 30 00 128 00	6 . 24 28 . 82 1 . 659 . 72 225 . 00 13 . 365 . 91 118 . 30 15 . 195 . 81 . 900 . 00 . 30 . 00 12 . 8 . 00			
11/06/12 11/06/12 11/06/12 11/06/12 11/06/12 11/06/12 11/06/12 11/06/12	0717237 0717238 0717239 0717240 0717241 0717242 0717243 0717243 0717244	Pacific Telemanageme PaperThin Inc Marathon Ventures In Pepsi Beverages Comp Pepsi Beverages Comp Pest Patrol Co Inc Pick N Save Pritzlaff Wholesale Proforma Protanic Inc	5242 5704 5704 2324 5355 5243 5704 5243 5355	Operating Supplies Groceries-Resale Groceries-Resale Campus Cards Payable Other Contracted Ser Other Supplies Groceries-Resale Other Supplies Other Contracted Ser	4,575,00 499,11 26,124,25 4,847,50 112,00 450,00 5,893,01 1,028,60 590,00	4,575.00 499.11 26,124.25 4,847.50 112.00 450.00 5,893.01 1,028.60 599.00			
11/06/12 11/06/12 11/06/12	0717246 0717247 0717248	Publishers Diversifi QuadGraphics Inc Reinhart FoodService	5259 5260 5714 5704	Postage Printing & Duplicati Classroom & Lab Supp Groceries-Resale	311.69 6,597.33 6.90 609.96	311.69 6,597.33 616.86			
11/06/12 11/06/12 11/06/12	0717249 0717250 0717251	Ring & DuChateau Inc San-A-Care Inc Schindler Elevator C	5830 5238 5353 5355	Imprvmnts/Remdling Maint. & Cust. Supp Elevator P.M. Other Contracted Ser	4,260.00 1,138.22 428.51 4,584.07	4,260.00 1,138.22 5,012.58			
11/06/12 11/06/12 11/06/12 11/06/12	0717252 0717253 0717254 0717255	Sendiks Food Mkt Sign A Rama Social Development C Staples Advantage	5243 5230 5244 1340 5241	Other Supplies Classroom & Lab Supp Production Supplies Acct Rec Advance to Office Supplies	315 71 357 44 1 008 00 7 755 85 10 994 37	673,15 1,008.00 7,755.85 14,344.38			
11/06/12	0717256	Sysco Eastern Wiscon	5260 5243 5230 5704 5714	Printing & Duplicati Other Supplies Classroom & Lab Supp Groceries-Resale Classroom & Lab Supp	245 49 2,467.38 637.14 405.22 860.25	1,265 47			

BOARD BILL LIST	Page 7
by Check No 11/30/12	·

			11/	30/12		
	Check No	Vendor Name		Object Description	Object Amount	Check Amt
Date  11/06/12 0 11/06/12 0 11/06/12 0 11/06/12 0 11/06/12 0 11/06/12 0 11/06/12 0 11/06/12 0 11/06/12 0 11/06/12 0 11/06/12 0 11/08/12 0 11/08/12 0 11/08/12 0 11/08/12 0 11/08/12 0 11/08/12 0 11/08/12 0 11/08/12 0 11/08/12 0 11/08/12 0 11/08/12 0 11/08/12 0 11/08/12 0 11/08/12 0 11/08/12 0 11/08/12 0 11/08/12 0 11/08/12 0 11/08/12 0 11/08/12 0 11/08/12 0 11/08/12 0 11/08/12 0 11/08/12 0 11/08/12 0 11/08/12 0 11/08/12 0 11/08/12 0 11/08/12 0 11/08/12 0 11/08/12 0 11/08/12 0 11/08/12 0 11/08/12 0 11/08/12 0 11/08/12 0 11/08/12 0 11/08/12 0 11/08/12 0 11/08/12 0 11/08/12 0 11/08/12 0 11/08/12 0 11/08/12 0 11/08/12 0 11/08/12 0 11/08/12 0	No 0717257 0717258 0717259 0717261 0717263 0717263 0717265 0717265 0717271 0717277 0717277 0717277 0717278 0717278 0717280 0717280 0717280 0717280 0717281 0717288 0717288 0717288 0717288 0717288 0717288 0717288 0717288	Name United Parcel Servic United Parcel Servic US Postmaster Waste Management of Waukesha County Tech Werner Electric Supp Wide Eye Productions Wisconsin Technical Window to the World Adelman Maintenance Against the Clock Automatic Entrances PSI BakeMark USA LLC Cozzini Bros Inc Daily Reporter Publi Districts Mutual Ins Don Jacobs Edward Don & Company FedEx Finishmaster Inc General Communicatio Goodheart-Willcox Pu Grainger Hallman Lindsay Hallman Lindsay Iron Mountain ITU Inc JMB & Associates LLC Johnson Controls Inc piggly Wiggly #275	9999934831445701444433147001780055552241747030178005555555555555555555555555555555555	Object Description  Postage Postage Postage Waste Disposal Books Classrm/Lab Equip. Other Supplies Resd for Encumbrance Technical Operations Other Contracted Ser New Book-Resale Other Contracted Ser Equipment Classroom & Lab Supp Groceries-Resale Classroom & Lab Supp Groceries-Resale Classroom & Lab Supp Other Supplies Other Supplies Other Supplies Other Supplies Classroom & Lab Supp Other Supplies Classroom & Lab Supp Other Supplies Classroom & Lab Supp New Book-Resale Classroom & Lab Supp	Amount  172.62 31.54 3,800.00 622.83 54.00 1,124.91 150.82 7.800.00 2,650.00 2,279.57 639.62 2,861.00 1,030.48 8,065.92 2,861.00 1,350.51 92.00 1,4.28 20.00 1,4.28 20.00 542.78 466.35 218.79 69.15 22.541.00 63.41	Amt  172.62 31.54 3.800.00 622.83 1.153.68 7.800.00 2.650.00 4.25.00 2.279.57 639.62 2.861.00 9.096.40 1.568.57 92.00 14.28 20.00 542.78 466.35 218.79 278.79 278.79 278.79 278.79 278.79 278.79 278.79 278.79 278.79 278.79 278.79 278.79 278.79 278.79 278.79 278.79 278.79 278.79 278.79 278.79 278.79 278.79 278.79 278.79 278.79 278.79 278.79 278.79 278.79 278.79
11/08/12 0 11/08/12 0 11/08/12 0	)717293 )717294 )717295 )717296	McĞraw-Hill Companie Milwaukee Achiever Milwaukee Art Museum Milwaukee Courier	5707 1340 5658 5361 5243	New Book-Resale Acct Rec Advance to Other Expense Legal Services	200.20 1,652.30 2,500.00 71.22	200.20 1,652.30 2,500.00 142.44
11/08/12 0 11/08/12 0 11/08/12 0	)717297 )717298 )717299 )717300	Multicultural Commun Pearson Education In Pitney Bowes Reinhart FoodService	1340 5707 5259 5704 5714	Other Supplies Acct Rec Advance to New Book-Resale Postage Groceries-Resale Classroom & Lab Supp	1,598.23 1,204.19 193.11 18,660.07 4,752.53	1,598.23 1,204.19 193.11 23,412.60
11/08/12 0 11/08/12 0 11/08/12 0 11/08/12 0 11/08/12 0 11/08/12 0 11/08/12 0	0717301 0717302 0717303 0717304 0717305 0717306 0717306 0717307 0717308	Reinhart FoodService Ted J. Rulseh S&S Worldwide Inc Scantron Corporation SCRIP SAFE Security Professional Interpr Spanish Journal Tennant Sales & Serv Time Warner Cable	5243 5260 5355 5243	Postage Groceries-Resale Classroom & Lab Supp Groceries-Resale Classroom & Lab Supp Resd for Encumbrance Equipment Other Supplies Printing & Duplicati Other Contracted Ser Other Supplies Other Supplies Other Contracted Ser Telephone	3,804.62 734.91 1.288.96 3,382.30 490.47 2,133.40 558.00 45.00 307.48	4 . 5 3 9 . 5 3 1 . 2 8 8 . 9 6 3 . 3 8 2 . 3 0 4 9 0 . 4 7 2 . 13 3 . 4 0 4 5 . 0 0 3 0 7 . 4 8 1 . 0 0 8 . 5 5

			by Check No 11/30/12	rage v	
Check Date	Check No	Vendor Name	Object Description	Object Amount	Check Amt
11/08/12 11/08/12 11/13/12 11/13/12 11/13/12 11/13/12 11/13/12	0717310 0717311 0717396 0717397 0717398 0717399 0717400 0717401	Waste Management of World Fuel Services AccuWeather Ada Products Company Against the Clock Aircraft Spruce & Sp Airgas USA LLC Allcon LLC	5707 New Book-Resale	3,384.41 2,618.00 302.22 787.49 48.99 20.92 2,325.79 20,639.69	3,384.41 2,618.00 302.22 787.49 48.99 20.92 2,325.79 21,702.75
11/13/12 11/13/12 11/13/12	0717402 0717403 0717404	Apple Inc AT&T Balestrieri	5840 Equipment 5454 Telephone 3411 Resd for Encumbrance 5830 Imprymnts/Remdling	20,328.00 1,250.34 3,000.00 5,203.70	20,328.00 1,250.34 8,203.70
11/13/12 11/13/12 11/13/12 11/13/12 11/13/12 11/13/12 11/13/12 11/13/12 11/13/12	0717405 0717406 0717407 0717408 0717409 0717410 0717411 0717412 0717413	Boelter Companies C Coakley Relocation CA Solutions Inc Denise Callaway Reis Clothes Clinic Inc College Board Comdata Corporation Controll Forms Inc Dentsply North Ameri	3411 Resd for Encumbrance 5830 Imprvmnts/Remdling 5830 Imprvmnts/Remdling 5668 Program Production 5714 Classroom & Lab Supp 5243 Other Supplies 5282 Off. General Eq. Rep 5260 Printing & Duplicati 5230 Classroom & Lab Supp	997 10 426.25 6,129.45 200.00 251.62 15,015.00 2.39 532.12 -252.00	997.10 426.25 6.129.45 200.00 251.62 15.015.00 2.39 532.12 592.80
11/13/12 11/13/12 11/13/12 11/13/12 11/13/12 11/13/12 11/13/12 11/13/12 11/13/12 11/13/12 11/13/12 11/13/12 11/13/12	0717414 0717415 0717416 0717417 0717418 0717419 0717420 0717421 0717422 0717423 0717424 0717425 0717424	Edward Don & Company EMI Music Distributi Empire Fish Co European Imports Ltd Food Services Inc Four Star Beauty Sup General Beverage Sal Geopassive Developme Global GOV/ED Soluti Grainger Hardware Distributor Harland Technology S Heins Law Office LLC Hewlett Packard Comp	5243 Other Supplies 5704 Groceries-Resale 5704 Groceries-Resale 2324 Campus Cards Payable 5840 Equipment 5704 Groceries-Resale 5830 Imprvmnts/Remdling 5248 Classrm/Lab Equip 5238 Maint & Cust Supp 5230 Classroom & Lab Supp 5355 Other Contracted Ser 5361 Legal Services 5243 Other Supplies	1.761.68 320.99 9.25 17.250.00 686.30 13.079.50 624.81 58.93 7739.76 1.443.00 51.207.68	522.47 16.00 1.761.68 320.99 9.25 17.250.00 686.30 13.079.50 624.81 58.93 739.76 1.443.00 51.207.68
11/13/12 11/13/12 11/13/12 11/13/12 11/13/12 11/13/12 11/13/12 11/13/12 11/13/12 11/13/12 11/13/12 11/13/12 11/13/12 11/13/12	0717428 0717429 0717431 0717431 0717433 0717433 0717433 0717435 0717435 0717436 0717437	Hispanic Chamber of Independent Machine Integrity Environmen Jameco Jim Coleman Ltd Keystone Komet USA LLC Lakeside Internation Matheson Tri-Gas Inc Medcom Trainex Milwaukee County Journal Sentinel Munger Technical Ser Genuine Parts Compan Pinehold Gardens LLC	5230 Classroom & Lab Supp 5246 Software 5243 Other Supplies 5714 Classroom & Lab Supp	7, 190, 66 175, 00 193, 92 1, 100, 00 285, 93 49, 91 1, 928, 33 155, 34 58, 97 857, 42 1, 990, 00 607, 24 33, 54 75, 00 1, 066, 64 709, 05	175 00 193 92 1 100 00 285 93 49 91 1 928 33 155 34 58 97 857 42 1 990 00 607 24 33 56 75 69 1775 69

BOARD BILL LIST

Page 8

BOARD BILL LIST	Page	9
by Check No 11/30/12	_	

11/30/12							
Check Date	Check No	Vendor Name		Object Description	Object Amount	Check Amt	
Date  11/13/12 11/13/12 11/13/12 11/13/12 11/13/12 11/13/12 11/13/12 11/13/12 11/13/12 11/13/12 11/13/12 11/13/12 11/13/12 11/13/12 11/13/12 11/13/12 11/13/12 11/13/12 11/13/12 11/13/12 11/13/12 11/13/12 11/13/12 11/13/12 11/13/12 11/13/12 11/13/12 11/13/12 11/13/12 11/13/12 11/13/12 11/13/12 11/13/12 11/13/12 11/13/12 11/13/12 11/13/12 11/13/12 11/13/12 11/13/12 11/13/12 11/13/12 11/13/12 11/13/12 11/13/12 11/13/12 11/13/12 11/13/12 11/13/12 11/13/12 11/13/12 11/13/12 11/13/12 11/13/12 11/13/12 11/13/12 11/13/12 11/13/12 11/13/12 11/13/12 11/13/12 11/13/12 11/13/12 11/13/12 11/13/12 11/13/12 11/13/12 11/13/12 11/13/12 11/13/12 11/13/12 11/13/12 11/13/12 11/13/12	No 0717443 07177444 07177445 07177447 07177449 0717745 071745 0717453 0717454 0717456 0717456 0717456 0717466 0717466 0717466 0717466 0717467 0717467 0717467 0717467 0717467 0717478	PPG Architectural Fi Platt Construction I Positive Impact PPG Architectural Fi Gerard Randall Regency Janitorial S Reinhart FoodService Rinhart FoodService Reinhart FoodService Statellite Services L Sherwin Williams SkillSets Online SourceOne HealthCare St Joseph Inc SourceOne HealthCare St Joseph Inc Susan G. Hornshaw I Tapp Tropicana Chilled DS US Energy Services I Vanguard Computers I WACTE Conference Man Waste Management of We Energies Wisconsin Dept of Ju Wisconsin Kenworth Xpedx Young Dental Manufac AAA Acme Lock Co Inc Mustafa A. Albadawi AllData Ampco System Parking	81133 24143 80144 81133 81133 81133 81133 81133 81133 81133 81133 81133 81133 81133 81133 81133 81133 81133 81133 81133 81133 81133 81133 81133 81133 81133 81133 81133 81133 81133 81133 81133 81133 81133 81133 81133 81133 81133 81133 81133 81133 81133 81133 81133 81133 81133 81133 81133 81133 81133 81133 81133 81133 81133 81133 81133 81133 81133 81133 81133 81133 81133 81133 81133 81133 81133 81133 81133 81133 81133 81133 81133 81133 81133 81133 81133 81133 81133 81133 81133 81133 81133 81133 81133 81133 81133 81133 81133 81133 81133 81133 81133 81133 81133 81133 81133 81133 81133 81133 81133 81133 81133 81133 81133 81133 81133 81133 81133 81133 81133 81133 81133 81133 81133 81133 81133 81133 81133 81133 81133 81133 81133 81133 81133 81133 81133 81133 81133 81133 81133 81133 81133 81133 81133 81133 81133 81133 81133 81133 81133 81133 81133 81133 81133 81133 81133 81133 81133 81133 81133 81133 81133 81133 81133 81133 81133 81133 81133 81133 81133 81133 81133 81133 81133 81133 81133 81133 81133 81133 81133 81133 81133 81133 81133 81133 81133 81133 81133 81133 81133 81133 81133 81133 81133 81133 81133 81133 81133 81133 81133 81133 81133 81133 81133 81133 81133 81133 81133 81133 81133 81133 81133 81133 81133 81133 81133 81133 81133 81133 81133 81133 81133 81133 81133 81133 81133 81133 81133 81133 81133 81133 81133 81133 81133 81133 81133 81133 81133 81133 81133 81133 81133 81133 81133 81133 81133 81133 81133 81133 81133 81133 81133 81133 81133 81133 81133 81133 81133 81133 81133 81133 81133 81133 81133 81133 81133 81133 81133 81133 81133 81133 81133 81133 81133 81133 81133 81133 81133 81133 81133 81133 81133 81133 81133 81133 81133 81133 81133 81133 81133 81133 81133 81133 81133 81133 81133 81133 81133 81133 81133 81133 81133 81133 81133 81133 81133 81133 81133 81133 81133 81133 81133 81133 81133 81133 81133 81133 81133 81133 81133 81133 81133 81133 81133 81133 81133 81133 81133 81133 81133 81133 81133 81133 81133 81133 81133 81133 81133 81133 81133 81133 81133 81133 81133 81133 81133 81133 81133 81133 81133 81133	Object	Amount  1,707,12  180,853.40  2,795.54  417.87  200.00  880.00  57.31  446.97  791.67  518.64  357.63  1,210.88  11.441.99  4.455.92  528.00  4.941.50  4.93.89  4.900.00  224.58  62.00  60.000.00  224.58  62.00  60.000.00  224.58  62.00  60.000.00  224.55  62.00  60.000.00  24.55  62.00  60.000.00	Amt  1,707,12  180,853,40 2,795,54 417,87 417,87 50,000 504,28  791,67 554,40 4,198,51 15,897,91 528,00 4,941,50 4,941,50 62,00 60,000,00 224,58 62,00 60,000,00 4,821,28 800,00 4,821,28 525,50 1,977,20 16,04 21,00 759,59 138,03 1,791,90 598,66 75,00 234,00 1,322,14	
11/15/12 11/15/12 11/15/12 11/15/12	0717481 0717482 0717483 0717484	AT&T AT&T BBC Worldwide Americ Boelier Companies	5714	Classroom & Lab Supp	-21.32	37,666 43 184 95 700.00 343 65	
11/15/12 11/15/12 11/15/12 11/15/12 11/15/12 11/15/12 11/15/12 11/15/12 11/15/12	0717485 0717486 0717487 0717488 0717489 0717490 0717491 0717492 0717493	Boelter Companies Carquest Auto Parts Cassidy Technologies Luz M. Chavez Concensus Consulting Gloria Cortez Creative Diagnostics D&S Food Services In Unemployment Insuran	5 8 4 0 5 7 1 4 5 2 3 0 5 2 4 8 5 2 4 3 5 8 4 0 5 2 2 3 0 5 2 2 4 3 5 2 4 3 5 2 4 4 6	Equipment Classroom & Lab Supp Classroom & Lab Supp Classroom & Lab Supp Classroom & Lab Supp Other Supplies Equipment Other Supplies Classroom & Lab Supp Other Supplies Unemployment Insuran	364.97 281.57 171.14 1.592.65 75.00 5.491.50 75.00 3.093.96	281.57 171.14 1.582.65 75.00 5.491.50 75.00 3.093.96 192.70 11,285.13	

			b у С	BILL LIST heck No 30/12	Page 10	
Check Date	Check No	Vendor Name		Object Description	0 b j e c t Amount	Check Amt
11/15/12 11/15/12 11/15/12	0717494 0717495 0717496	Detroit Public Telev Eichenbaum & Associa ExxonMobil	5243 5840 5676 5243	Other Supplies Equipment Vehicle Supplies	16.00 64.560.00 576.41	16.00 64.560.00 661.41
11/15/12 11/15/12 11/15/12 11/15/12 11/15/12 11/15/12	0717497 0717498 0717499 0717500 0717501 0717502	Eyeon Software Inc FedEx Katheryn I. Fletes Wendy Gomez Grainger Graybar	5 8 4 0 5 7 0 7 5 2 4 3 5 2 3 8 5 8 4 0 5 2 3 8 5 2 4 3	Tquipment New Book-Resale Other Supplies Other Supplies Maint. & Cust. Supp Equipment Maint. & Cust. Supp	6,106.00 65.58 75.00 75.00 317.06 5,925.60 668.70	6,106,00 65,58 75,00 75,00 317,06 6,786,36
11/15/12 11/15/12 11/15/12 11/15/12 11/15/12 11/15/12 11/15/12 11/15/12 11/15/12 11/15/12 11/15/12 11/15/12 11/15/12	0717503 0717504 0717506 0717506 0717507 0717508 0717509 0717510 0717511 0717512 0717513 0717514 0717516	Grumman Butkus Assoc Hallman Lindsay Ariel E. Hartung Hay House Brian N. Her Kou Her Holming Fan & Fabric Hubbard Wilson & Zel ITU Inc Jimbo's Car Wash Dong Khang Gee Lee Jamie Lee Kathalina Lee Manuel Martinez	300333443307522244335555555555555555555555555555555	Imprymnts/Remdling Classroom & Lab Supp Other Supplies Other Supplies Other Supplies Other Supplies Imprymnts/Remdling Professional & Consu Other Contracted Ser Off. General Eq. Rep Other Supplies Other Supplies Other Supplies Other Supplies	2.185.00 701.32 75.00 1.826.00 75.00 2.625.00 5.000.00 96.50 99.75.00 75.00 75.00	2.185.00 701.32 75.00 1.826.00 75.00 2.625.00 5.000.00 96.50 97.500 75.00 75.00
11/15/12 11/15/12 11/15/12 11/15/12 11/15/12 11/15/12 11/15/12 11/15/12 11/15/12 11/15/12 11/15/12 11/15/12	0717517 0717519 0717520 0717521 0717522 0717523 0717523 0717524 0717526 0717527 0717527	milwaukee Sewing Milwaukee Urban Leag Minris Midwest James C. Murphy Nancy's Notions National League for QuadGraphics Inc Quick Fuel Rinderle Door Co Ring & DuChateau Inc	552284401 552284401 552284400 15522838 552245 552225 55338 552225 55338	Other Supplies Maint. & Cust. Supp Off. General Eq. Rep Equipment Acct Rec Advance to Classroom/Lab Eq. Re Other Supplies Other Supplies Membership & Subscri Printing & Duplicati Maint. & Cust. Supp Inpryumts/Remdling	75.00 43.76 1.148.73 3.906.00 1.935.17 762.01 762.01 296.29 2.075.00 6.388.61 4.843.93 1.052.14	75.00 43.76 1.148.73 3.906.00 1.935.17 762.01 75.00 296.29 2.075.00 6.388.61 4.843.93 1.052.14 650.00
11/15/12 11/15/12 11/15/12 11/15/12 11/15/12 11/15/12 11/15/12 11/15/12 11/15/12 11/15/12 11/15/12 11/15/12 11/15/12	0717531 0717533 0717533 0717533 0717533 0717535 0717535 0717538 0717538 0717538 0717534 0717541 0717544	San-A-Care Inc St Francis Auto Wrec Maikia Thao Teng Thao Song Thao-Xiong Time Warner Cable Time Warner Cable Fong Vang Jonathan Vang Zia Vang VEE Corporation Werner Electric Supp Whitefish Bay Cleane Wide Eye Productions Wisconsin News Track	522443 522443 552245 552245 552245 552245 552243 552243 552243 552243 552243 552243 552243 552243 552243 552243 5522443	Other Supplies Equipment Vehicle Supplies Equipment New Book-Resale Other Supplies Improve Supplies Improve Supplies Other Supplies	1,405,99 75,00 75,00 75,00 109,95 179,95 75,00 75,00 8,000,00 291,72 243,53 1,157,19 315,00	1,465 99 125 00 75 00 75 00 75 00 75 00 75 00 109 95 179 95 75 00 75 00 288 80 243.53 1.157 19 315 00

	Page 11
•	
	LIST No

Check Date	Check No	Vendor Name		Object Description	Object Amount	Check Amt
11/15/12 11/15/12 11/15/12 11/20/12 11/20/12	0717545 0717546 0717547 0717552 0717553	Keng Xiong Vuepao Xiong Stephanie P. Yang Action Express Inc Airgas USA LLC	5243 5243 5243 5675 5230 5242	Other Supplies Other Supplies Other Supplies Traffic Classroom & Lab Supp Operating Supplies	75.00 75.00 75.00 13.81 994.83 6.20	75.00 75.00 75.00 13.81 1,001.03
11/20/12 11/20/12 11/20/12 11/20/12 11/20/12 11/20/12	0717554 0717555 0717556 0717557 0717558 0717559	American Film & Ampco System Parking Arbitrage Rebate Com Armstrong Medical Audio Video Distribu Auto Paint and Suppl	5230 5419	Classroom & Lab Supp Building Rental Accrued Irs Rebate Classroom & Lab Supp Videotape Supplies-Resale	393.34 3,675.00 24,450.00 793.66 567.00 2,562.22	393.34 3.675.00 24.450.00 793.66 567.00 5,364.70
11/20/12 11/20/12 11/20/12 11/20/12 11/20/12 11/20/12	0717560 0717561 0717562 0717563 0717564 0717565	Baker Pool Fitness & Ball Horticultural C Bruce Company of Wis Cardinal Health Career Youth Develop Carquest Auto Parts	5840 3411 5355 5230 1340 5230	Classroom & Lab Supp Equipment Resd for Encumbrance Other Contracted Ser Classroom & Lab Supp Acct Rec Advance to Classroom & Lab Supp	2,802.48 10,998.00 64.91 4,200.00 77.80 3,825.82 1,058.40	10.998.00 64.91 4.200.00 77.80 3.825.82 1.615.88
11/20/12 11/20/12 11/20/12 11/20/12	0717566 0717567 0717568 0717569	CCH Cengage Learning Central Steel & Wire Clothes Clinic Inc	5714 5230	Supplies-Resale New Book-Resale New Book-Resale Classroom & Lab Supp Classroom & Lab Supp Classroom & Lab Supp	557.48 1.247.76 5.940.51 2.026.27 269.43 12.35	1,247,76 5,940.51 2,026.27 281.78
11/20/12 11/20/12 11/20/12 11/20/12	0717570 0717571 0717572 0717573	Double T Enterprises Stewart Company, Dou Dunbar Armored Inc Edward Don & Company	5355 5711 5355 5714 5840	Other Contracted Ser Supplies-Resale Other Contracted Ser Classroom & Lab Supp Equipment	2,448.00 295.27 1,378.94 1,023.61 815.01	2.448.00 295.27 1.378.94 1.838.62
11/20/12 11/20/12 11/20/12 11/20/12	0717574 0717575 0717576 0717577	Eichenbaum & Associa Emergency Medical Pr Empire Fish Co FedEx	5704 5707 5675	Advertising Classroom & Lab Supp Groceries-Resale New Book-Resale Traffic	29,561.71 1,294.56 467.24 147.26 92.63	29,561.71 1,294.56 467.24 239.89
11/20/12 11/20/12 11/20/12 11/20/12 11/20/12 11/20/12 11/20/12 11/20/12 11/20/12 11/20/12 11/20/12 11/20/12 11/20/12 11/20/12 11/20/12 11/20/12 11/20/12	0717579 0717580 0717581 0717581 0717582 0717584 0717586 0717586 0717586 0717588 0717588 0717588 0717588 0717588	Finishmaster Inc Flinn Scientific Inc Forrer Business Inte FUJIFILM North Ameri Houghton Mifflin Hein Electric Supply Henricksen Hi-Line Inc JITU Inc Jackson MacCudden In Wiley & Sons Inc, Jo Kettering National S Learning Tree Intern M & H Industrial Ser Mainstage Theatrical MakeMusic! Matheson Tri-Gas Inc McGraw-Hill Companie	5248 5248 34107 57243 57243 55281 57243 55283 55283 55283 55243 55237 55237 55243	Classroom & Lab Supp Classrm/Lab Equip. Equipment Resd for Encumbrance New Book-Resale Other Supplies Equipment Classroom & Lab Supp Off. General Eq. Rep Resd for Encumbrance New Book-Resale Other Supplies Equipment Imprvmnts/Remdling Other Supplies Equipment Classroom & Lab Supp New Book-Resale Other Supplies	1, 274, 01 1, 275, 78 72, 289, 61 75, 743, 61 77, 20 25, 84 34, 197, 45 370, 83 178, 56 30, 104, 50 605, 00 5, 620, 00 5, 620, 00 875, 00 375, 00 375, 00 375, 00 375, 00 375, 00 375, 00 375, 00 375, 00 375, 00 375, 00 375, 00 375, 00 375, 00 375, 00 375, 00 375, 00 375, 00 375, 00 375, 00 375, 00 375, 00 375, 00 375, 00 375, 00 375, 00 375, 00 375, 00 375, 00 375, 00 375, 00 375, 00 375, 00 375, 00 375, 00 375, 00 375, 00 375, 00 375, 00 375, 00 375, 00 375, 00 375, 00 375, 00 375, 00 375, 00 375, 00 375, 00 375, 00 375, 00 375, 00 375, 00 375, 00 375, 00 375, 00 375, 00 375, 00 375, 00 375, 00 375, 00 375, 00 375, 00 375, 00 375, 00 375, 00 375, 00 375, 00 375, 00 375, 00 375, 00 375, 00 375, 00 375, 00 375, 00 375, 00 375, 00 375, 00 375, 00 375, 00 375, 00 375, 00 375, 00 375, 00 375, 00 375, 00 375, 00 375, 00 375, 00 375, 00 375, 00 375, 00 375, 00 375, 00 375, 00 375, 00 375, 00 375, 00 375, 00 375, 00 375, 00 375, 00 375, 00 375, 00 375, 00 375, 00 375, 00 375, 00 375, 00 375, 00 375, 00 375, 00 375, 00 375, 00 375, 00 375, 00 375, 00 375, 00 375, 00 375, 00 375, 00 375, 00 375, 00 375, 00 375, 00 375, 00 375, 00 375, 00 375, 00 375, 00 375, 00 375, 00 375, 00 375, 00 375, 00 375, 00 375, 00 375, 00 375, 00 375, 00 375, 00 375, 00 375, 00 375, 00 375, 00 375, 00 375, 00 375, 00 375, 00 375, 00 375, 00 375, 00 375, 00 375, 00 375, 00 375, 00 375, 00 375, 00 375, 00 375, 00 375, 00 375, 00 375, 00 375, 00 375, 00 375, 00 375, 00 375, 00 375, 00 375, 00 375, 00 375, 00 375, 00 375, 00 375, 00 375, 00 375, 00 375, 00 375, 00 375, 00 375, 00 375, 00 375, 00 375, 00 375, 00 375, 00 375, 00 375, 00 375, 00 375, 00 375, 00 375, 00 375, 00 375, 00 375, 00 375, 00 375, 00 375, 00 375, 00 375, 00 375, 00 375, 00 375, 00 375, 00 375, 00 375, 00 375, 00 375, 00 375, 00 375, 00 375, 00 375, 00 375, 00 375, 00 375, 00 375, 00 375, 00 375, 00 375, 00 375, 00 375, 00 375, 00 375, 00 375, 00 375, 00 375, 00 375, 00 375, 00 375, 00 375, 00 375, 00 375, 00 375, 00 375, 00 375, 00 375, 00 375, 00 375, 00 375, 00 375, 00 375,	1, 274, 01 1, 275, 78 72, 289, 61 75, 743, 61 77, 20 25, 84 34, 197, 45 370, 83 178, 56 30, 104, 50 605, 00 5, 620, 00 605, 00 328, 52, 00 328, 52, 00 328, 52, 00 328, 52, 00 4, 519, 95 2, 996, 92 1, 054, 44

BOARD BILL LIST by Check No 11/30/12

Page 12

			by (	BILL LIST Check No /30/12	Page 13	
Check Date	Check No	Vendor Name		Object Description	Object Amount	Check Amt
11/20/12 11/20/12 11/27/12 11/27/12 11/27/12 11/27/12 11/27/12 11/27/12 11/27/12	0717643 0717649 0717650 0717651 0717651 0717653 0717653 0717654 0717655	WI Ahead YRC AAA Acme Lock Co Inc ABB Inc ACD Direct Adecco Employment Se Advance Shade & Drap Association on Highe Air Cycle Corporatio Airgas USA LLC	5248 5217 5238 55708 3415 5840 5820 552350 5714	Classrm/Lab Equip. Seminars & Workshops New Book-Resale Maint. & Cust. Supp Resd for Encumbrance Other Contracted Ser Equipment Equipment Membership & Subscri Other Contracted Ser Classroom & Lab Supp Classroom & Lab Supp	1,048.41 70.00 603.53 124.23 227,252.00 68.58 4,746.00 5,685.00 295.00 428.00 440.23 35.84	70.00 603.53 124.23 227.252.00 68.58 4.746.00 5.685.00 428.00 476.07
11/27/12 11/27/12 11/27/12 11/27/12 11/27/12 11/27/12	0717657 0717658 0717659 0717660 0717661 0717662	Claudia Altamirano American Dental Supp Alsco American Time & Sign AT&T Mobility Ampco System Parking	5243	Other Supplies Classroom & Lab Supp Classroom & Lab Supp Imprympts/Remdling	60.00 93.71 940.76 1 282 02	60.00 93.71 940.76 1,282.02 147.47 162.00
11/27/12 11/27/12 11/27/12 11/27/12 11/27/12 11/27/12	0717663 0717664 0717665 0717666 0717667 0717668	Ampco System Parking Ampco System Parking Area Rental & Sales Aria Communications AT&T AT&T	5419	Telephone Program Production Other Supplies Building Rental Building Rental Special Occasions Other Contracted Ser Telephone Telephone	835.22 1,000.47	693.12 41.976.75 5.421.80 869.55 835.22 2.975.47
11/27/12 11/27/12 11/27/12 11/27/12 11/27/12	0717669 0717670 0717671 0717672 0717673	AT&T AVTECH Software Inc Badger Truck Center Mariperla Bautista Boelter Companies	5 4 5 4 5 8 4 0 5 2 3 8 5 2 4 3 5 7 1 4 3 4 1 1	Off. General Eq. Rep Telephone Equipment Maint. & Cust. Supp Other Supplies Classroom & Lab Supp Resd for Encumbrance	1,975.00 73.57 1,286.46 562.09 15.00 791.54 842.68	73.57 1.286.46 562.09 15.00 1,634.22
11/27/12 11/27/12 11/27/12 11/27/12 11/27/12 11/27/12 11/27/12 11/27/12 11/27/12 11/27/12 11/27/12 11/27/12 11/27/12 11/27/12 11/27/12 11/27/12 11/27/12 11/27/12	0717676 0717676 0717676 0717677 0717678 0717689 0717681 0717688 0717684 0717686 0717686 0717686 0717688	Denise Callaway Reis Caregiving Club Inc Carnegie Speech Comp Silvia Cervantes Teng Chang Chipewa Valley Tech City of West Allis Clothes Clinic Inc Convio Inc Corporate Design Int Cozzini Bros Inc Bartolome Cruz Maria M. Cruz Department of Health Eleticia Diaz Durham Ellis Pecan Eichenbaum & Associa Emergency Medical Pr	5 2 4 3 5 2 4 3 5 2 3 3 5 2 3 8 5 7 1 4 5 3 5 5 5 8 4 0 5 7 1 4 5 2 4 3 5 2 4 3	Program Production Professional & Consu Classroom & Lab Supp Other Supplies Books Maint. & Cust Supp Classroom & Lab Supp Other Contracted Ser Equipment Classroom & Lab Supp Other Supplies Groceries Resale Advertising Classroom & Lab Supp	100.00 3,000.00 1,250.00 60.00	100.00 3.000.00 1.250.00 40.00 75.00 42.00 176.13 230.06 1.060.00 45.232.40 46.00 45.00 150.00 60.00 49.81.10 40.685.00 6.490.00
11/27/12 11/27/12	0717692 0717693	Esch Power Equipment Martha Escobar	5243 5248 5355 5243	Other Supplies Classrm/Lab Equip. Other Contracted Ser Other Supplies	2,534.87 1,238.60 4.26 60.00	4.26 60.00

11/27/12	BDARD BILL LIST Page 14 by Check No 11/30/12							
11/27/12								
11/2//12 U/1//40 Fisher Scientific 5243 Other Supplies 143.53 440 5	11/27/12 11/27/12 11/27/12 11/27/12 11/27/12 11/27/12 11/27/12 11/27/12 11/27/12 11/27/12 11/27/12 11/27/12 11/27/12 11/27/12 11/27/12 11/27/12 11/27/12 11/27/12 11/27/12 11/27/12 11/27/12 11/27/12 11/27/12 11/27/12 11/27/12 11/27/12 11/27/12 11/27/12 11/27/12 11/27/12 11/27/12 11/27/12 11/27/12 11/27/12 11/27/12 11/27/12 11/27/12 11/27/12 11/27/12 11/27/12 11/27/12 11/27/12 11/27/12 11/27/12 11/27/12 11/27/12 11/27/12 11/27/12 11/27/12 11/27/12 11/27/12 11/27/12 11/27/12 11/27/12 11/27/12 11/27/12 11/27/12 11/27/12 11/27/12 11/27/12 11/27/12 11/27/12 11/27/12 11/27/12 11/27/12 11/27/12 11/27/12 11/27/12 11/27/12 11/27/12 11/27/12 11/27/12 11/27/12 11/27/12 11/27/12 11/27/12 11/27/12 11/27/12 11/27/12 11/27/12 11/27/12 11/27/12 11/27/12 11/27/12 11/27/12 11/27/12 11/27/12 11/27/12 11/27/12 11/27/12 11/27/12 11/27/12 11/27/12 11/27/12	07177699 07176990 07177699 07177699 07177701 07177701 07177703 07177703 07177708 07177708 07177708 07177708 07177708 07177710 07177710 07177710 07177711 07177711 07177711 07177710 07177710 07177710 07177710 07177710 07177710 07177722 0717722 0717722 0717722 0717722 0717733 0717733 0717733 0717733 0717733 0717733 07177733 0717733 0717733 0717733 0717733 0717733 0717733 0717733 0717733 0717733 0717733 0717733 0717733 0717733 0717733 0717733 0717733	Ferguson Enterprises Flag Center Maria C Flores Forrer Business Inte Lucila Fuentes Angela Garcia Hall Burce & Olson S Erin M. Hartung Henricksen Schein, Henry Inc Hewlett Packard Comp HMR Inc Hydro Flo Products I Marshall Hall #405 St Clair #304 JI Packard Kilgore Internationa Javier Loa Jill Machi John T. McGivern Med Worldwide Menards Menards Menards Milwaukee Employment Martha Montes Hmong Moua MSC Industrial Suppl Genuine Parts Compan Diana Picazo Platt Construction I Yanet Ramirez Gerard Randall Susan G. Rascon Reinhart FoodService RICOH Americas Corpo Rinderle Door Co Martha E. Rocha S&S Worldwide Inc Salesmaker Carts Sally Beauty Supply San-A-Care Inc Juana Sanchez School Specialty SEEK Careers/Staffin Service Express Inc	00310331130005833111388888800330831388441113011083020053338244444443455444114666432434444444345443454435444354443554443555555	Classroom & Lab Supp Imprymnts/Remdling Other Supplies Equipment Other Supplies Degal Services Other Supplies Equipment Classroom & Lab Supp Equipment Other Contracted Ser Maint. & Cust. Supp Other Supplies Program Production Classrm/Lab Equip Maint. & Cust. Supp Other Supplies Other Supplies Other Supplies Other Supplies Other Supplies Other Supplies Resd for Encumbrance Other Supplies Resd for Encumbrance Other Supplies Program Production Classroom & Lab Supp Maint. & Cust. Supp Other Supplies Resd for Encumbrance Other Supplies Program Production Classroom & Lab Supp Groceries Resale Other Supplies Equipment Seminars & Workshops Classroom & Lab Supp Maint. & Cust. Supp Other Supplies Equipment Seminars & Workshops Classroom & Lab Supp Maint. & Cust. Supp Other Supplies Classroom & Lab Supp Maint. & Cust. Supp Other Supplies Classroom & Lab Supp Maint. & Cust. Supp Other Supplies Classroom & Lab Supp Maint. & Cust. Supp Other Supplies Classroom & Lab Supp Maint. & Cust. Supp Other Supplies Classroom & Lab Supp Maint. & Cust. Supp Other Supplies Classroom & Lab Supp Maint. & Cust. Supp Other Supplies Classroom & Lab Supp Other Supplies Classroom & Lab Supp Other Supplies Classroom & Lab Supp Other Supplies	973 80 6.522 00 23.017 94 660 00 2.812.50 75.00 24.221.86 833.31 33.792.00 486.56 575.00 29.000.00 2.565.00 20.000.00 2.117.75 32.81 8.077.50 15.00 38.646.95 640.00 1.000.00 1.000.00 1.000.00 2.211.75 80.00 2.565.83 2.45.80 2.565.83 2.245.50 2.245.50 2.212.75 3.281 8.075.00 2.200.00 2.200.00 2.200.00 2.200.00 2.200.00 2.200.00 2.200.00 2.200.00 2.200.00 2.200.00 2.200.00 2.200.00 2.200.00 2.200.00 2.200.00 2.200.00 2.200.00 2.200.00 2.200.00 2.200.00 2.200.00 2.200.00 2.200.00 2.200.00 2.200.00 2.200.00 2.200.00 2.200.00 2.200.00 2.200.00 2.200.00 2.200.00 2.200.00 2.200.00 2.200.00 2.200.00 2.200.00 2.200.00 2.200.00 2.200.00 2.200.00 2.200.00 2.200.00 2.200.00 2.200.00 2.200.00 2.200.00 2.200.00 2.200.00 2.200.00 2.200.00 2.200.00 2.200.00 2.200.00 2.200.00 2.200.00 2.200.00 2.200.00 2.200.00 2.200.00 2.200.00 2.200.00 2.200.00 2.200.00 2.200.00 2.200.00	5.500 00 973 80 6.522.00 6.00 2.3017 94 60.00 2.812.50 7.10 2.421.86 833.31 33.792.00 4.635.60 2.565.00 2.565.00 2.565.00 2.565.00 2.565.00 2.565.00 2.565.00 2.565.00 2.565.00 2.565.00 2.565.00 2.565.00 2.565.00 2.565.00 2.565.00 2.565.00 2.565.00 2.565.00 2.565.00 2.565.00 2.565.00 2.565.00 2.565.00 2.565.00 2.565.00 2.565.00 2.565.50 2.565.50 2.565.50 2.565.50 2.565.50 2.565.50 2.565.50 2.565.50 2.565.50 2.565.50 2.565.50 2.565.50 2.565.50 2.565.50 2.565.50 2.565.50 2.565.50 2.565.50 2.565.50 2.565.50 2.565.50	

BOARD BILL		Page	15
by Check 11/30/12	No	Š	

Check Date	Check No	Vendor Name		Object Description	Object Amount	Check Ami
11/27/12 11/27/12 11/27/12 11/27/12 11/27/12 11/27/12	0717747 0717748 0717749 0717750 0717751 0717752 0717753	Norma Turcios United Mailing Servi United States Postal Urban Ecology Center VMware Inc WI Asbestos Seminar Xerox Corporation	5230 5243 5259 5259 5230 5840 5211 5260	Postage Classroom & Lab Supp Equipment Seminars & Workshops Printing & Duplicati	296.98 60.00 2.096.61 10.000.00 100.00 18.750.00 30.00 41.68	60.00 2,096.61 10,000.00 100.00 18,750.00 30.00 103,891.88
11/29/12 11/29/12 11/29/12 11/29/12 11/29/12 11/29/12 11/29/12	0717758 0717759 0717760 0717761 0717762 0717763 0717764 0717765	Adecco Employment Se Airgas USA LLC American Health Info AmeriGas Propane LP Automatic Entrances AVI Systems Inc Badger Oil Equipment Baker & Taylor	5840 5840 5230 5707 5355 5355 5840 5281 5243	Equipment Equipment Classroom & Lab Supp New Book-Resale Other Contracted Ser Other Contracted Ser Equipment Classroom/Lab Eq. Re Other Supplies	103,850,20 1,582.00 1,333.58 795.65 370.52 174.93 104,668.00 400.00 399.20	1,582.00 1,333.58 795.65 370.52 174.93 104.668.00 400.00
11/29/12 11/29/12 11/29/12 11/29/12 11/29/12 11/29/12	0717766 0717767 0717768 0717769 0717770 0717771	Blackbaud Care Plus Dental Pla Carper Systems Clean Tec LLC DL Parsons Construct Edward Don & Company FedEx	5281 5355 5830 5714 5840 5707		99.24	4,810.00 20,134.95 26.00 183.20 680.00 1,046.93
11/29/12 11/29/12 11/29/12 11/29/12 11/29/12 11/29/12 11/29/12 11/29/12 11/29/12 11/29/12	0717773 0717774 0717775 0717776 0717777 07177778 0717778 07177780 0717781 0717782	FUJIFILM North Ameri Grebes Bakeries Inc Guetzke & Associates Hahn's Badger Carpet Impact Innovative Signs Inc Kind Optical Lakeland Sports Cent Melli Law SC MicroMain Corporatio Water Council	52544 5227038 5227038 552359 552348 552368 5536 5536 5536 5536	Postage Production Supplies Groceries Resale Maint. & Cust. Supp Other Contracted Ser Miscellaneous Fringe Classroom/Lab Eq. Re Other Supplies Classrm/Lab Equip. Legal Services Off. General Eq. Rep Other Contracted Ser	395.60 357.00 65.00 40.70 248.99 2,273.95 9 452.58	1.015.00 166.45 395.60 357.00 40.70 248.99 2.273.95 9.452.58 1.433.50 20.000.00
11/29/12 11/29/12 11/29/12 11/29/12 11/29/12 11/29/12 11/29/12 11/29/12 11/29/12 11/29/12 11/29/12 11/29/12	0717784 0717785 0717786 0717787 0717789 0717789 0717790 0717792 0717793 0717795	National Ace Hardwar National Coalition o NatureScape Nielsen Media Resear Leader Paper Product Patterson Medical Pettit National Ice Pinehold Gardens LLC Pitney Bowes Predictive Maintenan Redishred Acquisitio Russel Metals Schlossmann's Honda	567410815623815523614025552365582705505553330	lechnical Operations Classroom/Lab Eq. Re Membership & Subscri Maint, & Cust. Supp Audience Research Production Supplies Equipment Print Advertising Groceries-Resale Postage Imprvmnts/Remdling Other Contracted Ser Classroom & Lab Supp Classroom & Lab Supp Classroom & Lab Supp	53.45 188.87 600.00 65.66.39 322.50 969.77 1,000.00 93.00 60.84 525.00 190.00 682.60	242.32 600.00 6566.39 319.27 969.77 1.000.00 93.00 60.84 525.00 190.00 682.60 311.44
11/29/12 11/29/12 11/29/12	0717797 0717798 0717799	Shaw Industries Inc Sherwin Williams Mark W. Siegrist	5 8 4 0 5 2 3 8 5 6 6 8	Equipment Maint. & Cust. Supp Program Production	10,890.43 320.40 200.00	10,375.39 320.40 200.00

			by C	BILL LIST heck No '30/12	Page 16	
Check Date	Check No	Vendor Name		Object Description	Object Amount	Check Amt
11/29/12 11/29/12 11/29/12 11/29/12 11/29/12 11/29/12 11/29/12 11/29/12 11/29/12 11/29/12 11/29/12	0717800 0717801 0717802 0717803 0717803 0717804 0717805 0717806 0717807 0717809 0717809	Somar Tek LLC State Industrial Pro Time Warner Cable Todd's Machine Repai United Parcel Servic Unum Life Insurance Waste Management of Wisconsin Library Se XpedX YRC Henry Schein Inc Zee Medical Inc	52354 52354 52252 52252 53454 52252 53454 53444 53444 5323 5323	Classroom & Lab Supp Other Contracted Ser Telephone Classroom/Lab Eq. Re Postage Life Insurance Pay Life Insurance Waste Disposal Equipment Production Supplies New Book-Resale Classroom & Lab Supp Maint. & Cust. Supp	167.92 1,136.40 146.99 686.00 26.73 19.245.23 2,173.68 485.27 3,872.00 1,044.00 726.55 125.89 3,851.10	167.92 1,136.40 146.99 686.00 26.73 21,418.91 485.27 3,872.00 1,044.00 726.55 125.89 3,851.10
					4 901 128 99	A 900 172 32

BOARD BILL LIST by Payee 11/30/12	Page 1
01:1	06:4

Check Date	Check No	Vendor Name		Object Description	Object Amount	Check Amt
11/20/12 11/15/12	0003486 0717476	Fillinger Inc., A AAA Acme Lock Co Inc	5238 5238 5830	Maint. & Cust. Supp Maint. & Cust. Supp Imprvmnts/Remdling	89.32 178.71 419.75	89.32 598.46
11/27/12 11/06/12 11/27/12 11/06/12	0717649 0717199 0717650 0003372	AAA Acme Lock Co Inc AAT Salt & Distribut ABB Inc Absolute Constructio	5238 5358 3411 5830 3411	Maint. & Cust. Supp Snow Removal Resd for Encumbrance Imprvmnts/Remdling Resd for Encumbrance	124.23 776.16 227.252.00 7.372.46 216.897.73	124 23 776.16 227,252.00 224,270.19
11/27/12 11/13/12 11/27/12 11/01/12 11/20/12	0003515 0717396 0717651 0717145 0717552	Absolute Constructio AccuWeather ACD Direct Action Express Inc Action Express Inc	3411 5674 5355 5675 5675	Resd for Encumbrance Technical Operations Other Contracted Ser Traffic Traffic	129,350.20 302.22 68.58 13.81 13.81	129,350.20 302.22 68.58 13.81 13.81
11/13/12 11/27/12 11/29/12 11/01/12 11/08/12 11/08/12	0717397 0717652 0717758 0717146 0717270 0717271		5230 5840 5840 5355 5355	Classroom & Lab Supp Equipment Equipment Other Contracted Ser Other Contracted Ser	787.49 4,746.00 1,582.00 800.00 425.00	787.49 4,746.00 1,582.00 800.00 425.00
11/13/12 11/27/12 11/27/12 11/27/12 11/15/12 11/13/12	0717398 0717654 0717655 0003446 0717399	Against the Clock Against the Clock Association on Highe Air Cycle Corporatio Air Supply Systems I Aircraft Spruce & Sp	5707 5707 5220 5355 5355 5230	New Book-Resale New Book-Resale Membership & Subscri Other Contracted Ser Other Contracted Ser Classroom & Lab Supp	2,279,57 48,99 295,00 428,00 463,13 20,92	2,279.57 48.99 295.00 428.00 463.13 20.92
11/01/12	0717147	Airgas USA'LLC  Airgas USA LLC	5230 5238 5714 5230	Classroom & Lab Supp Maint. & Cust. Supp Classroom & Lab Supp Classroom & Lab Supp	99.27 6.51 6.51 2,325.79	112.29
11/20/12	0717553	Airgas USA LLC Airgas USA LLC	5230 5242 5230	Classroom & Lab Supp Operating Supplies Classroom & Lab Supp	994.83 6.20 440.23	1,001.03
11/29/12 11/13/12	0717759 0717401	Airgas USA LLC Allcon LLC	5714 5230 5830 3411	Classroom & Lab Supp Classroom & Lab Supp Imprvmnts/Remdling Resd for Encumbrance	35.84 1,333.58 20,639.69 1,063.06	1,333.58 21,702.75
11/15/12 11/13/12 11/27/12 11/27/12 11/20/12 11/29/12 11/27/12	0717478 0003414 0003516 0717658 0717554 0717760 0717660	AllData Alterra Coffee Alterra Coffee American Dental Supp American Film & American Health Info American Time & Sign	5211 5704 5704 5230 5230 5707 5830	Seminars & Workshops Groceries-Resale Groceries-Resale Classroom & Lab Supp Classroom & Lab Supp New Book-Resale Imprymnts/Remdling	975.00 1,894.13 925.93 93.71 393.34 795.65	975.00 1.894.13 925.93 93.71 393.34 795.65
11/29/12 11/27/12 11/15/12 11/20/12 11/27/12	0717761 0717661 0717479 0717555 0717662	AmeriGas Propane LP AT&T Mobility Ampco System Parking Ampco System Parking Ampco System Parking	5355 5454 5243 5419 5668 5243	Other Contracted Ser Telephone Other Supplies Building Rental Program Production Other Supplies	1,282.02 370.52 147.47 234.00 3,675.00 30.00	1,282,02 370,52 147,47 234,00 3,675,00 162,00
11/27/12 11/27/12 11/13/12 11/20/12 11/27/12 11/27/12	0717663 0717664 0717402 0717556 0003517 0717665	Ampco System Parking Ampco System Parking Apple Inc Arbitrage Rebate Com Ardor Agency LLC Area Rental & Sales	5419 5419 5840	Building Rental Building Rental Equipment Accrued Irs Rebate Other Contracted Ser Special Occasions	693.12 41,976.75 20,328.00 24,450.00 427.75 5,421.80	693.12 41,976.75 20,328.00 24,450.00 427.75 5,421.80

			bу	BILL LIST Payee /30/12	Page 2	
Check Date	Check No	Vendor Name		Object Description	Object Amount	Check Amt
11/27/12 11/20/12 11/01/12 11/08/12 11/13/12 11/29/12 11/13/12 11/13/12 11/13/12 11/15/12 11/15/12 11/15/12	0717666 0717557 0717148 0003395 0003415 0003551 0717200 0717480 0717481 0717482 0717667	Aria Communications Armstrong Medical Gallagher. Arthur J ASC1 ASC1 ASC1 ASC1 AT&T AT&T AT&T AT&T AT&T AT&T AT&T AT&	55021 53241 5524281 55245524554 55245544554 5544554 5544554 55455555555	Classroom & Lab Supp Liability Insurance Classroom/Lab Eq. Re Classroom/Lab Eq. Re Classroom/Lab Eq. Re	869.55 793.66 8.392.10 138.94 406.11 635.26 813.20 1.250.34 1.322.14 37.666.43 184.95 835.22 1.000.47 1.975.00	869 55 793 66 8 392 10 131 99 385 80 603 50 1 250 34 1 322 14 37 566 43 184 95 835 22 2 975 47
11/27/12 11/20/12 11/20/12	0717669 0717558 0003487	AT&T Audio Video Distribu Auto Industrial Colo	5454 5677 5711	Telephone Videotape Supplies-Resale	73.57 567.00 614.10	73.57 567.00 1.218.91
11/20/12	0717559	Auto Paint and Suppl	5230 5711 5230	Classroom & Lab Supp Supplies-Resale Classroom & Lab Supp	604.81 2,562.22 2,802.48	5,364.70
11/08/12 11/29/12 11/29/12 11/29/12 11/27/12 11/27/12 11/27/12 11/27/12 11/27/12 11/27/12 11/06/12 11/06/12 11/06/12 11/06/12 11/06/12 11/08/12 11/08/12 11/08/12 11/08/12 11/08/12 11/08/12 11/08/12 11/08/12 11/08/12 11/08/12 11/08/12 11/08/12 11/08/12 11/08/12 11/08/12 11/08/12 11/08/12	0717776 0717776 0717763 0003488 0717670 0717653 07177670 0717657 0717657 0703363 0003340 0717764 0717764 0717671 0003396 07177671 0717671 0717671 0717671 0717671 0717671 07177671	Automatic Entrances Automatic Entrances Avid Technology Inc Aviec Shade & Drap Mustafa A Albadawi Claudia Altamirano Alsco Richard F Ammon Kent Aschenbrenner B&H Photo Video Pro Badger Distributing Badger Oil Equipment Badger State Industr Badger State Industr Badger Truck Center Robert W Baird & Co Robert W Baird & Co Robert W Baird & Co BakeMark USA LLC BakeMark USA LLC Baker & Taylor Baker Pool Fitness & Baker Tilly Virchow Balestrieri Ball Horticultural C Barcharts Inc Batteries Plus LLC	552230404 552220404 55552224 555555555555555555555555555	Other Contracted Ser Other Contracted Ser Equipment Equipment Technical Operations Equipment Other Supplies Other Supplies Classroom & Lab Supp Travel Expenses Equipment Groceries-Resale Classroom/Lab Eq. Re Resd for Encumbrance Maint & Cust. Supp Admin Exp-Oebt Servi Admin Exp-Oebt Servi Admin Exp-Oebt Servi Classroom & Lab Supp Groceries-Resale Classroom & Lab Supp Groceries-Resale Classroom & Lab Supp Groceries-Resale Other Supplies Equipment Professional & Consu Resd for Encumbrance Imprymnts/Remdling Resd for Encumbrance New Book-Resale Maint & Wast. Supp	15 5 4 149 90 13 217 90 406 00 400 00 12 442 00 562 09 31 250 00 12 750 00 11 030 48 8 065 92 218 06 1 350 51 399 20 10 998 00 18 000 00 5 203 70 64 91 42 21 184 00	639 62 174 93 2 861 00 104 668 00 1 204 29 1 286 46 5 685 00 940 76 149 90 13 217 90 14 46 00 40 00 12 442 00 12 750 00 13 217 90 14 20 15 68 57
11/01/12 11/29/12 11/15/12	0003353 0003552 0717483	Batzner Pest Managem	5355 5355 5675	Other Contracted Ser Other Contracted Ser Traffic	122.00 122.00 700.00	122.00 122.00 122.00 700.00

			Ьу	BILL LIST Payee /30/12	Page 3	
Check Date	Check No	Vendor Name		Object Description	Object Amount	Check Amt
11/06/12 11/29/12 11/01/12	0717204 0717766 0717150	Benz Oil Inc Blackbaud Boelter Companies Boelter Companies	5230 5355 5714 3411 5840	Resd for Encumbrance Equipment	301.03 4.810.00 608.20 17.33 2.779.69	301.03 4.810.00 625.53 2.779.69
11/13/12 11/15/12	0717405 0717484	Boelter Companies Boelter Companies	3411 5714 5840	Resd for Encumbrance Classroom & Lab Supp Equipment	997.10 -21.32 364.97	997.10 343.65
11/15/12	0717485 0717673	Boelter Companies Boelter Companies	5714 5714 3411	Resd for Encumbrance	281.57 791.54 842.68	281.57 1,634.22
11/06/12	0717206	Braeger	5230 5711	Classroom & Lab Supp Supplies-Resale	232.37 621.51	853.88
11/13/12 11/20/12 11/08/12 11/13/12 11/27/12 11/29/12 11/20/12 11/20/12 11/20/12 11/20/12 11/20/12 11/20/12 11/20/12 11/20/12 11/20/12 11/20/12 11/20/12 11/20/12 11/20/12 11/20/12 11/20/12 11/20/12 11/20/12 11/20/12 11/20/12 11/20/12 11/20/12 11/20/12 11/20/12 11/20/12 11/20/12 11/20/12 11/20/12 11/20/12 11/20/12 11/20/12 11/20/12 11/20/12 11/20/12 11/20/12 11/20/12 11/20/12	0003416 0717562 0003398 0003417 0003518 0003410 0717203 0003459 0717672 0003341 0003463 0003463 0003463 0003463 0003463 07171707 0717406	Brailsford & Dunlave Bruce Company of Wis Burkhart Constructio Burkhart Constructio Burkhart Constructio Burkhart Constructio Burkhart Constructio Lauren C. Baker Susanne E. Barthel Robert C. Barton Mariperla Bautista Heidi Blossy Catherine A. Bohte Wilma L. Bonaparte Sandra Both Barbara A. Bretl Michael Brever Building Service Inc Michael L. Burke Edward J. Bushman C Coakley Relocation C Coakley Relocation C Coakley Relocation C H Coakley & Co CA Solutions Inc Cardinal Health Career Youth Develop	5201 5201 5830 5830 5830 5830 5230 1340	Resd for Encumbrance Other Contracted Ser Resd for Encumbrance Travel Expenses Other Supplies Travel Expenses	24,224,64 4,200,00 165,545,57 8,117,10 27,683,29 100,402,90 142,08 3,400,00 62,16 15,00 30,00 281,07 16,65 16,65 16,65 16,625,00 371,23 167,61 4,958,00 426,25 14,880,00 6,68,40	24,224,64 4,200,00 165,545,57 8,117,10 27,683,29 100,402,90 142,08 3,400,00 62,16 15,00 30,00 281,07 16,65 16,91 389,58 128,66 16,625,00 371,23 167,61 4,958,00 426,25 14,880,00 6,129,45 77,80
11/20/12 11/27/12 11/27/12 11/15/12 11/20/12	0717564 0717675 0717676 0717486 0717565	Career Youth Develop Caregiving Club Inc Carnegie Speech Comp Carquest Auto Parts Carquest Auto Parts	5 4 3 2 1 3 4 0 5 3 5 7 5 7 1 4 5 2 3 0 5 2 3 0 5 7 1 1	Uncoll Student Fee E Acct Rec Advance to Professional & Consu Classroom & Lab Supp Classroom & Lab Supp Classroom & Lab Supp Supplies-Resale	-2,500.00 3,825.82 3,000.00 1,250.00 171.14 1,058.40 557.48	3,825,82 3,000,00 1,250,00 171,14 1,615,88
11/29/12 11/15/12 11/20/12 11/27/12	0717768 0717487 0717566 0003519	Casper Systems Cassidy Technologies CCH CDW Government	5281 5248 5707 5243 5250 5840	Classroom/Lab Eq. Re Classrm/Lab Equip New Book-Resale Other Supplies Computer Hardware Equipment	26.00 1,582.65 1,247.76 32.45 0.00 147,770.92	$\begin{smallmatrix} 26.00 \\ 1,582.65 \\ 1,247.76 \\ 177,263.89 \end{smallmatrix}$
11/29/12	0003554	CDW Government	3411 3411 5243	Resd for Encumbrance Resd for Encumbrance Other Supplies	29,460.52 44,352.51 699.15	46,683.01

11/20/12   07177679   Chippewa Valley Tech   5230   Books   2.026.27   2.026.27   2.026.27   2.026.27   2.026.27   2.026.27   2.026.27   2.026.27   2.026.27   2.026.27   2.026.27   2.026.27   2.026.27   2.026.27   2.026.27   2.026.27   2.026.27   2.026.27   2.026.27   2.026.27   2.026.27   2.026.27   2.026.27   2.026.27   2.026.27   2.026.27   2.026.27   2.026.27   2.026.27   2.026.27   2.026.27   2.026.27   2.026.27   2.026.27   2.026.27   2.026.27   2.026.27   2.026.27   2.026.27   2.026.27   2.026.27   2.026.27   2.026.27   2.026.27   2.026.27   2.026.27   2.026.27   2.026.27   2.026.27   2.026.27   2.026.27   2.026.27   2.026.27   2.026.27   2.026.27   2.026.27   2.026.27   2.026.27   2.026.27   2.026.27   2.026.27   2.026.27   2.026.27   2.026.27   2.026.27   2.026.27   2.026.27   2.026.27   2.026.27   2.026.27   2.026.27   2.026.27   2.026.27   2.026.27   2.026.27   2.026.27   2.026.27   2.026.27   2.026.27   2.026.27   2.026.27   2.026.27   2.026.27   2.026.27   2.026.27   2.026.27   2.026.27   2.026.27   2.026.27   2.026.27   2.026.27   2.026.27   2.026.27   2.026.27   2.026.27   2.026.27   2.026.27   2.026.27   2.026.27   2.026.27   2.026.27   2.026.27   2.026.27   2.026.27   2.026.27   2.026.27   2.026.27   2.026.27   2.026.27   2.026.27   2.026.27   2.026.27   2.026.27   2.026.27   2.026.27   2.026.27   2.026.27   2.026.27   2.026.27   2.026.27   2.026.27   2.026.27   2.026.27   2.026.27   2.026.27   2.026.27   2.026.27   2.026.27   2.026.27   2.026.27   2.026.27   2.026.27   2.026.27   2.026.27   2.026.27   2.026.27   2.026.27   2.026.27   2.026.27   2.026.27   2.026.27   2.026.27   2.026.27   2.026.27   2.026.27   2.026.27   2.026.27   2.026.27   2.026.27   2.026.27   2.026.27   2.026.27   2.026.27   2.026.27   2.026.27   2.026.27   2.026.27   2.026.27   2.026.27   2.026.27   2.026.27   2.026.27   2.026.27   2.026.27   2.026.27   2.026.27   2.026.27   2.026.27   2.026.27   2.026.27   2.026.27   2.026.27   2.026.27   2.026.27   2.026.27   2.026.27   2.026.27   2.026.27   2.026.27   2.026.27   2.02				BOARD BILL LIST by Payee 11/30/12		Page 4	
11/20/12					ion		
11/29/12   0717767   Care Plus Dental Pla   5683   Dental Exp - Premium   20,134,95   20,134,95   11/27/12   0717678   Transport Care Plus Dental Pla   5243   Other Supplies   75,00   75,00   75,00   11/15/12   0717478   Luz M. Chavez   5243   Other Supplies   75,00   75,00   75,00   11/13/12   0003411   Michael D. Clark   4879   Perking Citation - N   25,00   25,00   25,00   11/101/12   0003343   Rochelle A. Cole   5201   Travel Expenses   193.75   251.7   251.7   251.7   251.7   251.7   251.7   251.7   251.7   251.7   251.7   251.7   251.7   251.7   251.7   251.7   251.7   251.7   251.7   251.7   251.7   251.7   251.7   251.7   251.7   251.7   251.7   251.7   251.7   251.7   251.7   251.7   251.7   251.7   251.7   251.7   251.7   251.7   251.7   251.7   251.7   251.7   251.7   251.7   251.7   251.7   251.7   251.7   251.7   251.7   251.7   251.7   251.7   251.7   251.7   251.7   251.7   251.7   251.7   251.7   251.7   251.7   251.7   251.7   251.7   251.7   251.7   251.7   251.7   251.7   251.7   251.7   251.7   251.7   251.7   251.7   251.7   251.7   251.7   251.7   251.7   251.7   251.7   251.7   251.7   251.7   251.7   251.7   251.7   251.7   251.7   251.7   251.7   251.7   251.7   251.7   251.7   251.7   251.7   251.7   251.7   251.7   251.7   251.7   251.7   251.7   251.7   251.7   251.7   251.7   251.7   251.7   251.7   251.7   251.7   251.7   251.7   251.7   251.7   251.7   251.7   251.7   251.7   251.7   251.7   251.7   251.7   251.7   251.7   251.7   251.7   251.7   251.7   251.7   251.7   251.7   251.7   251.7   251.7   251.7   251.7   251.7   251.7   251.7   251.7   251.7   251.7   251.7   251.7   251.7   251.7   251.7   251.7   251.7   251.7   251.7   251.7   251.7   251.7   251.7   251.7   251.7   251.7   251.7   251.7   251.7   251.7   251.7   251.7   251.7   251.7   251.7   251.7   251.7   251.7   251.7   251.7   251.7   251.7   251.7   251.7   251.7   251.7   251.7   251.7   251.7   251.7   251.7   251.7   251.7   251.7   251.7   251.7   251.7   251.7   251.7   251.7   251.7   251.7   251.7	11/20/12 11/20/12 11/20/12 11/27/12 11/06/12 11/27/12 11/29/12 11/20/12 11/13/12 11/13/12 11/13/12 11/13/12 11/13/12 11/13/12 11/13/12 11/27/12 11/06/12 11/27/12 11/27/12 11/27/12 11/27/12 11/27/12 11/27/12 11/27/12 11/27/12 11/27/12 11/27/12 11/27/12 11/27/12 11/27/12 11/27/12 11/27/12 11/27/12 11/27/12 11/27/12 11/27/12 11/27/12 11/27/12 11/27/12 11/27/12 11/27/12 11/27/12 11/27/12 11/27/12 11/27/12 11/27/12 11/27/12 11/27/12 11/27/12 11/27/12 11/27/12 11/27/12 11/27/12 11/27/12 11/27/12 11/27/12 11/27/12 11/27/12 11/27/12 11/27/12 11/27/12 11/27/12 11/27/12 11/27/12 11/27/12 11/27/12 11/27/12 11/27/12 11/27/12 11/27/12 11/27/12 11/27/12 11/27/12 11/27/12 11/27/12 11/27/12 11/27/12 11/27/12 11/27/12 11/27/12 11/27/12 11/27/12 11/27/12 11/27/12 11/27/12 11/27/12 11/27/12 11/27/12 11/27/12 11/27/12 11/27/12 11/27/12 11/27/12 11/27/12 11/27/12 11/27/12 11/27/12 11/27/12 11/27/12 11/27/12 11/27/12 11/27/12 11/27/12 11/27/12 11/27/12 11/27/12 11/27/12 11/27/12 11/27/12 11/27/12 11/27/12 11/27/12 11/27/12 11/27/12 11/27/12 11/27/12 11/27/12 11/27/12 11/27/12 11/27/12 11/27/12 11/27/12 11/27/12 11/27/12 11/27/12 11/27/12 11/27/12 11/27/12	0717567 0717567 0717567 07175679 00033759 0717208 0717209 07177409 07177409 07177410 07177411 07177411 07177412 0717683 0717210 0717683 0717210 0717684 0717683 0717684 0717683 0717684 0717683 07177683 07177683 07177683 07177683 07177683 07177683 07177683 07177683 07177683 07177683 07177683 07177683 07177683 07177683 07177683 07177683 07177683 07177683 07177683 07177683 07177683 07177683 07177683 07177683 07177683 07177683 07177683 07177683 07177683 07177683 07177683 07177683 07177683 07177683 07177683 07177683 07177683	Cengage Learning Central Steel & Wire Chippewa Valley Tech Cintas Corporation Cintas Corporation Cintas Corporation City of Milwaukee City of West Allis Clean Tec LLC Clothes Clinic Inc Code Colothes Clinic Inc Cook Colothes Consulting Convio Inc Cook Colothes Consulting Convio Inc Corporate Design Int Council for the Span Cozzini Bros Inc Coreative Advertising Creative Advertising Creative Business In Creative Constructor Creative Constructor Creative Constructor Creative Colotructor Colot	5840 Equipment 5707 New Book- 5230 Classroom 5233 Books 5355 Other Con 5714 Classroom 5714 Classroom 5714 Classroom 5714 Classroom 5230 Chassroom 5714 Classroom 5243 Other Sup 5282 Dff.pment 5840 Equipment 5850 Unipment 585	Resale  & Lab Supp  tracted Ser tracted Ser tracted Ser Cust. Supp tracted Supp & Lab Supp  & Lab Supp  & Lab Supp  Mance to Manc	1.631.35 5.940.51 2.026.27 42.00 74.75 149.50 211.52 176.13 183.20 294.10 251.62 269.43 12.35 230.06 15.015.00 4.511.00 5.491.50 1.060.00 305.491.50 1.060.00 305.45 2.288.94 92.00 4.511.00 5.613.50 1.602.08 985.90 5.613.50 1.8019.00 21.064.77 3.003.96 2.288.94 92.00 4.513.90 5.613.50 18.019.00 21.064.77 3.003.96 20.00 192.70 5.57 75.00 193.75 25.00 193.75 25.00 193.75 25.00 193.75 25.00 193.75 25.00 193.75 25.00 193.75 25.00 193.75 25.00 193.75 25.00 193.75 25.00 193.75 25.00 193.75 25.00 193.75 25.00 193.75 25.00 193.75 25.00 193.75 25.00 193.75 25.00 193.75 25.00 193.75 25.00 193.75 25.00 193.75 25.00 193.75 25.00 193.75 25.00 193.75 25.00 193.75 25.00 193.75 25.00 193.75 25.00 193.75 25.00 193.75 25.00 193.75 25.00 193.75 25.00 193.75 25.00 193.75 25.00 193.75 25.00 193.75 25.00 193.75 25.00 193.75 25.00 193.75 25.00 193.75 25.00 193.75 25.00 193.75 25.00 193.75 25.00 193.75 25.00 193.75 25.00 193.75 25.00 193.75 25.00 193.75 25.00 193.75 25.00 193.75 25.00 193.75 25.00 193.75 25.00 193.75 25.00 193.75 25.00 193.75 25.00 193.75 25.00 193.75 25.00 193.75 25.00 193.75 25.00 193.75 25.00 193.75 25.00 193.75 25.00 193.75 25.00 193.75 25.00 193.75 25.00 193.75 25.00 193.75 25.00 193.75 25.00 193.75 25.00 193.75 25.00 193.75 25.00 193.75 25.00 193.75 25.00 193.75 25.00 193.75 25.00 193.75 25.00 193.75 25.00 193.75 25.00 193.75 25.00 193.75 25.00 193.75 25.00 193.75 25.00 193.75 25.00 193.75 25.00 193.75 25.00 193.75 25.00 193.75 25.00 193.75 25.00 193.75 25.00 193.75 25.00 193.75 25.00 193.75 25.00 193.75 25.00 193.75 25.00 193.75 25.00 193.75 25.00 193.75 25.00 193.75 25.00 193.75 25.00 193.75 25.00 193.75 25.00 193.75 25.00 193.75 25.00 193.75 25.00 193.75 25.00 193.75 25.00 193.75 25.00 193.75 25.00 193.75 25.00 193.75 25.00 193.75 25.00 193.75 25.00 193.75 25.00 193.75 25.00 193.75 25.00 193.75 25.00 193.75 25.00 193.75 25.00 193.75 25.00 193.75 25.00 193.75 25.00 193.75 25.00 193.75 25.00 193.75 25.00 193.75 25.00 193.75 25.00 193.75 25.00 193.75 25.00 193.75 25.00 193.75 25.00 193.75 25.00 193.75 25.00 193.7	Amt  5.940 51 2.026 27 42 20 74 75 149 75 121 52 1176.120 294.152 281 78 230.06 15.015 00 1.060.00 1.060.00 1.060.00 1.060.00 1.060.00 1.060.00 1.060.00 1.060.00 1.060.00 1.060.00 1.060.00 1.060.00 1.060.00 1.060.00 1.060.00 1.060.00 1.060.00 1.060.00 1.060.00 1.060.00 1.060.00 1.060.00 1.060.00 1.060.00 1.060.00 1.060.00 1.060.00 1.060.00 1.060.00 1.060.00 1.060.00 1.060.00 1.060.00 1.060.00 1.060.00 1.060.00 1.060.00 1.060.00 1.060.00 1.060.00 1.060.00 1.060.00 1.060.00 1.060.00 1.060.00 1.060.00 1.060.00 1.060.00 1.060.00 1.060.00 1.060.00 1.060.00 1.060.00 1.060.00 1.060.00 1.060.00 1.060.00 1.060.00 1.060.00 1.060.00 1.060.00 1.060.00 1.060.00 1.060.00 1.060.00 1.060.00 1.060.00 1.060.00 1.060.00 1.060.00 1.060.00 1.060.00 1.060.00 1.060.00 1.060.00 1.060.00 1.060.00 1.060.00 1.060.00 1.060.00 1.060.00 1.060.00 1.060.00 1.060.00 1.060.00 1.060.00 1.060.00 1.060.00 1.060.00 1.060.00 1.060.00 1.060.00 1.060.00 1.060.00 1.060.00 1.060.00 1.060.00 1.060.00 1.060.00 1.060.00 1.060.00 1.060.00 1.060.00 1.060.00 1.060.00 1.060.00 1.060.00 1.060.00 1.060.00 1.060.00 1.060.00 1.060.00 1.060.00 1.060.00 1.060.00 1.060.00 1.060.00 1.060.00 1.060.00 1.060.00 1.060.00 1.060.00 1.060.00 1.060.00 1.060.00 1.060.00 1.060.00 1.060.00 1.060.00 1.060.00 1.060.00 1.060.00 1.060.00 1.060.00 1.060.00 1.060.00 1.060.00 1.060.00 1.060.00 1.060.00 1.060.00 1.060.00 1.060.00 1.060.00 1.060.00 1.060.00 1.060.00 1.060.00 1.060.00 1.060.00 1.060.00 1.060.00 1.060.00 1.060.00 1.060.00 1.060.00 1.060.00 1.060.00 1.060.00 1.060.00 1.060.00 1.060.00 1.060.00 1.060.00 1.060.00 1.060.00 1.060.00 1.060.00 1.060.00 1.060.00 1.060.00 1.060.00 1.060.00 1.060.00 1.060.00 1.060.00 1.060.00 1.060.00 1.060.00 1.060.00 1.060.00 1.060.00 1.060.00 1.060.00 1.060.00 1.060.00 1.060.00 1.060.00 1.060.00 1.060.00 1.060.00 1.060.00 1.060.00 1.060.00 1.060.00 1.060.00 1.060.00 1.060.00 1.060.00 1.060.00 1.060.00 1.060.00 1.060.00 1.060.00 1.060.00 1.060.00 1.060.00 1.060.00 1.060.00 1.060.00 1.060.00 1.060.00 1.060.00 1.060.00 1.060.00 1.060.00 1.060.00 1.0
11/13/12 0717413 Dentsply North Ameri 5230 Classroom & Lab Supp -252 00 592 8 5281 Classroom/Lab Eq. Re 844 80	11/13/12	0717413	Dentsply North Ameri	5230 Classroom 5281 Classroom	& Lab Supp /Lab Eg. Re	-252 00 844 80	3,296.05 592.80 150.00

BOARD BILL LIST	Page 5
by Payee 11/30/12	

Check Date	Check No	Vendor Name		Object Description	Object Amount	Check Amt
11/15/12 11/15/12 11/16/12 11/08/12 11/08/12 11/08/12 11/01/12 11/20/12 11/20/12 11/27/12 11/27/12 11/27/12 11/27/12 11/06/12 11/27/12 11/06/12 11/27/12	0717493 0717494 0717211 0717278 0717770 0717279 07171575 0717570 0717570 0717570 0717570 0717570 0717570 0717689 0717688 0717688	Unemployment Insuran Detroit Public Telev DiscClonersPlus Inc Districts Mutual Ins DL Parsons Construct Don Jacobs Double T Enterprises Double T Enterprises Stewart Company. Dou Dow Lohnes PLLC Dueco Inc Duet Resource Group Ounbar Armored Inc Durtham filis Pecan Daily Reporter Publi Dave's Machine Repai Eleticia Diaz Ecker Envelope Inc EduServe Internation	54443 52243 52243 58351 58351 58351 58351 53444 55354 55744 558443 55241	Unemployment Insuran Other Supplies Other Supplies Other Supplies Impromnts/Remdling Supplies-Resale Impromnts/Remdling Other Contracted Ser Supplies-Resale Legal Services Resd for Encumbrance Equipment Other Contracted Ser Groceries-Resale Other Supplies Equipment Other Supplies Equipment Other Supplies Frinting & Duplicati Resd for Encumbrance	16.00 242.00 20.00 680.00 542.78 3.875.00 2.448.00 295.27 692.00 69.905.00 22.450.74 1.378.94 981.10 14.28 5.139.38	11,285,13 16,00 242,00 20,00 680,00 542,78 3,875,00 2,448,00 295,27 692,00 69,905,00 22,450,74 1,378,94 981,10 14,28 5,139,38 60,00 3,803,70 1,800,00
11/01/12 11/15/12 11/20/12 11/27/12 11/15/12 11/06/12 11/20/12 11/27/12	0717156 0717495 0717574 0717694 0703447 0717215 0717575 0717691	Eichenbaum & Associa Eichenbaum & Associa Eichenbaum & Associa Eichenbaum & Associa Eichenbaum & Associa Electronics Research Emergency Medical Pr Emergency Medical Pr Emergency Medical Pr	5270 5840 5270 5270 3411 5230 5230 5243 5248 5243	Advertising Equipment Advertising Advertising Resd for Encumbrance Classroom & Lab Supp Classroom & Lab Supp Other Supplies Classrm/Lab Equip. Other Supplies	64,560,00 29,561,71 40,685,00 691,34 483,12 1,294,56 2,716,53 2,534,87 1,238,60 16,00	375.00 64.560.00 29.561.71 40.685.00 691.34 483.12 1.294.56 6.490.00
11/20/12 11/27/12 11/13/12 11/15/12	0003493 0717692 0717417 0717496	Eptec Inc Esch Power Equipment European Imports Ltd ExxonMobil	5355 5355 5704 5676 5243	Other Contracted Ser Other Contracted Ser Groceries-Resale Vehicle Supplies Other Supplies	2,440.40 4.26 320.99 576.41 85.00	2,440.40 4.26 320.99 661.41
11/15/12 11/06/12 11/08/12	0717497 0717214 0717280	Eyeon Software Inc Edward Don & Company Edward Don & Company	5840 5714 5840 5714	Equipment Classroom & Lab Supp Equipment Classroom & Lab Supp	6,106.00 119.95 6,035.33	6,106.00 6,155.28
11/13/12 11/20/12	0717414 0717573	Edward Don & Company Edward Don & Company	5714 5714 5840	Classroom & Lab Supp Classroom & Lab Supp Equipment	466.35 522.47 1,023.61 815.01	466.35 522.47 1,838.62
11/29/12	0717416	Edward Don & Company Empire Fish Co	5714 5840 5704	Classroom & Lab Supp Equipment Groceries-Resale	825.61 221.32 1,761.68	1,046.93 1,761.68
11/20/12 11/27/12 11/27/12 11/27/12 11/08/12 11/20/12 11/29/12 11/27/12 11/27/12	0717576 0717693 0717695 0717282 0717578 0717158 0003556 0717696 0717159	Empire Fish Co Martha Escobar Ferguson Enterprises Finishmaster Inc Fitness First 5 Corners Flag Center Flinn Scientific Inc	5230 5230 5248 5355 5830	Groceries-Resale Other Supplies Classroom & Lab Supp Classroom & Lab Supp Classroom & Lab Supp Classrom/Lab Equip. Other Contracted Ser Imprvmnts/Remdling Classrm/Lab Equip.	467 24 60 00 973 80 69 15 1 274 01 757 56 2 634 13 6 522 00 404 36	467 24 60 00 973 80 69 15 1 274 01 757 56 2 634 13 6 522 00 404 36
				· ··· · · · · · · · · · · · · · · · ·		

			Ьу	BILL LIST Payee /30/12	Page 6	
Check Date	Check No	Vendor Name		Object Description	Object Amount	Check Amt
11/20/12 11/13/12 11/08/12	0717579 0717418 0003401	Flinn Scientific Inc Food Services Inc Forest Incentives Lt	5248 2324 5243 5259	Classrm/Lab Equip. Campus Cards Payable Other Supplies Postage	1,275.78 9.25 4,649.18	1,275.78 9.25 5,029.68
11/20/12	0003494	Forest Incentives Lt	5243	Postage Other Supplies Postage	380.50 82.00 5.31	87.31
11/20/12 11/27/12 11/27/12 11/20/12 11/20/12 11/29/12 11/29/12 11/20/12 11/20/12 11/06/12 11/06/12 11/06/12 11/06/12 11/15/12	0717580 0717698 0717419 0717160 0717581 0003380 0003557 0003412 0003465 0717157 0717216 0717498 07177577	Forrer Business Inte Forrer Business Inte Four Star Beauty Sup Armstrong, Frank FUJIFILM North Ameri FUJIFILM North Ameri FUIL Compass Systems Fuil Compass Systems Ronald Fancher Ronald Fancher Ronald Fancher FedEx FedEx FedEx FedEx FedEx	5584400 5588400 55884144 55877077 577077 577077	rostage Other Supplies Postage Equipment Equipment Equipment Imprvmnts/Remdling Resd for Encumbrance Production Supplies Equipment Studio Equipment Rep Travel Expenses Tratfic New Book-Resale New Book-Resale New Book-Resale	17,250.00 3,990.00 75,743.61 1,015.00 5.581.00	72,289,61 23,017,250,00 3,990,00 75,743,61 1,015,00 5,581,00 1,116,00 1,116,00 1,170,34 193,47 218,77 65,588
11/29/12	0717772	FedEx	5675 5707	Traffic New Book-Resale	92.63 99.24	158.91
11/27/12 11/15/12 11/27/12 11/27/12 11/01/12 11/15/12 11/15/12 11/08/12 11/08/12 11/08/12 11/13/12 11/08/12 11/13/12 11/08/12 11/08/12 11/08/12	0717694 0717499 0717699 0717699 07177699 0717761 07177283 07177283 0717422 0717285 0717422 0717285 0717423 0717786	Rosa Castro Feinberg Katheryn I. Fletes Maria C. Flores Lucila Fuentes G&O Thermal Supply C G&K Services General Beverage Sal General Communicatio Giddings Hawkins Giddings Hawkins Global GOV/ED Soluti Goodheart-Willcox Pu Grainger Grainger Grainger Graybar	5243 5243 5243 5242 5704 3411 5355 5280 5248	Postage Other Contracted Ser Other Supplies Other Supplies Other Supplies Classroom & Lab Supp Operating Supplies Groceries-Resale Resd for Encumbrance Other Contracted Ser Building Repairs Classrm/Lab Equip. New Book-Resale Maint. & Cust. Supp Maint. & Cust. Supp Maint. & Cust. Supp Equipment Maint. & Cust. Supp Equipment Maint. & Cust. Supp Building Repairs	75.00 60.00 51.9.47 541.44 686.30 22.541.00 4.105.00 5.305.00 624.81 63.41	5.500.00 60.00 60.00 519.47 541.44 686.30 22.541.00 5.305.00 624.81 63.41 123.18 58.93 317.06
11/15/12	0717502	Graybar	5 8 4 0 5 2 3 8	Equipment Maint, & Cust, Supp	5,925,60 668,70	6,786.36
11/15/12 11/29/12 11/01/12 11/29/12 11/27/12 11/13/12 11/15/12 11/29/12 11/06/12	0717503 0003559 0003354 0717775 0717770 07177421 0717774 0717774	Grumman Butkus Assoc Grunau Grunau Guetzke & Associates Angela Garcia Geopassive Developme Wendy Gomez Grebes Bakeries Inc John A. Gurda	5243	Other Supplies Imprymnts/Remdling Other Contracted Ser Resd for Encumbrance Maint. & Cust. Supp Other Supplies Imprymnts/Remdling Other Supplies Groceries-Resale Program Production	192.06 2,185.00 189.69 47,230.00 395.60	2 . 1 8 5 . 0 0 1 8 9 . 6 9 4 7 . 2 3 0 . 0 0 3 9 5 . 6 0 6 0 . 0 0 1 3 . 0 7 9 . 5 0 7 5 . 0 0 1 6 6 . 4 5 8 . 1 0 0 . 0 0

BOARD BILL LIST	Page	7
by Payee 11/30/12		
11/30/12		

Check Date	Check No	Vendor Name		Object Description	Object Amount	Check Amt
11/29/12 11/27/12 11/08/12 11/08/12 11/08/12 11/08/12 11/08/12 11/13/12 11/13/12 11/13/12 11/13/12 11/08/11 11/08/12 11/13/12 11/08/11 11/08/12 11/13/12	0717776 0717701 07177286 0717504 07175287 0717582 0717424 0717425 0717426 07177426 0717704 0717704	Hahn's Badger Carpet Hall Burce & Olson S Hallman Lindsay Hallman Lindsay Hallman Lindsay Houghton Mifflin Har Houghton Mifflin Hardware Distributor Harland Technology S Hay House Heins Law Office LC Schein, Henry Inc Schein, Henry Inc Hewlett Packard Comp	5707 5230 5355 5243 5361 5281 5230 5243	Other Contracted Ser Legal Services Classroom & Lab Supp Classroom & Lab Supp Building Repairs Other Supplies New Book-Resale Classroom & Lab Supp Other Contracted Ser Other Supplies Legal Services Classroom/Lab Eq. Re Classroom/Lab Eq. Re Classroom & Lab Supp	357 00 2.812 50 795 79 701 32 278 79 667 60 77 70 739 76 1.443 00 1.826 00 51.207 68 1.042 24 833 31 520 72	357.00 2.812.50 795.79 701.32 278.79 667.60 77.20 739.76 1.443.00 1.826.00 1.826.00 1.042.24 833.31
11/27/12 11/20/12 11/13/12 11/27/12 11/15/12 11/06/12	0717705 0717585 0717428 0717706 0717509 0717219	Hewlett Packard Comp Hi-Line Inc Hispanic Chamber of HMR Inc Holming Fan & Fabric Honeywell	5840 5840 5230 5220 5355 5830 5355 5830	Equipment Equipment Classroom & Lab Supp Membership & Subscri Other Contracted Ser Imprymnts/Remdling Other Contracted Ser	7, 190, 66 33,792,00 370,83 175,00 270,00 2,625,00 2,420,00 2,472,80	33,792.00 370.83 175.00 270.00 2,625.00 4,892.80
11/15/12 11/06/12 11/13/12 11/20/12 11/27/12 11/26/12 11/15/12	0717510 0003382 0003420 0003495 0003523 0003383 0003449	Hubbard Wilson & Zel Humana Insurance Com Humana Insurance Com Humana Insurance Com Humana Insurance Com Hurt Electric Inc Hurt Electric Inc	5357 5682 5682 5682 5682 5830 5355	Imprvmnts/Remdling Professional & Consu Dental Exp - Claims Dental Exp - Claims Dental Exp - Claims Dental Exp - Claims Imprvmnts/Remdling Other Contracted Ser Other Supplies Other Supplies Other Supplies	5,000.00 14,269,48	5.000.00 14.269.48 22.236.00 20.406.50 17.068.34 21.032.51 634.70
11/06/12 11/15/12 11/27/12 11/06/12 11/20/12 11/20/12 11/27/12 11/15/12 11/15/12	0717222 0717502 0717702 0717218 0717583 0717584 0717703 0717507 0717508 0003466	Hyman Enterprises LL Ariel E. Hartung Erin M. Hartung Hein Electric Supply Hein Electric Supply Henricksen Henricksen Brian N. Her Kou Her Thomas P. Heraly	5243 5243 5243 5243 5243 5840 5840 5243 5241 5201	Other Supplies Other Supplies Other Supplies Other Supplies Other Supplies Equipment Equipment Other Supplies Other Supplies Tupplies Seminars & Workshops Travel Expenses	1 17 . 88 25 . 84 3 4 . 197 . 45 2 4 . 2 21 . 86 75 . 00	971 96 75.00 75.00 116.50 25.84 34.197.45 24.221.86 75.00 75.00 278.10
11/20/12 11/20/12 11/01/12 11/06/12 11/13/12 11/06/12 11/27/12 11/27/12 11/29/12 11/13/12 11/01/12	0003467 0003468 0003344 0717220 0717460 0003384 0717707 0717777 0717429 0717165	Vickie L. Hinds Kathleen G. Hohl Robert J. Holland Nadean L. Hooks Susan G. Hornshaw Hy Test Safety Shoe Hydro Flo Products I Impact Independent Machine Industrial Controls Industrial Electroni	5 2 0 1 5 2 0 1 5 2 0 1 5 2 4 3 5 3 6 1 5 2 4 4 5 2 3 8 5 1 5 9 5 2 3 8 5 2 3 0	Travel Expenses Travel Expenses Travel Expenses Other Supplies Legal Services Production Supplies Maint. & Cust. Supp Miscellaneous Fringe Classroom/Lab Eq. Re Maint. & Cust. Supp Classroom & Lab Supp	108.20 83.25 73.31 669.00 60,000.00 129.98 486.56 65.00 193.92 2.193.33 1.759.89	108.20 83.25 73.31 69.00 60.000.98 486.56 65.00 193.92 2.193.33 1.759.89
11/06/12 11/29/12 11/13/12	0003385 0717778 0717430	Industrial Electroni Innovative Signs Inc Integrity Environmen	5 2 8 1 5 2 8 1 5 8 3 0	Classroom/Lab Eq Re Classroom/Lab Eq Re Imprvmnts/Remdling	252 70 40.70 1,100.00	252.70 40.70 1,100.00

BOARD BILL LIST Page 8 by Payee 11/30/12								
Check Date	Check No	Vendor Name		Object Description	Object Amount	Check Amt		
11/13/12 11/20/12 11/20/12 11/20/12 11/10/12 11/20/12 11/20/12 11/20/12 11/20/12 11/20/12 11/20/12 11/20/12 11/20/12 11/20/12 11/20/12 11/20/12 11/20/12 11/20/12 11/20/12 11/20/12 11/20/12 11/20/12 11/20/12 11/20/12 11/20/12 11/20/12 11/20/12 11/20/12 11/20/12 11/20/12 11/20/12 11/20/12 11/20/12 11/20/12 11/20/12 11/20/12 11/20/12 11/20/12 11/20/12 11/20/12 11/20/12 11/20/12 11/20/12 11/20/12 11/20/12 11/20/12 11/20/12 11/20/12 11/20/12 11/20/12 11/20/12 11/20/12 11/20/12 11/20/12 11/20/12 11/20/12 11/20/12 11/20/12 11/20/12 11/20/12 11/20/12 11/20/12 11/20/12 11/20/12 11/20/12 11/20/12 11/20/12 11/20/12 11/20/12 11/20/12 11/20/12 11/20/12 11/20/12 11/20/12 11/20/12 11/20/12 11/20/12 11/20/12 11/20/12 11/20/12 11/20/12 11/20/12 11/20/12 11/20/12 11/20/12	0003421 00033524 0717289 0717516 00033497 00033497 0003356 0717587 0717587 0717708 0717768 0717708 07177431 0717708 07177432 0717718 07177434 07177791 07177191 07177191 07177191 07177191 07177191 07177191 07177191 07177191 07177191 07177191 07177191 07177513 07177191 07177513 07177513 07177513 07177513 07177513 07177513 07177513 07177513 07177513 07177513 07177513 07177513 07177513 07177513 07177513 07177513 07177513 07177513 07177513 07177513 07177513 07177513 07177513 07177513 07177513 07177513 07177513	Integrys Energy Serv Interstate Batteries Interstate Parking C Iron Mountain ITU Inc ITU Inc ITU Inc ITU Inc ITU Inc JA Sparbel Corp Brennan Inc. J M Brennan Inc. J M Jackson MacCudden In Jameco Marshall Hall #405 St Clair #304 Jeff Leen Farm Jim Coleman Ltd JMB & Associates LLC Wiley & Sons Inc. Jo Johnson Controls Inc JT Packard Jimbo's Car Wash Kenmark Group Kettering National S Keystone Kind Optical Komet USA LLC Linda Kanthack Mark A. Kastelic Heidi L. Katte Dong Khang Kiigore Internationa Gloria Klimeck Kevin Kukowski Lakeland Sports Cent Lakeside Internationa Gloria Klimeck Kevin Kukowski Lakeland Sports Cent Lakeside Internationa Gloria Klimeck Kevin Kukowski Lakeland Sports Cent Lakeside Internation Landauer Inc Learning Tree Intern Liberty Parts Team I Lurie Companies Inc Gee Lee Jamie Lee Kathalina Lee Janie Lee Kathalina Lee Javier Loa Jose A. Lozano Alfredo D Luna Ma H Hudustrial Ser MAILwaukee Mailing & Mainstage Theatrical Piggly Wiggly #275 MakeMusic! Marck's State Auto Bo	$\begin{array}{c} 0.09955552111101033344307551213113119033111180401833333111100230044\\ 4.841353322411813344430755128141141073441004331418344444400338430751814110734410734411818344444444440033843075181411073441073841181444444444440033843444404003884307518181411107344107882141834444444003884307518181181181181181181181181818181818181$	Equipment Building Rental Other Contracted Ser Other Contracted Ser Other Contracted Ser Other Contracted Ser Off. General Eq. Rep Travel Expenses Resd for Encumbrance Building Repairs Resd for Encumbrance Building Repairs Resd for Encumbrance Classroom & Lab Supp Other Supplies Other Supplies Grocertes-Resale Other Supplies Imprymnts/Remdling New Book-Resale Other Supplies Supplies-Resale Travel Expenses Travel Expenses Travel Expenses Classroom & Lab Supp C	16.776 40 7.298 503 39.933 63 2000 00 43.18 96.50 178.56 338.67 1.197 31 12.500 00 285.93 575.00 961.80 49.91 5.657 00 984.00 388.50 29.000 00 29.285 93 52.75 605.00 388.850 29.000 00 49.91 5.657 00 49.91 5.657 00 49.91 5.657 00 49.83 20.85 33 20.85 33 2	16. 776. 40 7. 298. 33 9. 93. 3. 63 200. 00 178. 56 338. 67 1. 197. 31 12. 500. 00 228. 75 30. 104. 50 388. 50 285. 93 565. 90 961. 80 49. 91 5. 657. 00 984. 00 984. 00 984. 00 984. 00 984. 00 984. 00 984. 00 984. 00 984. 00 984. 00 984. 00 984. 00 984. 00 984. 00 984. 00 984. 00 984. 00 984. 00 984. 00 984. 00 984. 00 984. 00 984. 00 984. 00 984. 00 984. 00 984. 00 984. 00 75. 00 75. 00 75. 00 75. 00 75. 00 75. 00 75. 00 75. 00 75. 00 75. 00 75. 00 75. 00 75. 00 75. 00 75. 00 75. 00 75. 00 75. 00 75. 00 75. 00 75. 00 75. 00 75. 00 75. 00 75. 00 75. 00 75. 00 75. 00 75. 00 75. 00 75. 00 75. 00 75. 00 75. 00 75. 00 75. 00 75. 00 75. 00 75. 00 75. 00 75. 00 75. 00 75. 00 75. 00 75. 00 75. 00 75. 00 75. 00 75. 00 75. 00 75. 00 75. 00 75. 00 75. 00 75. 00 75. 00 75. 00 75. 00 75. 00 75. 00 75. 00 75. 00 75. 00 75. 00 75. 00 75. 00 75. 00 75. 00 75. 00 75. 00 75. 00 75. 00 75. 00 75. 00 75. 00 75. 00 75. 00 75. 00 75. 00 75. 00 75. 00 75. 00 75. 00 75. 00 75. 00 75. 00 75. 00 75. 00 75. 00 75. 00 75. 00 75. 00 75. 00 75. 00 75. 00 75. 00 75. 00 75. 00 75. 00 75. 00 75. 00 75. 00 75. 00 75. 00 75. 00 75. 00 75. 00 75. 00 75. 00 75. 00 75. 00 75. 00 75. 00 75. 00 75. 00 75. 00 75. 00 75. 00 75. 00 75. 00 75. 00 75. 00 75. 00 75. 00 75. 00 75. 00 75. 00 75. 00 75. 00		

BOARD BILL LIST	Page	9
by Payee 11/30/12		

				, 00, 12		
Check Date	Check No	Vendor Name		Object Description	Object Amount	Check Amt
11/27/12 11/13/12 11/20/12 11/08/12 11/20/12	0003526 0717436 0717594 0717293 0717595	Masstech Americas In Matheson Tri-Gas Inc Matheson Tri-Gas Inc McGraw-Hill Companie McGraw-Hill Companie	5230 5230 5707 5707	Resd for Encumbrance Classroom & Lab Supp Classroom & Lab Supp New Book-Resale New Book-Resale	7,000.00 857.42 2,996.92 200.20 690.24	7,000.00 857.42 2,996.92 200.20 1,054.44
		McGraw-Hill Companie  MCM Electronics Inc Med Worldwide Medcom Trainex Medical College of W Medical Cost Medical Cost Medical Systems Inc Menards Menards Menards Menards Menards Menards Menards Michael Best & Fried MicroMain Corporatio Mid States Carbide I Midas Miller Baking Co Mil	7 2 4 2 4 4 6 0 7 7 7 8 1 1 3 3 8 8 8 8 5 5 5 5 5 5 5 5 5 5 5 5 5 5	New Book-Resale Other Supplies Classrm/Lab Equip. Classrm/Lab Equip. Software Classroom & Lab Supp Administration Expen Professional & Consu Classrm/Lab Equip. Legal Services Other Supplies Maint. & Cust. Supp General Eq. Rep Classroom/Lab Eq. Rep Classroom/Lab Eq. Rep Classroom/Lab Eq. Rep Groceries-Resale Groceries-Resale Groceries-Resale Groceries-Resale Groceries-Resale Acct Rec Advance to Acct Rec Advance to Payable to OPEB Trus A/R Matc Foundation Payable to OPEB Trus A/R Matc Foundation Payable to OPEB Trus Other Expense Seminars & Workshops Other Supplies Legal Services Other Supplies Imprymnts/Remdling Acct Rec Advance to	1. 330. 00 6. 210. 75 1. 990. 00 6. 24 9. 452. 58 1. 240. 05 2.8. 82 43. 76 35. 94 2. 81 25. 000. 00 1. 433. 50 31. 25 1. 148. 73 5. 401. 39 1. 006. 74 1. 765. 88 499. 27 1. 652. 30 97. 342. 74 1. 900. 00 31. 665. 87 750. 00 316. 204. 32 63. 832. 66	
11/13/12 11/01/12 11/20/12 11/01/12 11/15/12 11/29/12 11/06/12 11/20/12	0717439 0003359 0003502 0717169 0717521 0717783 0717233	Journal Sentinel Milwaukee Transport Milwaukee Transport Milwaukee Urban Leag Milwaukee Urban Leag Water Council Milwaukee Water Work Minitab Inc	5714 4854 4854 1340 1340 5355	Acct Rec Advance to Acct Rec Advance to Other Contracted Ser Water	11,461,21 1,935,17 20,000,00 15,195,81	33.54 4.517.00 2.925.50 11.461.21 1.935.17 20.000.00 15.195.81 4.386.00
11/15/12	0717522 0717170	Morris Midwest MSC Industrial Suppl	5 2 8 1 5 2 3 0	Classroom/Lab Eq. Re Classroom & Lab Supp	762.01 3,178.40	762.01 3,178.40

BOARD BILL LIST Page 10 by Payee 11/30/12									
Check Date	Check No	Vendor Name		Object Description	Object Amount	Check Amt			
11/20/12 11/27/12 11/27/12 11/27/12 11/27/12 11/29/12 11/20/12 11/20/12 11/20/12 11/20/12 11/20/12 11/20/12 11/20/12 11/20/12 11/20/12 11/20/12 11/20/12 11/20/12 11/20/12 11/20/12 11/20/12 11/20/12 11/20/12 11/20/12 11/20/12 11/20/12 11/20/12 11/20/12 11/20/12 11/20/12 11/20/12 11/20/12 11/20/12 11/20/12 11/20/12 11/20/12 11/20/12 11/20/12 11/20/12 11/20/12 11/20/12 11/20/12 11/20/12 11/20/12 11/20/12 11/20/12 11/20/12 11/20/12 11/20/12 11/20/12 11/20/12 11/20/12 11/20/12 11/20/12 11/20/12 11/20/12 11/20/12 11/20/12 11/20/12 11/20/12 11/20/12 11/20/12 11/20/12 11/20/12 11/20/12 11/20/12 11/20/12 11/20/12 11/20/12 11/20/12 11/20/12 11/20/12 11/20/12 11/20/12 11/20/12 11/20/12 11/20/12 11/20/12 11/20/12 11/20/12 11/20/12 11/20/12	07177602 0717721 07177440 07177440 07177517 0703471 0717714 0717714 0717714 0717719 0003473 0717720 0717720 0717720 0717720 0717720 0717720 0717720 0717720 0717720 0717720 0717720 0717720 0717720 0717720 0717720 0717720 0717720 0717720 0717720 0717720 0717720 0717720 0717720 0717720 0717720 0717720 0717720 0717720 0717720 0717720 0717720 0717720 0717720 0717720 0717720 0717720 0717720 0717720 0717720 0717720 0717720 0717720 0717720 0717720 0717720 0717720 0717720 0717720 0717720 0717720 0717720 0717720 0717720 0717720 0717720 0717720 0717720 0717720 0717720 0717720 0717720 0717720 0717720 0717720 0717720 0717720 0717720 0717720 0717720 0717720 0717720 0717720 0717720 0717720 0717720 0717720 0717720 0717720 0717720 0717720 0717720 0717720 0717720 0717720 0717720 0717720 0717720 0717720 0717720 0717720 0717720 0717720 0717720 0717720 0717720 0717720 0717720 0717720 0717720 0717720 0717720 0717720 0717720 0717720 0717720 0717720 0717720 0717720 0717720 0717720 0717720 0717720 0717720 0717720 0717720 0717720 0717720 0717720 0717720 0717720 0717720 0717720 0717720 0717720 0717720 0717720 0717720 0717720 0717720 0717720 0717720 0717720 0717720	MSC Industrial Suppl MSC Industrial Suppl MULTICULTUTAL Commun Munger Technical Ser Jill Machi Madison National Lif Manuel Martinez Lois H. Maurer John T. McGivern John T. McGivern Dean A. Mertins Chris D. Michalski Justin E. Migliano Milwaukee Sewing Martha Montes Moody's Investors Sv Hmong Moua Johnny R. Munoz James C. Murphy N Systems Inc Nancy's Notions Genuine Parts Compan Nasco National Educational National Educations Nations Roof Nations Roof Nature's Nook Nat	52443 524743 524743 55262443 552622222270 5526235 552270 5534833 55235 5534833	Classroom & Lab Supp Classroom & Lab Supp Acct Rec Advance to Other Contracted Ser Program Production Life Insurance Pay Other Supplies Travel Expenses Program Production Other Supplies Travel Expenses Equipment Other Supplies Admin Exp-Debt Servi Other Supplies Program Production Other Supplies Admin Exp-Debt Servi Other Supplies Program Production Other Supplies Program Production Other Supplies Program Production Other Supplies Travel Expenses Wendership & Subscri Technical Operations Other Supplies Travel Expenses Membership & Subscri Traffic Travel Expenses Membership & Subscri Trechnical Operations Supplies Classroom/Lab Eq. Re Technical Operations	99 88 707 80 1.598 23 75 00 2.565 00 43.162.54 75.00 187 12 10.000 00 20.000.00 84 00 97 00 100.00 3.906.00 15.00	99 88 707 80 1.598 27 2.565 00 2.565 00 43.162 54 775 00 2.565 00 10.000 00 3.906 00 97 000 10.850 00 10.850 00 2.440 00 2.96 29 2.445 88 8.40 00 2.000 00 2.000 00 2.000 00 2.000 00 2.000 00 2.000 00 2.000 00 2.000 00 2.000 00 2.000 00 2.000 00 2.000 00 2.000 00 2.000 00 2.000 00 2.000 00 2.000 00 2.000 00 2.000 00 2.000 00 2.000 00 2.000 00 2.000 00 2.000 00 2.000 00 2.000 00 2.000 00 2.000 00 2.000 00 2.000 00 2.000 00 2.000 00 2.000 00 2.000 00 2.000 00 2.000 00 2.000 00 2.000 00 2.000 00 2.000 00 2.000 00 2.000 00 2.000 00 2.000 00 2.000 00 2.000 00 2.000 00 2.000 00 2.000 00 2.000 00 2.000 00 2.000 00 2.000 00 2.000 00 2.000 00 2.000 00 2.000 00 2.000 00 2.000 00 2.000 00 2.000 00 2.000 00 2.000 00 2.000 00 2.000 00 2.000 00 2.000 00 2.000 00 2.000 00 2.000 00 2.000 00 2.000 00 2.000 00 2.000 00 2.000 00 2.000 00 2.000 00 2.000 00 2.000 00 2.000 00 2.000 00 2.000 00 2.000 00 2.000 00 2.000 00 2.000 00 2.000 00 2.000 00 2.000 00 2.000 00 2.000 00 2.000 00 2.000 00 2.000 00 2.000 00 2.000 00 2.000 00 2.000 00 2.000 00 2.000 00 2.000 00 2.000 00 2.000 00 2.000 00 2.000 00 2.000 00 2.000 00 2.000 00 2.000 00 2.000 00 2.000 00 2.000 00 2.000 00 2.000 00 2.000 00 2.000 00 2.000 00 2.000 00 2.000 00 2.000 00 2.000 00 2.000 00 2.000 00 2.000 00 2.000 00 2.000 00 2.000 00 2.000 00 2.000 00 2.000 00 2.000 00 2.000 00 2.000 00 2.000 00 2.000 00 2.000 00 2.000 00 2.000 00 2.000 00 2.000 00 2.000 00 2.000 00 2.000 00 2.000 00 2.000 00 2.000 00 2.000 00 2.000 00 2.000 00 2.000 00 2.000 00 2.000 00 2.000 00 2.000 00 2.000 00 2.000 00 2.000 00 2.000 00 2.000 00 2.000 00 2.000 00 2.000 00 2.000 00 2.000 00 2.000 00 2.000 00 2.000 00 2.000 00 2.000 00 2.000 00 2.000 00 2.000 00 2.000 00 2.000 00 2.000 00 2.000 00 2.000 00 2.000 00 2.000 00 2.000 00 2.000 00 2.000 00 2.000 00 2.000 00 2.000 00 2.000 00 2.000 00 2.000 00 2.000 00 2.000 00 2.000 00 2.000 00 2.000 00 2.000 00 2.000 00 2.000 00 2.000 00 2.000 00 2.000 00 2.000 00 2.000 00 2.000 00 2.000 00 2.000 00 2.000 00 2.000 00 2.000 00 2.000 00 2.000 00 2.000 00 2.000 00 2			
11/06/12	0003387	PB Communications LL	5711 5230 5830	Supplies-Resale Classroom & Lab Supp Imprvmnts/Remdling	~38.92 183.22 2,920.00	144.30			

BOARD BILL LIST	Page	11
by Payee 11/30/12		

BOARD BILL LIST Page 12

Check	Check	Vendor		Object	Object	Check
Date	No	Name		Description	Amount	Amt
11/15/12	0003453	PB Communications LL	5830	Classrm/Lab Equip.	2,280.00	2 , 2 8 0 . 0 0
11/20/12	0003504	PB Communications LL	5830		2,320.00	2 , 3 2 0 . 0 0
11/13/12	0003425	PDQ Tooling Inc	5248		466.00	1 , 0 8 9 . 4 0
			5248 5230 5707 5707 5707 5704 2323 5704 5244 5245 5259 3411 5244 3418 5244	Classrm/Lab Equip Classroom & Lab Supp Groceries-Resale New Book-Resale Groceries-Resale Gr	466.00 623.40 499.11 1.204.19 1.593.00 26.124.25 4.847.50 450.00 179.25 93.00	
11/20/12	0003505	Remel Inc	5230	Classroom & Lab Súpp	389.95	389.95
11/01/12	0717180	ReNew Life Formulas	5243	Other Supplies	303.60	303.60
11/20/12	0717621	Resco	5840	Equipment	9,571.00	9,571.00
11/27/12	0717729	RICOH Americas Corpo	3411	Resd for Encumbrance	75,520.00	75,520.00
11/27/12	0717730	Rinderle Door Co	3411	Resd for Encumbrance	2,565.83	2,565.83
11/06/12	0717249	Ring & DuChateau Inc	5830	Imprvmnts/Remdling	4,260.00	4,260.00
11/15/12	0717529	Ring & DuChateau Inc	5830	Imprvmnts/Remdling	650.00	650.00

by Payee 11/30/12							
Check Date	Check No	Vendor Name		Object Description	Object Amount	Check Amt	
			1144444444444443553331118888000144455555555555555555555555555	Description  Classroom & Lab Supp  Classroom & Lab Supp  Classroom & Lab Supp  Other Supplies  Program Production  Program Production  Program Production	Amount  359 70 528 00 682 60 200 00 100 00 1 000 00 1 000 00 1 000 00 1 662 64 2 47 93 6 90 6 90 18 660 07 4 752 53 3 804 62 7 34 91 446 97 7 91 67 518 64 3 75 18 64 2 987 63 1 210 88 11 441 99 4 455 92 7 482 35 1 719 70 157 25 2 75 38 2 4 15 27 74 1 593 82 4 157 77 1 1593 82 4 1567 77 1 1593 82 4 1567 77 1 1593 82 4 1593 82 4 1567 77 1 1593 82 4 1567 77 1 1593 82		
			5673	Technical Operations Studio Equipment Rep	2,996.00 1,289.00	4,285.00	

			BILL LIST Payee /30/12	Page 13		
Check Date	Check No	Vendor Name		Object Description	Object Amount	Check Amt
11/08/12 11/20/12	0717304 0717625	Scantron Corporation Scantron Corporation	5 2 4 3 5 2 3 0 5 8 4 0	Other Supplies Classroom & Lab Supp Equipment	490.47 314.54 5.850.00	490.47 6,164.54
11/06/12	0717251	Schindler Elevator C	5353	Elevator P.M. Other Contracted Ser	428.51 4,584.07	5,012.58
11/20/12 11/29/12 11/20/12	0717626 0717796 0717627	Schindler Elevator C Schlossmann's Honda School District of W	5355 5230 5418	Other Contracted Ser Classroom & Lab Supp Room Rental	787.12 31.44 19.617.45	787.12 31.44 19.617.45
11/27/12 11/08/12 11/06/12	0717738 0717305 0003392	School Specialty SCRIP SAFE Security Seeing the Word LLC	5230 5260 5355	Classroom & Lab Supp Printing & Duplicati Other Contracted Ser	317.54 2,133.40 1,920.00	317.54 2,133.40 1,920.00
11/06/12	0717252	Sendiks Food Mkt	5 2 4 3 5 2 3 0	Other Supplies Classroom & Lab Supp	315.71 357.44	673.15
11/27/12 11/27/12 11/08/12	0717740 0717741 0003406	Service Express Inc Service Painting Cor Service Wholesale In	5840 5830 5711	Equipment Imprvmnts/Remdling Supplies-Resale	13,704.50 5,800.00 13,538.67	13,704.50 5,800.00
11/13/12	0003428	Service Wholesale In Service Wholesale In	5711 5711	Supplies-Resale Supplies-Resale	2,892.27	13,403,29 2,892,27 241,72
11/20/12	0003506 0003532	Service Wholesale In Service Wholesale In	5711 5711	Supplies-Resale Supplies-Resale	3,344.83 8,086.88	3,344.83 8,086.88
11/29/12 11/29/12 11/29/12	0003562 0717797 0717798	Service Wholesale In Shaw Industries Inc Sherwin Williams	5711 5840 5238	Supplies-Resale Equipment Maint. & Cust. Supp	376.06 10,890.43	372.30 10,375.39
11/20/12	0717628 0717253	SIGMAnet Inc Sign A Rama	5 8 4 0 5 2 4 4	Equipment Production Supplies	320.40 6,917.50 1,008.00	320.40 6.917.50 1.008.00
11/13/12 11/08/12	0717457 0717306	SkillSets Online Professional Interpr		Equipment Other Contracted Ser	4,900 00 558.00	4,900.00 558.00
11/27/12 11/06/12 11/27/12	0717742 0717254 0717743	Professional Interpr Social Development C Sound Media LLC	5355 1340 5243	Other Contracted Ser Acct Rec Advance to	155.00 7,755.85	155.00 7,755.85
11/13/12	0717458	SourceDne HealthCare Speedy Metals LLC		Other Supplies Classroom & Lab Supp Classroom & Lab Supp	209.78 224.58 6,558.15	209.78 224.58 6,558.15
11/20/12 11/15/12	0717629 0717531	Speedý Metals LLC St Francis Auto Wrec	5230 5230	Classroom & Lab Supp Classroom & Lab Supp	124.26 125.00	124.26 125.00
11/13/12 11/20/12 11/06/12	0717459 0717630 0717255	St Joseph Inc St Paul Seafood LLC	5243 5704 5241	Other Supplies Groceries-Resale	62.00 471.09	62.00 471.09
11/00/12	0717233	Staples Advantage	5260 5243	Office Supplies Printing & Duplicati Other Supplies	10,994.37 245.49 2,467.38	14,344.38
11/01/12	0717183	State Industrial Pro	5230 5238	Classroom & Lab Supp Maint. & Cust. Supp	637.14 932.43	932.43
11/29/12 11/20/12 11/13/12	0717801 0003507 0003429	State Industrial Pro Stay Lite Lighting I Stericycle Inc	5355 5830 5355	Other Contracted Ser Imprvmnts/Remdling Other Contracted Ser	1,136.40 1,265.00	1,136.40
11/06/12	0717256	Sysco Eastern Wiscon	5704 5714	Groceries-Resale Classroom & Lab Supp	36.73 405.22 860.25	36.73 1,265.47
11/06/12 11/15/12 11/20/12	0717250 0717530	San-A-Care Inc San-A-Care Inc	5238 5238	Maint. & Cust. Supp Maint. & Cust. Supp	1,138.22 1,465.99	1,138.22 1,465.99
11/27/12 11/27/12	0717623 0717736 0717737	San-A-Care Inc San-A-Care Inc Juana Sanchez	5238 5238 5243	Maint. & Cust. Supp Maint. & Cust. Supp Other Supplies	468.30 2,245.50 15.00	468.30 2,245.50
11/20/12 11/20/12	0003475	Dean H. Schlueter Carrie S. Schoner	5243 5201	Other Supplies Other Supplies Travel Expenses	79,19 33,30	15.00 79.19 33.30
11/01/12	0003350	Mona Schroeder-Beers	5201	Travel Expenses	106.56	106.56

#OARD BILL LIST Page 14 by Payee 11/30/12								
Check Date	Check No	Vendor Name		Object Description	Dbject Amount	Check Amt		
11/27/12 11/20/12 11/13/12 11/13/12 11/13/12 11/13/12 11/13/12 11/13/12 11/13/12 11/13/12 11/13/12 11/13/12 11/13/12 11/13/12 11/13/12 11/13/12 11/13/12 11/13/12 11/13/12 11/13/12 11/13/12 11/13/12 11/13/12 11/13/12 11/13/12 11/13/12 11/13/12 11/13/12 11/13/12 11/13/12 11/13/12 11/13/12 11/13/12 11/13/12 11/13/12 11/13/12 11/13/12 11/13/12 11/13/12 11/13/12 11/13/12 11/13/12 11/13/12 11/13/12 11/13/12 11/13/12 11/13/12 11/13/12 11/13/12 11/13/12 11/13/12 11/13/12 11/13/12 11/13/12 11/13/12 11/13/12 11/13/12 11/13/12 11/13/12 11/13/12 11/13/12 11/13/12 11/13/12 11/13/12 11/13/12 11/13/12 11/13/12 11/13/12 11/13/12 11/13/12 11/13/12 11/13/12 11/13/12 11/13/12 11/13/12 11/13/12 11/13/12 11/13/12 11/13/12 11/13/12 11/13/12 11/13/12 11/13/12 11/13/12 11/13/12 11/13/12 11/13/12 11/13/12 11/13/12 11/13/12 11/13/12 11/13/12 11/13/12 11/13/12 11/13/12 11/13/12 11/13/12 11/13/12	0003513 0003479 0003369 0717456 00033479 0717799 0717800 0003479 0003479 0003479 0003479 0003479 0717746 07177185 0717753 0717753 0717753 0717753 0717753 0717753 0717753 0717753 0717753 0717753 0717753 0717753 0717753 0717753 0717753 0717753 0717753 0717753 0717753 0717753 0717753 0717753 0717753 0717753 0717753 0717753 0717753 0717753 0717753 0717753 0717753 0717753 0717753 0717753 0717753 0717753 0717753 0717753 0717753 0717753 0717753 0717753 0717753 0717753 0717753 0717753 0717753		1121518013131315330033014424441584523333311113095959590055555555555555555555	Travel Expenses Travel Expenses Travel Expenses Contracted Employmen Supplies-Resale Other Contracted Ser Travel Expenses	959 / 1 611 . 27 29 . 79 143 . 53 296 . 98 1 . 221 . 74 179 . 90 1 . 008 . 55 109 . 95	59 40 113 78 24 42 21 44 00 1 036 54 95 74 200 00 167 92 110 00 180 93 74 99 13 330 00 963 200 959 71 641 06 440 51 1.221 74 11.221 74 11.221 74 11.221 74 11.221 74 12.23 467 10 307 48 66 28 12 3.467 10 307 48 67 28 12 3.467 10 307 48 66 48 500 66 12 28 12 3.467 10 307 48 50 68 60 00 2.580 00 2.580 00 2.580 00 2.580 00 2.580 00 2.580 00 2.580 00 2.580 00 2.580 00 2.580 00 2.580 00 2.580 00 2.580 00 2.580 00 2.580 00 2.580 00 2.580 00 2.580 00 2.580 00 2.580 00 2.580 00 2.580 00 2.580 00 2.580 00 2.580 00 2.580 00 2.580 00 2.580 00 2.580 00 2.580 00 2.580 00 2.580 00 2.580 00 2.580 00 2.580 00 2.580 00 2.580 00 2.580 00 2.580 00		

BOARD BILL LIST	Page	15
by Payee 11/30/12	•	

Check	Check	Vendor	,	Object	Object	Check
Date	No	Name		Description	Amount	Amt
11/13/12 11/06/12 11/06/12 11/20/12 11/20/12 11/29/12	0717463 0717259 0717257 0717635 0717636 0717804	US Energy Services I US Postmaster United Parcel Servic United Parcel Servic United Parcel Servic United Parcel Servic	5355 5259 5259 5259 5259 5259	Other Contracted Ser Postage Postage Postage Postage Postage	800.00 3,800.00 172.62 90.26 87.64 26.73	800.00 3,800.00 172.62 90.26 87.64 26.73
11/01/12 11/13/12 11/15/12 11/20/12 11/27/12 11/15/12 11/15/12	0717188 0717464 0717540 0717638 0717751 0717537 0717538	United Way Vanguard Computers I VEE Corporation Veolia ES Solid Wast VMware Inc Fong Vang Jonathan Vang	5211 5840 5243 5355 5840 5243 5243	Seminars & Workshops Equipment Other Supplies Other Contracted Ser Equipment Other Supplies Other Supplies	10.00 4,821.28 8,000.00 187.86 18,750.00 75.00	10.00 4,821.28 8,000.00 187.86 18,750.00 75.00 75.00
11/15/12 11/20/12 11/13/12 11/20/12 11/20/12	0717539 0003481 0717465 0717639 0717640	Zia Vang Nancy J. Vrabec WACTE Conference Man Walman Instrument Gr Wards Natural Scienc	5243 5201 5211 3411 5230 5840 5359	Other Supplies Travel Expenses Seminars & Workshops Resd for Encumbrance Classroom & Lab Supp Equipment Waste Disposal	75.00 106.00 525.00 3,424.00 757.72 8,013.88	75.00 106.00 525.00 3.424.00 8.771.60
11/06/12 11/08/12 11/13/12 11/29/12	0717260 0717310 0717466 0717806	Waste Management of Waste Management of Waste Management of Waste Management of	5359 5359 5359 5355 5355	Waste Disposal Waste Disposal Waste Disposal Other Contracted Ser Waste Disposal	6 2 2 . 8 3 3 , 3 8 4 . 4 1 5 5 7 . 4 6 1 , 4 1 9 . 7 4 4 8 5 . 2 7	622.83 3.384.41 1.977.20 485.27
11/06/12 11/13/12 11/20/12 11/06/12 11/15/12 11/20/12	0717261 0717467 0717641 0717262 0717541 0717642	Waukesha Cöunty Tech We Energies Wells Fargo Ins Svcs Werner Electric Supp Werner Electric Supp Werner Electric Supp	5233 5243 5357 5248 5840 5840 5248	Books Other Supplies Professional & Consu Classrm/Lab Equip Equipment Equipment Classrm/Lab Equip	54.00 16.04 20,000.00 1,124.91 291.72 24,484.37 1,048.41	54.00 16.04 20.000.00 1,113.66 288.80 25,320.93
11/01/12 11/01/12 11/27/12 11/06/12 11/15/12 11/20/12 11/01/12 11/01/12	0717191 0717192 0717752 0717263 0717543 0717643 0717193 0717194	West Allis Blueprint West Allis Historica WI Asbestos Seminar Wide Eye Productions Wide Eye Productions WI Ahead WCCAA Wisconsin Oept of Ju	5230 5211 5211 5243 5243 5211 5226	Classroom & Lab Supp Seminars & Workshops Seminars & Workshops Other Supplies Other Supplies Seminars & Workshops Membership & Subscri	97.40 40.00 30.00 150.82 1.157.19 70.00 75.00	97.40 40.00 30.00 150.82 1,157.19 70.00 75.00 2.080.00
11/13/12 11/13/12 11/29/12 11/15/12 11/06/12 11/06/12 11/06/12 11/15/12 11/27/12 11/20/12	0717468 0717469 0717807 0717544 0717264 0717311 0717265 0717542 0003514 0003483	Wisconsin Dept of Ju Wisconsin Kenworth Wisconsin Library Se Wisconsin News Track Wisconsin Technical World Fuel Services Window to the World Whitefish Bay Cleane Joanne L. Williams Ann Wilson Charles J. Wimmer	522430 522340 522340 52218 5274 5274 5661 5601	Object Description Other Contracted Ser Postage Postage Postage Postage Postage Postage Postage Seminars & Workshops Equipment Other Supplies Other Supplies Other Supplies Travel Expenses Seminars & Workshops Resd for Encumbrance Classroom & Lab Supp Equipment Other Supplies Classroom & Lab Supp Equipment Waste Disposal Waste Disposal Waste Disposal Waste Disposal Waste Disposal Waste Disposal Other Contracted Ser Waste Disposal Other Supplies Other Su	21.00 759.59 3.872.00 315.00 7.800.00 2.618.00 2.650.00 243.53 1.700.00 381.72	21 00 759.59 3.872.00 315.00 7.800.00 2.618.00 2.650.00 2.43.53 1,700.00 381.72 86.58
11/06/12 11/20/12	0003371	Oebra A. Wisniewski Kathleen M. Worzalla	5668 5201	Program Production Travel Expenses	1,225.00	1,225.00

			b y	BILL LIST Payee 30/12	Page 16	
Check Date	Check No	Vendor Name		Object Description	Object Amount	Check Amt
11/20/12 11/13/12 11/29/12 11/29/12 11/27/12 11/15/12 11/13/12 11/20/12 11/29/12 11/29/12 11/29/12	0003485 0717470 0717808 0717753 0717545 0717546 0717471 0717644 0717809 0717547 0717810	Erwin A. Wuehr Xpedx Xpedx Xerox Corporation Keng Xiong Vuepao Xiong Young Dental Manufac YRC YRC Stephanie P. Yang Henry Schein Inc Zee Medical Inc	5 2 4 4 4 5 2 4 4 4 5 2 6 0 0 5 8 4 4 3 5 7 1 1 1 5 7 0 7 5 7 2 4 3 6 2 3 8	Travel Expenses Production Supplies Production Supplies Printing & Duplicati Equipment Other Supplies Other Supplies Supplies-Resale New Book-Resale New Book-Resale Other Supplies Classroom & Lab Supp Maint. & Cust. Supp	90.47 138.03 1.044.00 41.68 103.850.20 75.00 75.00 1.791.90 603.53 726.55 75.00 125.89 3.851.10	90.47 138.03 1.044.00 103.891.88 75.00 75.00 1.791.90 603.53 726.55 75.00 125.89 3.851.10
					4.901,128.99	4,900,172.32

		0 v a	er \$25	BILL LIST 00 By Check No /30/12	Page 1	
Check Date	Check No	Vendor Name		Object Description	Object Amount	Check Amt
11/01/12 11/01/12 11/01/12 11/01/12 11/01/12 11/06/12	0003354 0003356 0003357 0003358 0003359 0003372	Grunau Brennan Inc. J M Michael Best & Fried Milwaukee Area Tech Milwaukee Transport Absolute Constructio	2227 4854 5830	Resd for Encumbrance Resd for Encumbrance Legal Services Payable to OPEB Trus Commissions – Bus Imprymnts/Remdling	47,230.00 12,500.00 25,000.00 97,342.74 4,517.00 7,372.46	47,230.00 12,500.00 25,000.00 97,342.74 4,517.00 224,270.19
11/06/12 11/06/12 11/06/12 11/06/12 11/06/12 11/06/12 11/06/12 11/06/12 11/06/12 11/06/12 11/06/12 11/08/12 11/08/12	0003373 0003376 0003378 0003379 0003380 0003383 0003383 0003383 0003386 0003396 0003396	B&H Photo Video Pro Creative Business In Dave's Machine Repai DEB Wholesale Inc Full Compass Systems Giddings Hawkins Humana Insurance Com Hurt Electric Inc Miller Baking Co PB Communications LL Robert W Baird & Co Baker Yilly Virchow Burkhart Constructio Forest Incentives Lt	5355 5682 5830 5704 5830 5970 5357 3411 5243	Resd for Encumbrance Equipment Imprvmnts/Remdling Equipment Groceries-Resale Equipment Other Contracted Ser Dental Exp - Claims Imprvmnts/Remdling Groceries-Resale Imprvmnts/Remdling Admin Exp-Debt Servi Professional & Consu Resd for Encumbrance Other Supplies	216,897.73 13,217.90 5,613.50 5,139.38 5,686.53 5,581.00 4,105.00 14,269.48 21,032.51 5,401.39 2,920.00 31,250.00 18,000.00 165,545.57 4,649.18	13,217,90 5,613,50 5,139,38 5,686,53 5,581,00 4,105,00 14,269,48 21,032,51 5,401,39 2,920,00 31,250,00 18,000,00 165,545,57 5,029,68
11/08/12 11/08/12 11/08/12 11/13/12 11/13/12 11/13/12 11/13/12 11/13/12 11/13/12 11/13/12 11/13/12 11/15/12 11/20/12 11/20/12 11/20/12 11/20/12 11/20/12 11/20/12 11/20/12 11/20/12 11/20/12 11/20/12 11/20/12 11/20/12 11/20/12 11/20/12 11/20/12 11/20/12 11/20/12 11/20/12 11/20/12 11/20/12 11/20/12 11/20/12 11/20/12 11/20/12 11/20/12 11/20/12 11/20/12 11/20/12	0003403 0003404 0003416 0003416 0003416 000342 000342 000342 000345 000345 000345 000345 000345 000345 000345 000345 000345 00035 00035 00035 00035 00035 00035 00035 00035	Moody's Investors Sv Northeast Wisconsin Service Wholesale In Brailsford & Dunlave Burkhart Constructio C H Coakley & Co Humana Insurance Com Integrys Energy Serv Service Wholesale In T Y Design Studio LL Nations Roof Paragon Development Robert W Baird & Co Building Service Inc Creative Constructor DEB Wholesale Inc Humana Insurance Com Interstate Baiteries Milwaukee Area Tech Milwaukee Area Tech Milwaukee Transport Service Wholesale In Absolute Constructio Burkhart Constructio	5704 5682 5840 2227 4854 5711 3411 5243 5250	Object Description  Resd for Encumbrance Resd for Encumbrance Resd for Encumbrance Legal Services Payable to OPEB Trus Commissions - Bus Impromnts/Remdling Resd for Encumbrance Equipment Impromnts/Remdling Equipment Other Contracted Ser Dental Exp - Claims Impromnts/Remdling Groceries-Resale Impromnts/Remdling Groceries-Resale Impromnts/Remdling Groceries-Resale Impromnts/Remdling Groceries-Resale Impromnts/Remdling Admin Exp - Debt Servi Professional & Consu Resd for Encumbrance Other Supplies Postage Admin Exp - Debt Servi Equipment Supplies-Resale Resd for Encumbrance Impromnts/Remdling Dental Exp - Claims Gas Supplies-Resale Other Contracted Ser Resd for Encumbrance Impromnts/Remdling Dental Exp - Claims Gas Other Contracted Ser Resd for Encumbrance Equipment Resd for Encumbrance Equipment Resd for Encumbrance Equipment Resd for Encumbrance Groceries-Resale Dental Exp - Claims Equipment Resd for Encumbrance Groceries-Resale Resd for Encumbrance Groceries-Resale Resd for Encumbrance Equipment Resd for Encumbrance Computer Hardware Equipment Resd for Encumbrance	380.50 10.850.00 15.756.33 13.538.67 24.224.64 8.117.10 14.880.00 22.236.00 16.776.40 2.892.27 3.330.00 18.156.87 53.172.00 16.625.00 18.019.00 18.019.00 18.019.00 18.019.00 18.019.00 18.019.00 18.019.00 20.406.50 7.298.50 31.665.87 2.925.50 31.44.83	10.850.00 15.756.33 13.403.29 24.224.64 8.117.10 14.880.00 22.236.00 16.776.40 2.892.27 3.330.07 18.156.87 53.172.00 16.625.00 18.019.00 3.296.05 20.406.50 7.298.50 31.665.87 2.925.50 3.344.83 129.350.20 27.683.29 177.263.89
11/27/12 11/27/12 11/27/12 11/27/12 11/27/12	0003522 0003523 0003524 0003526 0003527	Duet Resource Group Humana Insurance Com Interstate Parking C Masstech Americas In Milwaukee Area Tech	5 8 4 0 3 4 1 1 5 8 4 0 5 6 8 2 5 4 1 9 3 4 1 1 2 2 2 7	Equipment Resd for Encumbrance Equipment Dental Exp - Claims Building Rental Resd for Encumbrance Payable to DPEB Trus	147,770.92 29,460.52 22,450.74 17,068.34 39,933.63 7,000.00 316,204.32	22,450.74 17,068.34 39,933.63 7,000.00 316,204.32
		Ov e	r \$250	BILL LIST O By Check No 30/12	Page 2	
Check Date	Check No	Vendor Name		Object Description	Object Amount	Check Amt

		0 v e	er \$251	BILL LIST 00 By Check No /30/12	Page 2	
			11,	/30/12		
Check Date	Check No	Vendor Name		Object Description	Object Amount	Check Amt
11/27/12 11/27/12 11/27/12 11/27/12 11/29/12 11/29/12	0003528 0003530 0003532 0003533 0003553	Milwaukee Area Tech Paragon Development Service Wholesale In Ultimate Refinishing Burkhart Constructio CDW Government	2227 5840 5711 5830 3411 3411 5243	Supplies-Resale Imprymnts/Remdling Resd for Encumbrance Resd for Encumbrance Other Supplies	63,832,66 7,596,00 8,086,88 2,580,00 100,402,90 44,352,51 699,15	63.832.66 7,596.00 8,086.88 2,580.00 100,402.90 46,683.01
11/29/12 11/29/12 11/29/12 11/29/12 11/01/12	0003555 0003556 0003558 0003561 0717148 0717151	Creative Constructor 5 Corners Giddings Hawkins Madison National Lif Gallagher, Arthur J. Career Youth Develop	5840 3411 5355 5280 2224 5442 1340 5432	Equipment Resd for Encumbrance Other Contracted Ser Building Repairs Life Insurance Pay Liability Insurance Acct Rec Advance to Uncoll Student Fee E	43 162 64	21,064.77 2,634.13 5,305.00 43,162.54 8,392.10 6,168.40
11/01/12 11/01/12 11/01/12 11/01/12	0717152 0717155 0717160 0717162	Community Playthings Double T Enterprises Armstrong, Frank Graybar	5 8 4 0 5 8 3 0 5 8 3 0 5 8 4 0 5 2 3 8 5 2 8 0	Equipment Imprvmnts/Remdling Imprvmnts/Remdling Equipment Maint. & Cust Supp	4,511.00 3,875.00 3,990.00 13,333.20 591.73	4.511 00 3.875.00 3.990 00 15.416 40
11/01/12 11/01/12 11/01/12 11/01/12 11/01/12 11/01/12 11/01/12 11/06/12 11/06/12 11/06/12 11/06/12 11/06/12 11/06/12	0717169 0717170 0717177 0717177 0717178 07177189 0717201 0717205 0717205 0717207 0717213	Milwaukee Urban Leag MSC Industrial Suppl Nature's Nook Power Clean Janitori Publishers Diversifi Speedy Metals LLC University of Wi-Mil Badger State Industr Susanne E. Barthel Boelter Companies C Coakley Relocation Dueco Inc Ecker Envelope Inc Edward Don & Company	1340 52330 58355 522340 3411 56840 58341 5714	Imprvmnts/Remdling Other Contracted Ser Printing & Duplicati Classroom & Lab Supp Acct Rec Advance to Resd for Encumbrance Program Production Equipment Imprvmnts/Remdling Resd for Encumbrance Printing & Duplicati Classroom & Lab Supp	6,323.20 2,650.00 8,022.67 6,558.15 34,390.84 12,442.00 3,400.00 2,779.69 4,958.00 69,905.00 3,803.70	11.461 21 3.178 40 6.323.20 2.650 00 8.022.67 6.558.15 34.390.84 12.442.00 2.779.69 4.958.00 69.905.00 3.803.78
11/06/12 11/06/12	0717217 0717219	John A. Gurda Honeywell	5840 5668 5355 5830	Equipment Program Production Other Contracted Ser Imprymnts/Remdling	6,035.33 8,100.00 2,420.00 2,472.80	8,100.00 4,892.80
11/06/12 11/06/12 11/06/12 11/06/12 11/06/12 11/06/12 11/06/12 11/06/12 11/06/12 11/06/12 11/06/12 11/06/12	0717224 0717226 0717231 0717233 0717233 0717237 0717240 0717243 0717249 0717245 0717251	Marchese Inc., V John T. McGevern Milwaukee Employment Milwaukee Water Work PaperThin Inc Pepsi Beverages Comp Pritzlaff Wholesale QuadGraphics Inc Schindler Elevator C Social Development C Staples Advantage	5763455 5763455 577266 57726 57726 57726 57726 57726 57726 57726 57726 57726 57726 57726 57726 57726 57726 57726 57726 57726 57726 57726 57726 57726 57726 57726 57726 57726 57726 57726 57726 57726 57726 57726 57726 57726 57726 57726 57726 57726 57726 57726 57726 57726 57726 57726 57726 57726 57726 57726 57726 57726 57726 57726 57726 57726 57726 57726 57726 57726 57726 57726 57726 57726 57726 57726 57726 57726 57726 57726 57726 57726 57726 57726 57726 57726 57726 57726 57726 57726 57726 57726 57726 57726 57726 57726 57726 57726 57726 57726 57726 57726 57726 57726 57726 57726 57726 57726 57726 57726 57726 57726 57726 57726 57726 57726 57726 57726 57726 57726 57726 57726 57726 57726 57726 57726 57726 57726 57726 57726 57726 57726 57726 57726 57726 57726 57726 57726 57726 57726 57726 57726 57726 57726 57726 57726 57726 57726 57726 57726 57726 57726 57726 57726 57726 57726 57726 57726 57726 57726 57726 57726 57726 57726 57726 57726 57726 57726 57726 57726 57726 57726 57726 57726 57726 57726 57726 57726 57726 57726 57726 57726 57726 57726 57726 57726 57726 57726 57726 57726 57726 57726 57726 57726 57726 57726 57726 57726 57726 57726 57726 57726 57726 57726 57726 57726 57726 57726 57726 57726 57726 57726 57726 57726 57726 57726 57726 57726 57726 57726 57726 57726 57726 57726 57726 57726 57726 57726 57726 57726 57726 57726 57726 57726 57726 57726 57726 57726 57726 57726 57726 57726 57726 57726 57726 57726 57726 57726 57726 57726 57726 57726 57726 57726 57726 57726 57726 57726 57726 57726 57726 57726 57726 57726 57726 57726 57726 57726 57726 57726 57726 57726 57726 57726 57726 57726 57726 57726 57726 57726 57726 57726 57726 57726 57726 57726 57726 57726 57726 57726 57726 57726 57726 57726 57726 57726 57726 57726 57726 57726 57726 57726 57726 57726 57726 57726 57726 57726 57726 57726 57726 57726 57726 57726 57726 57726 57726 57726 57726 57726 57726 57726 57726 57726 57726 57726 57726 57726 57726 57726 57726 57726 57726 57726 57726 57726 57726 57726 57726 57726 57726 57726 57726 57726 57726 57726 57726 57726 57726 57726 5	Groceries-Resale Program Production Acct Rec Advance to Water Operating Supplies Groceries-Resale Campus Cards Payable Groceries-Resale Printing & Duplicati Imprymnts/Remdling Elevator P. M. Other Contracted Ser Acct Rec Advance to Office Supplies Printing & Duplicati	13,516 99 10,000,00 13,365 91 15,195 81 4,575 00 26,124,25 4,847,50 5,893,01 6,597,33 4,260,00	13.516.99 10.000 00 13.365.91 15.195.81 4.575 00 26.124.25 4.847.65 5.893 01 6.597 33 4.260.00 5.012.58
			5260	Printing & Duplicati	245.49	

BOARD BILL LIST Over \$2500 By Check 11/30/12	No	Page	3
-----------------------------------------------------	----	------	---

Check	Check	Vendor		Object	Object	Check
Date	No	Name		Oescription	Amount	Amt
Date  11/06/12 11/06/12 11/06/12 11/08/12 11/08/12 11/08/12 11/08/12 11/08/12 11/08/12 11/08/12 11/08/12 11/08/12 11/08/12 11/08/12 11/08/12 11/13/12 11/13/12 11/13/12 11/13/12 11/13/12 11/13/12 11/13/12 11/13/12 11/13/12 11/13/12 11/13/12	0717259 0717264 0717265 0717273 0717273 0717273 0717274 0717290 0717290 0717290 0717310 0717310 0717310 0717310 0717401 0717401 0717401 0717401 0717402 0717410 0717410 0717412 0717427	Name  US Postmaster Wisconsin Technical Window to the World PSI BakeMark USA LLC  General Communicatio JMB & Associates LLC Milwaukee Art Museum Reinhart FoodService Reinhart FoodService S&S Worldwide Inc Waste Management of World Fuel Services Allcon LLC  Apple Inc Balestrieri CA Solutions Inc College Board Four Star Beauty Sup Geopassive Developme Heins Law Office LLC Hewlett Packard Comp	430911404404440444045555555555555555555555	Oescription  Other Supplies Classroom & Lab Supp Postage Resd for Encumbrance Technical Operations Equipment Classroom & Lab Supp Groceries-Resale Resd for Encumbrance Imprymnts/Remdling Other Expense Groceries-Resale Classroom & Lab Supp Groceries-Resale Classroom & Lab Supp Equipment Waste Disposal Maint. & Cust. Supp Imprymnts/Remdling Resd for Encumbrance Equipment Resd for Encumbrance Equipment Resd for Encumbrance Equipment Resd for Encumbrance Imprymnts/Remdling Other Supplies Equipment Imprymnts/Remdling Other Supplies Equipment Imprymnts/Remdling Legal Services Other Supplies Equipment	Amount  2. 467 38 6637.14 3.800.00 7.800.00 2.6550.00 2.861.00 1.030.48 8.0655.92 22.541.00 2.5657.00 2.560.00 18.6660.07 4.752.53 3.804.62 7.34.91 3.382.30 3.384.41 2.618.00 20.639.69 1.063.06 20.328.00 3.000.00 5.203.70 6.129.45	
11/13/12	0717444	Platt Construction I	3411	Resd for Encumbrance	180,853.40	180,853.40
11/13/12	0717445	Positive Impact	5243	Other Supplies	2,795.54	2,795.54
11/13/12	0717452	Reinhart FoodService	5704	Groceries-Resale	2,987.63	4,198.51
11/13/12	0717453	Reinhart FoodService	5714 5704 5714	Classroom & Lab Supp Groceries-Resale Classroom & Lab Supp	1,210.88 11,441.99 4,455.92	15,897.91
11/15/12 11/15/12 11/15/12 11/15/12	0717455 0717450 0717460 0717462 0717462 0717481 0717481 0717491 0717493 0717497 0717497 0717502	Satellite Services L SkillSets Online Susan G. Hornshaw Tropicana Chilled DS Vanguard Computers I AT&I Concensus Consulting Creative Diagnostics Unemployment Insuran Eichenbaum & Associa Eyeon Software Inc Graybar  Holming Fan & Fabric	5684604040 55555555555555555555555555555555	Technical Operation's Equipment Legal Services Groceries-Resale Equipment Telephone Equipment Classroom & Lab Supp Unemployment Insuran Equipment Equipment Equipment Maint. & Cust. Supp Other Supplies Imprymnts/Remdling	4 941 50 4 900 00 60 000 00 3 467 10 4 821 28 37 666 43 5 491 50 3 .093 96 11 285 13 64 560 00 6 106 00 5 925 60 687 0	4,941.50 4,900.00 50,000.00 3,467.10 4,821.28 37,666.43 5,491.50 3,093.96 11,285.13 64,560.00 6,786.36
	0717510	Hubbard Wilson & Zel	5357	Professional & Consu	5,000.00	5,000 00
	0717520	Milwaukee Sewing	5840	Equipment	3,906.00	3,906.00
	0717526	QuadGraphics Inc	5260	Printing & Duplicati	6,388.61	6,388 61

0νε									LIST Check 2	No
-----	--	--	--	--	--	--	--	--	--------------------	----

Page	4	
------	---	--

			- 1	/30/12		
Check Date	Check No	Vendor Name		Object Description	Object Amount	Check Amt
11/15/12 11/15/12 11/20/12 11/20/12 11/20/12	0717527 0717540 0717555 0717556 0717559	Quick Fue1 VEE Corporation Ampco System Parking Arbitrage Rebate Com Auto Paint and Suppl	5238 5243 5419 2310 5711 5230	Maint. & Cust. Supp Other Supplies Building Rental Accrued Irs Rebate Supplies-Resale	4 , 8 4 3 , 9 3 8 , 00 0 , 0 0 3 , 6 7 5 , 0 0 2 4 , 4 5 0 , 0 0 2 , 5 6 2 , 2 2	4,843,93 8,000.00 3,675.00 24,450.00 5,364.70
11/20/12 11/20/12 11/20/12 11/20/12 11/20/12 11/20/12 11/20/12	0717560 0717562 0717564 0717567 0717574 0717581 0717581	Bruce Company of Wis Career Youth Develop Cengage Learning	5840 5355 1340 5707 5270 5840	Maint. & Cust. Supp Other Supplies Building Rental Accrued Irs Rebate Supplies-Resale Classroom & Lab Supp Equipment Other Contracted Ser Acct Rec Advance to New Book-Resale Advertising Equipment Resd for Encumbrance	2,002,40 10,998.00 4,200.00 3,825.82 5,940.51 29,561.71 72,289.61 75,743.61 34,197.45	10.998.00 4.200.00 3.825.82 5.940.51 29.561.71 72.289.61 75.743.61
11/20/12 11/20/12 11/20/12 11/20/12 11/20/12 11/20/12	0717587 0717590 0717593 0717594 0717597 0717601	Jackson MacCudden In Learning Tree Intern MakeMusic! Matheson Tri-Gas Inc Medical Cost Minitab Inc	3411 5840 5840	Resd for Encumbrance Equipment Equipment Classroom & Lab Supp Administration Expen	30,104.50 5,620.00 4,519.95 2,996.92 6,210.75	34,197,45 30,104,50 5,620,00 4,519,95 2,996,92 6,210,75 4,386,00
11/20/12 11/20/12 11/20/12	0717606 0717617 0717621	National Public Radi Reinhart FoodService Resco	5674 5704 5714 5840	Technical Operations Groceries-Resale Classroom & Lab Supp	8,060.00 7,482.35 1,719.70	8,060.00 9,202.05 9,571.00
11/20/12	0717624 0717625	Satellite Services L Scantron Corporation	5673 5230	Equipment Technical Operations Studio Equipment Rep Classroom & Lab Supp Equipment Room Rental Equipment	2,996.00 1,289.00 314.54	4,285.00 6,164.54
11/20/12 11/20/12 11/20/12 11/20/12	0717627 0717628 0717639 0717640	School District of W SIGMAnet Inc Walman Instrument Gr Wards Natural Scienc	5 8 4 0 3 4 1 1 5 2 3 0	Resd for Encumbrance Classroom & Lab Supp	5,850,00 19,617,45 6,917,50 3,424,00 757,72	19.617.45 6.917.50 3.424.00 8.771.60
11/20/12 11/20/12	0717641 0717642	Wells Fargo Ins Svcs Werner Electric Supp	5 8 4 0 5 3 5 7 5 8 4 0 5 2 4 8	Equipment Professional & Consu Equipment	8 013 88 20 000 00 24 484 37	20.000 00 25,320 93
1 1/27/12 1 1/27/12 1 1/27/12 1 1/27/12 1 1/27/12 1 1/27/12	0717650 0717652 0717653 0717664 0717665 0717668	ABB Inc Adecco Employment Se Advance Shade & Drap Ampco System Parking Area Rental & Sales AT&T	3411 5840 5840 5419 5247 5454	Resd for Encumbrance Equipment Equipment Building Rental Special Occasions Telephone	227,252 00 4,746 00 5,685.00 41,976.75 5,421.80 1,000.47	2 2 7 . 2 5 2 . 0 0 4 . 7 4 6 . 0 0 5 . 6 8 5 . 0 0 4 1 . 9 7 6 . 7 5 5 . 4 2 1 . 8 0 2 . 9 7 5 . 4 7
11/27/12 11/27/12 11/27/12 11/27/12	0717675 0717683 0717690 0717691	Caregiving Club Inc Corporate Design Int Eichenbaum & Associa Emergency Medical Pr	5282 5357 5840 5270 5230 5243 5248	Off. General Eq. Rep Professional & Consu Equipment Advertising Classroom & Lab Supp Other Supplies	1,975.00 3,000.00 45,232.40 40,685.00 2,716.53 2,534.87	3,000.00 45,232.40 40,685.00 6,490.00
11/27/12 11/27/12 11/27/12 11/27/12 11/27/12	0717694 0717696 0717698 0717701 0717703	Rosa Castro Feinberg Flag Center Forrer Business Inte Hall Burce & Olson S Henricksen	5355 5830 5840 5361 5840	Equipment Professional & Consu Equipment Classrm/Lab Equip. Resd for Encumbrance Equipment Equipment Building Rental Special Occasions Telephone Off. General Eq. Rep Professional & Consu Equipment Advertising Classroom & Lab Supp Other Supplies Classrm/Lab Equip Other Contracted Ser Imprumnts/Remdling Equipment Legal Services Equipment	5,500.00 6,522.00 23,017.94 2,812.50 24,221.86	5,500.00 6,522.00 23,017.94 2,812.50 24,221.86

BDARD	BILL	LIST				
Over \$250	0 By	Check	Νo			
11/30/12						

Page	5		
------	---	--	--

Check Date	Check No	Vendor Name		Object Description	Object Amount	Check Amt
11/27/12 11/27/12 11/27/12 11/27/12 11/27/12 11/27/12 11/27/12 11/27/12 11/27/12 11/27/12 11/27/12 11/27/12 11/27/12 11/27/12 11/27/12 11/27/12 11/27/12 11/27/12 11/27/12 11/29/12 11/29/12 11/29/12 11/29/12 11/29/12	0717705 0717710 0717711 0717713 0717714 0717714 0717724 0717728 0717728 0717729 0717740 0717740 0717749 07177753 0717763 0717763 0717783 0717783 0717783	Hewlett Packard Comp JT Packard Kilgore Internationa Jil Machi John T. McGivern Milwaukee Employment Platt Construction I Reinhart FoodService RICOH Americas Corpo Rinderle Door Co Service Express Inc Service Painting Cor United States Postal VMware Inc Xerox Corporation AVI Systems Inc Blackbaud Care Plus Dental Pla Melli Law SC Water Council Nielsen Media Resear Shaw Industries Inc Unum Life Insurance	5 4 4 1 1 5 7 6 6 8 4 3 4 1 1 1 5 6 6 6 4 4 4 1 1 1 5 5 6 6 4 4 4 1 1 1 3 3 4 8 4 9 5 3 8 4 5 5 3 6 6 4 4 2 4 5 5 5 6 6 4 4 2 4 5 5 5 6 6 4 4 2 4 5 5 5 6 6 4 4 2 4 5 5 5 6 6 6 4 2 4 5 5 5 6 6 6 4 2 4 5 5 5 6 6 6 4 2 4 5 5 5 6 6 6 4 2 4 5 5 5 6 6 6 4 2 4 5 5 6 6 6 4 2 4 5 5 6 6 6 4 2 4 5 6 6 6 4 2 6 6 6 6 6 6 6 6 6 6 6 6 6 6 6	Equipment Resd for Encumbrance Supplies-Resale Program Production Program Production Acct Rec Advance to Resd for Encumbrance Classroom & Lab Supp Grocertes-Resale Resd for Encumbrance Resd for Encumbrance Equipment Imprymmts/Remdling Postage Equipment Equipment Equipment Contracted Ser Dental Exp - Premium Legal Services Other Contracted Ser Audience Research Equipment Life Insurance Pay	33.792.00 29.000.00 4.635.69 2.565.00 20.000.00 8.077.50 38.646.95 2.064.24 4.527.71 75.520.00 2.565.83 13.704.50 5.800.00 10.000.00 118.750.00 18.750.00 18.750.00 2.565.83 13.704.50 5.800.00 10.000.00 10.000.00 4.8.10.00	33.792.00 29.000.00 4.635.69 2.565.00 20.000.00 8.077.50 38.646.95 6.591.95 75.520.00 2.565.83 13.704.50 5.800.00 10.000.00 18.750.00 103.891.88 104.668.00 4.810.00 20.134.95 94.452.58 20.000.00 6.566.39 10.375.39 21.418.91
11/29/12	0717807 0717811	Wisconsin Library Se Zee Medical Inc	5104 5840 5238	Life Insurance Equipment Maint. & Cust. Supp	2,173.68 3,872.00 3,851.10 4,607.950.84	3,872.00 3,851.10 4,607,088.57
					4,001,330.04	4,001,000.57

BOARD BILL LIST	Page 1
Over \$2500 By Payee	·

Check Date	Check No	Vendor Name		Object Description	Object Amount	Check Amt
11/27/12 11/06/12	0717650 0003372	ABB Inc Absolute Constructio	3411 5830 3411	Resd for Encumbrance Imprymnts/Remdling Resd for Encumbrance	227,252.00 7,372.46 216,897.73	227,252.00 224,270.19
11/27/12 11/27/12 11/13/12	0003515 0717652 0717401	Absolute Constructio Adecco Employment Se Allcon LLC	3411 5840 5830 3411	Resd for Encumbrance Equipment Imprymnts/Remdling Resd for Encumbrance	129,350.20 4,746.00 20,639.69	129,350.20 4,746.00 21,702.75
11/20/12 11/27/12 11/13/12 11/20/12	0717555 0717664 0717402 0717556	Ampco System Parking Ampco System Parking Apple Inc Arbitrage Rebate Com	5419 5419 5840	Building Rental Building Rental Equipment Accrued Irs Rebate	3,675.00 41,976.75 20,328.00 24,450.00	3,675.00 41,976.75 20,328.00 24,450.00
11/27/12 11/01/12 11/15/12 11/27/12	0717665 0717148 0717481 0717668	Area Rental & Sales Gallagher, Arthur J. AT&T AT&T	5247 5442 5454 5454	Special Occasions Liability Insurance Telephone	5,421.80 8,392.10 37,666.43	5, 421.80 8,392.10 37,666.43 2,975.47
11/20/12	0717559	Auto Paint and Suppl	5282 5711 5230	Telephone Off. General Eq. Rep Supplies-Resale Classroom & Lab Supp	1,975.00 2,562.22 2,802.48	5,364.70
11/08/12 11/29/12 11/27/12 11/06/12 11/06/12 11/08/12	0717273 0717763 0717653 0717653 0717201 0003396	PSI AVI Systems Inc Advance Shade & Orap B&H Photo Video Pro Badger State Industr Robert W Baird & Co	5840 5840 5840 5840 3411 5970	Equipment Equipment Equipment Equipment Equipment Resd for Encumbrance Admin Exp-Debt Servi	2,861.00 104.668.00 5,685.00 13,217.90 12,442.00 31,250.00	2,861.00 104,668.00 5,685.00 13,217.90 12,442.00 31,250.00
11/20/12 11/08/12	0003489 0717274	Robert W Baird & Co BakeMark USA LLC	5970 5714 5704	Admin Exp-Debt Servi Classroom & Lab Supp Groceries-Resale	12,750.00 1,030.48 8,065.92	12,750.00
11/20/12 11/08/12 11/13/12	0717560 0003397 0717404	Baker Pool Fitness & Baker Tilly Virchow Balestrieri	5840 5357 3411 5830	Equipment Professional & Consu Resd for Encumbrance Imprymnts/Remdling	10,998.00 18,000.00 3,000.00 5,203.70	10,998.00 18,000.00 8,203.70
11/29/12 11/06/12 11/13/12 11/20/12 11/13/12 11/13/12 11/29/12 11/29/12 11/06/12 11/06/12 11/13/12 11/13/12 11/13/12 11/20/12 11/20/12 11/20/12	0717766 0717705 0003416 0717562 0003398 0003317 0003553 0717203 00034553 0717407 071764 0717675 0003519	Blackbaud Boelter Companies Brailsford & Dunlave Bruce Company of Wis Burkhart Constructio Burkhart Constructio Burkhart Constructio Burkhart Constructio Burkhart Constructio Susanne E. Barthel Building Service Inc C Coakley Relocation C H Coakley & Co CA Solutions Inc Career Youth Develop Career Youth Develop Career Youth Develop Caregiving Club Inc CDW Government	558401 558411 5111111 334411 5111111 5111111 51111111 51111111 5111111	Other Contracted Ser Equipment Resd for Encumbrance Other Contracted Ser Resd for Encumbrance Program Production Equipment Imprvmnts/Remdling Imprvmnts/Remdling Imprvmnts/Remdling Acct Rec Advance to Uncoll Student Fee E Acct Rec Advance to Professional & Consu Other Supplies Computer Hardware Equipment	4,810.00 2,779.69 24,224.64 4,200.00 165,545.57 8,117.10 27,683.29 100,402.90 3,400.00 16,625.00 4,958.00 14,880.00 6,129.45 8,668.40 -2,500.00 3,825.82 3,000.00 32,25.82	4 . 8 10 . 0 0 2 . 77 9 . 69 24 . 22 4 . 64 4 . 200 . 00 165 . 545 . 57 8 . 117 . 10 27 . 683 . 29 100 . 402 . 90 3 . 400 . 00 16 . 625 . 00 4 . 958 . 00 14 . 880 . 00 6 . 129 . 45 6 . 168 . 40 3 . 825 . 82 3 . 000 . 00 177 . 263 . 89
11/29/12	0003554	CDW Government	3 4 1 1 3 4 1 1 5 2 4 3	Resd for Encumbrance Resd for Encumbrance Other Supplies	29.460.52 44.352.51 699.15	46,683.01

			er \$25	BILL LIST 00 By Payee 30/12	Page 2
Check Date	Check No	Vendor Name		Object Description	Object Amount
11/20/12 11/13/12 11/01/12	0717410	Cengage Learning College Board Community Playthings Concensus Consulting	5840 5707 5243 5840 5840	Equipment New Book-Resale Other Supplies Equipment	1,631.35 5,940.51 15,015.00 4,511.00

Check Amt

11/20/12 11/13/12 11/10/12 11/15/12 11/15/12 11/20/12 11/20/12 11/20/12 11/20/12 11/20/12 11/20/12 11/20/12 11/20/12 11/20/12 11/20/12 11/20/12 11/20/12 11/20/12 11/20/12 11/20/12	0717567 0717410 071717489 0717489 0717689 071769 0003376 0003555 0717491 0717767 00033492 0717493 07177212 0003528 07177212 0003528 07177212 07177212	Cengage Learning College Board Community Playthings Concensus Consulting Corporate Design Int Creative Business In Creative Constructor Creative Constructor Creative Diagnostructor Creative Diagnostructor Creative Diagnostructor Creative Diagnostructor Care Plus Dental Pla DEB Wholesale Inc Unemployment Insuran Double I Enterprises Dueco Inc Duet Resource Group Dave's Machine Repai Ecker Envelope Inc Eichenbaum & Associa Eichenbaum & Associa Eichenbaum & Associa	5 2 6 0 5 8 4 0 5 2 7 0 5 2 7 0 5 2 3 0 5 2 4 3 5 2 4 8	Equipment New Book-Resale Other Supplies Equipment Equipment Equipment Imprymnts/Remdling Resd for Encumbrance Resd for Encumbrance Classroom & Lab Supp Dental Exp - Premium Groceries-Resale Groceries-Resale Unemployment Insuran Imprymnts/Remdling Resd for Encumbrance Equipment Equipment Printing & Duplicati Equipment Advertising Advertising Classroom & Lab Supp Other Supplies Classroom & Lab Supp Classroom & Lab Supp Equipment Classroom & Lab Supp Classroom & Lab Supp Classroom & Lab Supp Equipment	21,064.77 3,064.77 20,134.95 5,686.53	5,940,51 15,015,00 4,511,50 4,511,50 45,232,40 5,613,50 18,019,00 21,064,77 3,093,96 20,134,95 5,613,49 5,133,296,05 1,296,05 1,296,05 1,296,05 1,296,05 1,296,05 1,296,05 1,296,05 1,296,05 1,296,05 1,296,05 1,296,05 1,296,05 1,296,05 1,296,05 1,296,05 1,296,05 1,296,05 1,296,05 1,296,05 1,296,05 1,296,05 1,296,05 1,296,05 1,296,05 1,296,05 1,296,05 1,296,05 1,296,05 1,296,05 1,296,05 1,296,05 1,296,05 1,296,05 1,296,05 1,296,05 1,296,05 1,296,05 1,296,05 1,296,05 1,296,05 1,296,05 1,296,05 1,296,05 1,296,05 1,296,05 1,296,05 1,296,05 1,296,05 1,296,05 1,296,05 1,296,05 1,296,05 1,296,05 1,296,05 1,296,05 1,296,05 1,296,05 1,296,05 1,296,05 1,296,05 1,296,05 1,296,05 1,296,05 1,296,05 1,296,05 1,296,05 1,296,05 1,296,05 1,296,05 1,296,05 1,296,05 1,296,05 1,296,05 1,296,05 1,296,05 1,296,05 1,296,05 1,296,05 1,296,05 1,296,05 1,296,05 1,296,05 1,296,05 1,296,05 1,296,05 1,296,05 1,296,05 1,296,05 1,296,05 1,296,05 1,296,05 1,296,05 1,296,05 1,296,05 1,296,05 1,296,05 1,296,05 1,296,05 1,296,05 1,296,05 1,296,05 1,296,05 1,296,05 1,296,05 1,296,05 1,296,05 1,296,05 1,296,05 1,296,05 1,296,05 1,296,05 1,296,05 1,296,05 1,296,05 1,296,05 1,296,05 1,296,05 1,296,05 1,296,05 1,296,05 1,296,05 1,296,05 1,296,05 1,296,05 1,296,05 1,296,05 1,296,05 1,296,05 1,296,05 1,296,05 1,296,05 1,296,05 1,296,05 1,296,05 1,296,05 1,296,05 1,296,05 1,296,05 1,296,05 1,296,05 1,296,05 1,296,05 1,296,05 1,296,05 1,296,05 1,296,05 1,296,05 1,296,05 1,296,05 1,296,05 1,296,05 1,296,05 1,296,05 1,296,05 1,296,05 1,296,05 1,296,05 1,296,05 1,296,05 1,296,05 1,296,05 1,296,05 1,296,05 1,296,05 1,296,05 1,296,05 1,296,05 1,296,05 1,296,05 1,296,05 1,296,05 1,296,05 1,296,05 1,296,05 1,296,05 1,296,05 1,296,05 1,296,05 1,296,05 1,296,05 1,296,05 1,296,05 1,296,05 1,296,05 1,296,05 1,296,05 1,296,05 1,296,05 1,296,05 1,296,05 1,296,05 1,296,05 1,296,05 1,296,05 1,296,05 1,296,05 1,296,05 1,296,05 1,296,05 1,296,05 1,296,05 1,296,05 1,296,05 1,296,05 1,296,05 1,296,05 1,296,05 1,296,05 1,296,05 1,296,05 1,296,05 1,296,05 1,296,05 1,296,05 1,2
11/15/12 11/06/12	0717497 0717214	Eyeon Software Inc Edward Don & Company	5840 5714 5840	Equipment Classroom & Lab Supp Equipment	6,106.00 119.95 6,035.33	6,106.00 6,155,28
11/29/12 11/27/12 11/08/12	0003556 0717696 0003401	5 Corners Flag Center Forest Incentives Lt	5355 5830 5243	Other Contracted Ser Imprvmnts/Remdling Other Supplies	2,634.13 6,522.00 4,649.18	2,634.13 6,522 00 5,029.68
11/20/12 11/27/12 11/13/12 11/13/12 11/01/12 11/06/12 11/27/12 11/08/12 11/06/12 11/29/12 11/01/12	0717580 0717698 0717416 0717581 0003380 0717694 0717283 0003381 0003558 0717162	Forrer Business Inte Forrer Business Inte Four Star Beauty Sup Armstrong, Frank FUJIFILM North Ameri Full Compass Systems Rosa Castro Feinberg General Communicatio Giddings Hawkins Giddings Hawkins Graybar	E 3 E E	Classroom & Lab Supp Equipment Other Contracted Ser Imprvmnts/Remdling Other Supplies Postage Equipment Equipment Equipment Imprvmnts/Remdling Resd for Encumbrance Equipment Other Contracted Ser Resd for Encumbrance Other Contracted Ser Building Repairs Equipment Maint. & Cust. Supp Building Repairs Equipment Maint. & Cust. Supp Other Supplies Resd for Encumbrance Inprvmnts/Remdling Program Production Legal Services Legal Services Other Supplies	380.50 72.289.61 23.017.94 17.250.00 3.990.00 75.743.61 5.581.00 5.500.00 22.541.00 4.105.00 5.305.00 13.333.20	72,289 61 23,017,94 17,250 00 3,990 00 75,743 61 5,581 00 5,500 00 22,541 00 4,105 00 5,305 00 15,416 40
11/15/12	0717502	Graybar	5840 5238	Equipment Maint, & Cust. Supp	1,491.47 5,925.60 668.70	6.786.36
11/01/12 11/13/12 11/06/12 11/27/12 11/13/12 11/13/12	0003354 0717421 0717217 0717701 0717426 0717427	Grunau Geopassive Developme John A. Gurda Hail Burce & Olson S Heins Law Office LLC Hewlett Packard Comp	5668	urner supplies Resd for Encumbrance Imprvmnts/Remdling Program Production Legal Services Legal Services Other Supplies	192.06 47,230.00 13,079.50 8,100.00 2,812.50 51,207.68 520.72	47,230,00 13,079,50 8,100,00 2,812,50 51,207,68 7,711,38

BOARD	BILL	LIST
Over \$25 11/	00 By	Payee
11/	30/12	

Page 3

11/15/12	Check Date	Check No	Vendor Name		Object Description	Object Amount	Check Amt
11/15/12 0003451 Nations Roof 3411 Resd for Encumbrance 18,156.87 18,156.87 11/01/12 0717173 Nature's Nook 5830 Imprymnts/Remdling 6,323.20 6,323.20	Date  11/27/12 11/15/12 11/16/12 11/15/12 11/16/12 11/16/12 11/120/12 11/120/12 11/120/12 11/120/12 11/120/12 11/120/12 11/120/12 11/120/12 11/120/12 11/120/12 11/120/12 11/120/12 11/120/12 11/120/12 11/120/12 11/120/12 11/120/12 11/120/12 11/120/12 11/120/12 11/120/12 11/120/12 11/120/12 11/120/12 11/120/12 11/120/12 11/120/12 11/120/12 11/120/12 11/120/12 11/120/12 11/120/12 11/120/12 11/120/12 11/120/12 11/120/12 11/120/12 11/120/12 11/120/12 11/120/12 11/120/12 11/120/12 11/120/12 11/120/12 11/120/12 11/120/12 11/120/12 11/120/12 11/120/12 11/120/12 11/120/12 11/120/12 11/120/12 11/120/12 11/120/12 11/120/12 11/120/12 11/120/12	No 0717705 0717509 0717519 0717519 0717519 0717518 00033425 00033495 00033495 00033495 00033496 0003466 0717584 07177290 07177170 07177590 07177590 07177710 07177590 07177717 07177590 07177777 07177290 07177777 07177290 07177777 07177290 07177787 07177290 07177787 07177290 0717787 07177290 07177890 07177891 07177891 07177891 07177891 07177891 07177891 07177891 07177891 07177891 07177891 07177891 07177891 07177891 07177891 07177891 07177891 07177891 07177891	Hewlett Packard Comp Holming Fan & Fabric Honeywell  Hubbard Wilson & Zel Humana Insurance Com Hurt Electric Inc Henricksen Susan G. Hornshaw Integrys Energy Serv Interstate Batteries Interstate Parking C Brennan Inc. J M Jackson MacCudden In JMB & Associates LLC JT Packard Kilgore Internationa Learning Tree Intern MakeMusic! Marchese Inc. V Masstech Americas In Matheson Tri-Gas Inc Medical Cost Medical Cost Medical Cost Melli Law SC Michael Best & Fried Milwaukee Area Tech Milwaukee Transport Milwaukee Transport Milwaukee Water Work Minitab Inc MSC Industrial Suppl Jill Machi Madison National Lif John T. McGivern Milwaukee Sewing Moody's Investors Sv National Public Radi	$ \begin{array}{c} 0.050772222200001000911100111000411071114777778000448880035555555555555555555555555555$	Equipment Improvements/Remdling Professional & Consu Dental Exp - Claims Improvements/Remdling Equipment Equipment Equipment Equipment Building Rental Resd for Encumbrance Resd for Encumbrance Improvements/Remdling Resd for Encumbrance Resd for Encumbrance Improvements/Remdling Resd for Encumbrance Equipment Groceries-Resale Equipment Equipment Groceries-Resale Resd for Encumbrance Equipment Equipment Equipment Groceries-Resale Resd for Encumbrance Classroom & Lab Supp Administration Expen Legal Services Groceries-Resale Payable to OPEB Trus Commissions - Bus Acct Rec Advance to Commissions - Bus Acct Rec Advance	Amount  7, 190, 66 33, 792, 00 2, 625, 00 2, 420, 08 5, 000, 00 14, 269, 48 22, 236, 00 20, 406, 50 17, 068, 34 21, 032, 51 34, 197, 45 24, 221, 86 60, 000, 00 16, 776, 40 7, 298, 50 39, 933, 63 31, 25, 500, 00 40, 635, 69 5, 657, 00 29, 000, 00 4, 635, 69 5, 657, 00 29, 000, 00 4, 519, 95 13, 516, 99 7, 000, 00 4, 519, 95 13, 516, 99 7, 000, 00 4, 519, 95 13, 516, 99 7, 000, 00 4, 519, 95 13, 516, 99 7, 000, 00 15, 195, 81 316, 204, 32 63, 832, 66 210, 75 9, 452, 58 25, 000, 00 15, 195, 81 316, 204, 32 63, 832, 66 210, 75 9, 452, 58 25, 000, 00 15, 195, 81 4, 517, 00 2, 925, 50 11, 461, 21 20, 000, 00 15, 195, 81 4, 517, 00 2, 925, 50 11, 461, 21 20, 000, 00 13, 168, 54 10, 000, 00 13, 178, 40 2, 565, 00 43, 162, 54 10, 000, 00 3, 906, 00 10, 850, 00 8, 060, 00 18, 156, 87	Amt  33.792.00 2.625.00 4.892.80 5.000.08 22.236.00 27.068.34 21.032.465.00 17.068.34 21.032.45 24.221.45 60.000.00 16.776.40 39.933.63 12.500.00 30.104.50 39.933.63 12.500.00 29.000.00 45.19.95 620.00 45.19.95 621.075 825.000.00 45.19.95 621.075 825.000.00 45.19.95 7.000.00 45.19.95 7.000.00 45.19.95 7.000.00 45.19.95 7.000.00 45.19.95 7.000.00 45.19.95 7.000.00 45.19.95 7.000.00 45.19.95 7.000.00 45.19.95 7.000.00 45.19.95 825.000.00 45.19.95 825.000.00 45.19.95 825.000.00 83.165.89 83.165.89 83.165.89 83.165.89 83.178.40 83.178.40 83.178.40 83.178.40 83.178.40 83.178.40 83.178.40 83.178.40 83.178.40 83.178.40 83.178.40 83.178.40 83.178.40 83.178.40 83.178.40 83.178.40 83.178.40 83.178.40 83.178.40 83.178.40 83.178.40

B 0	ARD	BI	LL	L	I S	Т	
Over	\$25	0.0	Ву	F	a a	у	еe
	11/	30	/12				

Page 4

Over \$2500 By Payee 11/30/12							
Check	Check	Vendor		Object	Object	Check	
Date	No	Name		Description	Amount	Amt	
Date  11/29/12 11/08/12 11/08/12 11/06/12 11/15/12 11/06/12 11/06/12 11/13/12 11/01/12 11/01/12 11/01/12 11/06/12 11/06/12 11/06/12 11/06/12 11/06/12 11/06/12 11/06/12 11/06/12 11/08/12 11/08/12 11/08/12 11/08/12 11/13/12 11/08/12 11/13/12 11/08/12 11/13/12 11/20/12 11/27/12 11/08/12 11/27/12 11/08/12 11/27/12 11/08/12 11/13/12 11/20/12 11/27/12 11/08/12 11/27/12 11/08/12 11/27/12 11/06/12 11/27/12 11/06/12	No 0717787 0703404 0717237 00034530 00035380 0717239 0717240 0717444 07177445 0717526 0717527 0717247 0717247 0717247 0717247 0717247 0717247 0717247 0717247 0717247 0717247 0717247 0717527 0717527 0717621 0717730 0717301 0717455 0717621 0717728 07177455 0717624 07177625	Name  Nielsen Media Resear Northeast Wisconsin PaperThin Inc. Paragon Development Paragon Everages Comp Pepsi Beverages Inc Research Power Clean Janitori Pritzlaff Wholesale Publishers Diversifi QuadGraphics Inc QuadGraphics Inc QuadGraphics Inc Quick Fuel Resco RICOH Americas Corpo Rinderle Door Co Ring & DuChateau Inc Reinhart FoodService Reinhart FoodService Reinhart FoodService Reinhart FoodService Reinhart FoodService S&S Worldwide Inc Satellite Services L Satellite Services L Scantron Corporation Schindler Elevator C School District of W Service Express Inc Service Painting Cor	3 4 1 1 1 3 0 4 4 1 1 1 5 5 7 5 7 1 1 4 4 5 5 7 7 7 1 1 4 4 5 5 7 7 7 1 0 4 4 5 5 7 7 7 1 0 4 4 5 5 7 7 7 1 0 4 4 5 5 7 7 7 0 0 4 5 5 7 7 8 4 7 4 4 5 5 5 7 8 4 7 4 4 3 5 5 5 8 4 5 5 5 5 5 5 5 5 5 5 5 5 5 5 5	Description  Audience Research Equipment Operating Supplies Equipment Impromnts/Remdling Groceries-Resale Campus Cards Payable Resd for Encumbrance Other Supplies Other Contracted Ser Groceries-Resale Printing & Duplicati Printing & Duplicati Printing & Duplicati Maint. & Cust. Supp Equipment Resd for Encumbrance Impromnts/Remdling Groceries-Resale Classroom & Lab Supp	Amount  6.566.39 15.756.33 4.575.00 2.756.33 1.72.00 2.920.00 2.61.24.25 4.847.50 180.853.40 38.646.95 2.795.54 2.650.00 5.893.01 8.022.67 6.597.33 6.388.61 4.843.93 9.571.00 75.520.00 18.660.00 18.660.00 18.660.00 18.752.65 33.804.62 2.998.63 1.210.88 11.441.99 4.455.92 7.482.35 1.719.70 2.987.63 1.210.88 11.441.99 4.455.92 7.482.35 1.719.70 2.988.00 1.2289.00 1.288.91 1.445.99 4.455.92 7.482.35 1.719.70 2.988.61	Amt  6. 566 39  14. 575 00  7. 596 00  2. 920 00  2. 920 00  2. 920 00  3. 4. 847 50  180 .853 40  2. 650 00  5. 893 .646 95  2. 650 00  5. 893 .86  4. 843 .93  9. 571 .00  75. 520 .00  2. 3. 412 .60  4. 539 .53  4. 260 .00  2. 565 .83  4. 260 .00  2. 565 .83  4. 260 .00  2. 565 .83  4. 260 .00  2. 565 .83  4. 260 .00  2. 565 .83  4. 260 .00  2. 565 .83  4. 260 .00  2. 565 .83  4. 260 .00  2. 565 .83  4. 260 .00  2. 565 .83  4. 260 .00  2. 565 .83  4. 260 .00  2. 565 .83  4. 260 .00  2. 565 .83  4. 260 .00  2. 565 .83  4. 260 .00  2. 565 .83  4. 260 .00  2. 565 .83  4. 198 .51  15 .897 .91  9. 202 .05  6. 591 .95  3. 382 .30  4. 285 .00  6. 164 .54  5. 012 .58  19 .617 .45  13 .704 .50  5. 800 .00	
11/08/12	0003406	Service Wholesale In	5711	Supplies-Resale Supplies-Resale Supplies-Resale Supplies-Resale Equipment Equipment Equipment	13,538,67	13,403,29	
11/13/12	0003428	Service Wholesale In	5711		2,892,27	2,892,27	
11/20/12	0003506	Service Wholesale In	5711		3,344,83	3,344,83	
11/27/12	0003532	Service Wholesale In	5711		8,086,88	8,086,88	
11/29/12	0717797	Shaw Industries Inc	5840		10,890,43	10,375,39	
11/20/12	0717628	SIGMAnet Inc	5840		6,917,50	6,917,50	
11/13/12	0717457	SkillSets Online	5840		4,900,00	4,900,00	
11/06/12	0717254	Social Development C		Acct Rec Advance to	7,755 85	7,755.85	
11/01/12	0717182	Speedy Metals LLC		Classroom & Lab Supp	6,558 15	6,558.15	
11/06/12	0717255	Staples Advantage		Office Supplies	10,994 37	14,344.38	

#### BOARD BILL LIST Over \$2500 By Payee 11/30/12

Page 5

Check Date	Check No	Vendor Name		Object Description	Object Amount	Check Amt
11/13/12 11/13/12 11/27/12 11/27/12 11/27/12 11/06/12 11/15/12 11/15/12 11/15/12 11/20/12 11/20/12 11/20/12 11/20/12 11/20/12 11/20/12 11/20/12 11/20/12 11/20/12 11/20/12	0003430 0717462 0003533 0717749 0717189 07177805 07177464 0717754 07177639 0717640 0717641 0717641 0717641 0717659 07177641	T Y Design Studio LL Tropicana Chilled DS Ultimate Refinishing United States Postal University of Wi-Mil Unown Life Insurance US Postmaster Vanguard Computers I VEE Corporation VMware Inc Walman Instrument Gr Wards Natural Scienc Waste Management of Wells Fargo Ins Svcs Werner Electric Supp Wisconsin Library Se Wisconsin Library Se Wisconsin Technical World Fuel Services Window to the World Xerox Corporation Zee Medical Inc	5 5 5 5 5 5 5 5 5 5 5 5 5 5 5 5 5 5 5	Printing & Duplicati Other Supplies Classroom & Lab Supp Other Contracted Ser Groceries-Resale Imprvmnts/Remdling Postage Acct Rec Advance to Life Insurance Postage Equipment Other Supplies Equipment Other Supplies Equipment Waste Disposal Professional & Consu Equipment Classroom & Lab Supp Equipment Waste Disposal Professional & Consu Equipment Classrm/Lab Equip Equipment Resd for Encumbrance Classrm/Lab Equip Equipment Resd for Encumbrance Maint & Cust Supp Technical Operations Printing & Duplicati Equipment Maint & Cust Supp	2 4 5 4 9 2 4 6 7 3 8 6 3 7 1 4 3 3 3 3 0 0 0 0 3 4 6 7 1 0 2 5 8 0 0 0 0 1 0 0 0 0 0 0 4 8 2 1 2 8 8 0 0 0 0 0 0 1 8 75 0 0 0 0 0 3 4 2 4 4 8 4 3 7 1 0 4 8 4 1 3 8 7 2 0 0 7 8 0 0 0 2 4 4 8 4 4 3 7 1 0 4 8 4 1 3 8 7 2 0 0 7 8 0 0 0 0 2 6 5 0 0 0 0 2 6 5 0 0 0 0 2 6 5 0 0 0 0 2 6 5 0 0 0 0 0 0 0 0 0 0 0 0 0 0 0 0 0 0	3,330.00 3,467.10 2,580.00 10,000.00 34,390.84 21,418.91 3,800.00 4,821.28 8,000.00 18,750.00 3,424.00 8,771.60 3,384.41 20,000.00 25,320.93 3,872.00 7,800.00 2,650.00 103,891.88
					4,607,950.84	4,607,088.57

	TV	BOARD BILL LIST / Fund by Check No 11/30/12	Page 1
Check Check Date No	Vendor Name	Object Description	0bject Amount
11/01/12 0003340 11/01/12 0003348 11/06/12 0003366 11/06/12 0003367 11/06/12 0003371 11/06/12 0003372	Kent Aschenbrenner Kevin Kukowski Liddie M. Collins Jose A. Lozano Debra A. Wisniewski Absolute Constructio	5201 Travel Expenses 5201 Travel Expenses 5201 Travel Expenses 5201 Travel Expenses 5668 Program Production 5830 Imprvmnts/Remdling 3411 Resd for Encumbrance	149.90 126.02 292.00 55.00 1,225.00 4,440.94 62,066.22
11/06/12 0003373 11/06/12 0003377 11/06/12 0003383 11/08/12 0003401	B&H Photo Video Pro Dan Small Outdoors L Hurt Electric Inc Forest Incentives Lt	5840 Equipment 5668 Program Production 5830 Imprvmnts/Remdling 5243 Other Supplies 5259 Postage	9,317.90 1,666.00 21,032.51 4,649.18 380.50
11/08/12 0003402 11/13/12 0003423 11/13/12 0003443 11/15/12 0003443 11/20/12 0003463 11/20/12 0003471 11/20/12 0003471 11/20/12 0003471 11/20/12 0003484 11/20/12 0003488 11/20/12 0003484	Milwaukee Area Tech Member Benefits Inc T Y Design Studio LL Electronics Research Michael Brever Jose A. Lozano Lois H. Maurer Chris D. Michalski Justin E. Migliano Kathleen M. Worzalla Avid Technology Inc Forest Incentives Lt	4831 Aux. Serv. Rev No 5243 Other Supplies 5355 Other Contracted Ser 3411 Resd for Encumbrance 5201 Travel Expenses 5201 Other Supplies 5674 Other Supplies	1,900.00 1,240.05 3,330.00 691.34 128.66 33.00 187.12 97.00 100.00 85.28 1,204.29
11/20/12 0003508 11/27/12 0003518 11/27/12 0003515 11/27/12 0003521 11/27/12 0003521 11/27/12 00035230 11/27/12 0003530 11/29/12 0003530 11/01/12 0717145 11/01/12 0717145 11/01/12 0717148 11/01/12 0717187 11/01/12 0717187 11/01/12 0717187 11/06/12 0717203 11/06/12 0717203 11/06/12 0717213 11/06/12 0717225 11/06/12 0717225 11/06/12 0717225 11/06/12 0717225 11/06/12 0717225 11/06/12 0717234 11/06/12 0717234 11/06/12 0717234 11/06/12 0717234 11/06/12 0717234 11/06/12 0717234	US Brands Joanne L. Williams Absolute Constructio Dow Lohnes PLLC Masstech Americas In Paragon Development Full Compass Systems Action Express Inc Gallagher, Arthur J FedEx National Ace Hardwar ReMew Life Formulas United Parcel Servic Susanne E. Barthel C Coakley Relocation DiscClonersPlus Inc Ecker Envelope Inc John A. Gurda Hyman Enterprises LL Mark's State Auto Bo John Y. McGivern Johnny R. Munoz National Educational Publishers Diversifi QuadGraphics Inc Staples Advantage	5259 Postage 5259 Postage 5259 Postage 5259 Postage 5259 Postage 5268 Program Production 5361 Legal Services 3411 Resd for Encumbrance 5840 Equipment 5673 Studio Equipment Rep 52675 Traffic 5442 Liability Insurance 5674 Technical Operations 5243 Other Supplies 5267 Traffic 5668 Program Production 5830 Imprvmnts/Remdling 5243 Other Supplies 5260 Printing & Duplicati 5668 Program Production 5243 Other Supplies 5668 Program Production 5243 Other Supplies 5260 Printing & Duplicati 5266 Program Production 5675 Traffic 5259 Postage 5260 Printing & Duplicati 5241 Office Supplies	8,100.00 971.96 1,597.85 10,000.00 30.00 311.69 6,597.33 657.89 13.80
11/06/12 0717259 11/06/12 0717263	US Postmaster Wide Eye Productions	5259 Postage 5243 Other Supplies	3,800.00 150.82

	11	BOARD BILL LIST V Fund by Check No 11/30/12	Page 2
Check Check Date No	Vendor Name	Object Description	Object Amount
11/06/12 0717265 11/08/12 0717295 11/08/12 0717295 11/13/12 0717396 11/13/12 0717406 11/13/12 0717406 11/13/12 0717406 11/13/12 0717412 11/13/12 0717413 11/13/12 0717447 11/13/12 0717447 11/13/12 0717447 11/13/12 0717447 11/13/12 0717447 11/13/12 0717447 11/13/12 0717445 11/13/12 0717445 11/13/12 0717445 11/13/12 0717445 11/13/12 0717447 11/13/12 0717451 11/15/12 0717451 11/15/12 0717451 11/15/12 0717490 11/15/12 0717490 11/15/12 0717496 11/15/12 0717596 11/15/12 0717596 11/15/12 0717596 11/15/12 0717558 11/15/12 0717558 11/15/12 0717558 11/15/12 0717558 11/15/12 0717558 11/15/12 0717558 11/15/12 0717558 11/15/12 0717558 11/15/12 0717558 11/15/12 0717558 11/15/12 0717558 11/15/12 0717558 11/15/12 0717558 11/15/12 0717561 11/15/12 0717605 11/15/12 0717605 11/15/12 0717605 11/15/12 0717605 11/15/12 0717605 11/15/12 0717605 11/15/12 0717605 11/15/12 0717605 11/15/12 0717605 11/15/12 0717605 11/15/12 0717605 11/15/12 0717605 11/15/12 0717605 11/15/12 0717605 11/15/12 0717605 11/15/12 0717605 11/15/12 0717661 11/15/12 0717661 11/15/12 0717662 11/15/12 0717661 11/15/12 0717661 11/15/12 0717661 11/15/12 0717661 11/15/12 0717661 11/15/12 0717661 11/15/12 0717661 11/15/12 0717661 11/15/12 0717661 11/15/12 0717661 11/15/12 0717661 11/15/12 0717665 11/15/12 07176675 11/15/12 0717675 11/15/12 0717675 11/15/12 0717675	Window to the World Milwaukee Art Museum Pitney Bowes AccuWeather ATAT C Coakley Relocation Denise Callaway Reis Controll Forms Inc EMI Music Distributi Hewlett Packard Comp Milwaukee County Positive Impact Gerard Randall Regency Janitorial S Satellite Services L I Tapp ATAT ATAT BBC Worldwide Americ DAS Food Services In Detroit Public Telev ExxonMobil Eyeon Software Inc Hay House Nancy's Notions QuadGraphics Inc Time Warner Cable VEE Corporation Wide Eye Productions Action Express Inc Audio Video Distribu Etchenbaum & Associa FedEx N Systems Inc National Educational National Public Radi Push Button Gadget I QuadGraphics Inc Satellite Service L United Parcel Servic Veolia ES Solid Wast ACD Direct ATAT Mobility Ampco System Parking Aria Communications ATAT Denise Callaway Reis Caregiving Club Inc Convio Inc JI Packard	5674 Technical Operations 5658 Other Expense 5259 Postage 5674 Technical Operations 5674 Technical Operations 5830 Imprvmnts/Remdling 5668 Program Production 5260 Printing & Duplicati 5243 Other Supplies 5840 Equipment 5243 Other Supplies 5668 Program Production 5830 Imprvmnts/Remdling 5674 Technical Operations 5830 Imprvmnts/Remdling 5674 Technical Operations 5830 Imprvmnts/Remdling 5674 Technical Operations 5830 Imprvmnts/Remdling 5675 Traffic 5243 Other Supplies 5244 Technical Operations 5257 Traffic 5677 Traffic 5677 Traffic 5674 Technical Operations 5259 Postage 5674 Technical Operations 5259 Other Contracted Ser 5454 Telephone 5668 Program Production 5355 Other Contracted Ser 5454 Telephone 5668 Program Production 5355 Other Contracted Ser 5454 Telephone 5668 Program Production 5357 Other Contracted Ser 5454 Telephone	2.650.00 1.93.11 302.23 491.635 200.00 532.12 16.00 -594.00 8.80.00 4.941.50 963.20 1.114.03 1.14.03 1.14.05 700.00 1.12.70 1.16.00 1.17.00 1.17.00 1.17.00 1.17.00 1.17.00 1.17.00 1.17.00 1.17.00 1.17.00 1.17.00 1.17.00 1.17.00 1.17.00 1.17.00 1.17.00 1.17.00 1.17.00 1.17.00 1.17.00 1.17.00 1.17.00 1.17.00 1.17.00 1.17.00 1.17.00 1.17.00 1.17.00 1.17.00 1.17.00 1.17.00 1.17.00 1.17.00 1.17.00 1.17.00 1.17.00 1.17.00 1.17.00 1.17.00 1.17.00 1.17.00 1.17.00 1.17.00 1.17.00 1.17.00 1.17.00 1.17.00 1.17.00 1.17.00 1.17.00 1.17.00 1.17.00 1.17.00 1.17.00 1.17.00 1.17.00 1.17.00 1.17.00 1.17.00 1.17.00 1.17.00 1.17.00 1.17.00 1.17.00 1.17.00 1.17.00 1.17.00 1.17.00 1.17.00 1.17.00 1.17.00 1.17.00 1.17.00 1.17.00 1.17.00 1.17.00 1.17.00 1.17.00 1.17.00 1.17.00 1.17.00 1.17.00 1.17.00 1.17.00 1.17.00 1.17.00 1.17.00 1.17.00 1.17.00 1.17.00 1.17.00 1.17.00 1.17.00 1.17.00 1.17.00 1.17.00 1.17.00 1.17.00 1.17.00 1.17.00 1.17.00 1.17.00 1.17.00 1.17.00 1.17.00 1.17.00 1.17.00 1.17.00 1.17.00 1.17.00 1.17.00 1.17.00 1.17.00 1.17.00 1.17.00 1.17.00 1.17.00 1.17.00 1.17.00 1.17.00 1.17.00 1.17.00 1.17.00 1.17.00 1.17.00 1.17.00 1.17.00 1.17.00 1.17.00 1.17.00 1.17.00 1.17.00 1.17.00 1.17.00 1.17.00 1.17.00 1.17.00 1.17.00 1.17.00 1.17.00 1.17.00 1.17.00 1.17.00 1.17.00 1.17.00 1.17.00 1.17.00 1.17.00 1.17.00 1.17.00 1.17.00 1.17.00 1.17.00 1.17.00 1.17.00 1.17.00 1.17.00 1.17.00 1.17.00 1.17.00 1.17.00 1.17.00 1.17.00 1.17.00 1.17.00 1.17.00 1.17.00 1.17.00 1.17.00 1.17.00 1.17.00 1.17.00 1.17.00 1.17.00 1.17.00 1.17.00 1.17.00 1.17.00 1.17.00 1.17.00 1.17.00 1.17.00 1.17.00 1.17.00 1.17.00 1.17.00 1.17.00 1.17.00 1.17.00 1.17.00 1.17.00 1.17.00 1.17.00 1.17.00 1.17.00 1.17.00 1.17.00 1.17.00 1.17.00 1.17.00 1.17.00 1.17.00 1.17.00 1.17.00 1.17.00 1.17.00 1.10.00 1.10.00 1.10.00 1.10.00 1.10.00 1.10.00
11/27/12 0717713 11/27/12 0717714 11/27/12 0717726	Jill Machi John T. McGivern Gerard Randall	5668 Program Production 5668 Program Production 5668 Program Production	29,000.00 2,565.00 20,000.00 100.00

	Т	V Fund	BILL LIST by Check No 30/12	Page 3
Check Check Date No	Vendor Name		Object Description	Object Amount
11/27/12 071777 11/27/12 071774 11/27/12 071774 11/27/12 071774 11/29/12 071776 11/29/12 071776 11/29/12 071776 11/29/12 071778 11/29/12 071778 11/29/12 071778	33 Sound Media LLC 4 T Tapp 88 United Mailing Servi 55 Baker & Taylor 66 Blackbaud 4 National Ace Hardwar 7 Nielsen Media Resear 2 Pitney Bowes 9 Mark W. Siegrist	5243 5355 5674 5661 5259	Program Production Other Supplies Other Supplies Postage Other Supplies Other Contracted Ser Technical Operations Addience Research Postage Program Production Telephone	1,000.00 209.78 18.00 326.40 399.20 4.810.00 53.45 6.566.39 60.84 200.00 146.99

BOARD BILL LIST ALLOCATION OF CASH BY FUND	Page 1
1 General Fund 2 Special Revenue Fund - Operati 3 Capital Projects 4 Debt Service 5 Enterprise 5 TV Fund 6 Internal Service Fund	767, 445.80 131,190.48 2,698,037,00 54,850.00 255,197.58 365,035.62 629,371.61 4,901,128.99

Page	1

Check Date	Check No	Vendor Name		Object Description	Object Amount
11/06/12 11/06/12 11/08/12 11/08/12 11/13/12 11/27/12 11/27/12 11/06/12 11/06/12 11/06/12 11/06/12 11/06/12 11/06/12 11/06/12 11/06/12 11/06/12 11/06/12 11/06/12 11/06/12 11/06/12 11/06/12 11/06/12 11/06/12 11/06/12 11/06/12 11/06/12 11/06/12 11/06/12 11/06/12 11/06/12 11/06/12 11/06/12 11/06/12 11/06/12 11/06/12 11/06/12 11/06/12 11/06/12 11/06/12 11/06/12 11/06/12 11/06/12 11/06/12 11/06/12 11/06/12 11/06/12 11/06/12 11/06/12 11/06/12 11/06/12 11/06/12 11/06/12 11/06/12 11/06/12 11/06/12 11/06/12 11/06/12 11/06/12 11/06/12 11/06/12 11/06/12 11/06/12 11/15/12 11/15/12 11/15/12 11/15/12 11/15/12 11/15/12 11/15/12 11/15/12 11/15/12 11/15/12 11/15/12 11/15/12 11/15/12 11/15/12 11/15/12 11/15/12 11/15/12 11/15/12 11/15/12 11/15/12 11/15/12 11/15/12 11/15/12 11/15/12 11/15/12 11/15/12 11/15/12 11/15/12 11/15/12 11/15/12 11/15/12 11/15/12 11/15/12 11/15/12 11/15/12 11/15/12 11/15/12 11/15/12 11/15/12 11/15/12 11/15/12 11/15/12 11/15/12 11/15/12 11/15/12 11/15/12 11/15/12 11/15/12 11/15/12 11/15/12 11/15/12 11/15/12 11/15/12 11/15/12 11/15/12 11/15/12 11/15/12 11/15/12 11/15/12 11/15/12 11/15/12 11/15/12 11/15/12 11/15/12 11/15/12 11/15/12 11/15/12 11/15/12 11/15/12 11/15/12 11/15/12 11/15/12 11/15/12 11/15/12 11/15/12 11/15/12 11/15/12 11/15/12 11/15/12 11/15/12 11/15/12 11/15/12 11/15/12 11/15/12 11/15/12 11/15/12 11/15/12 11/15/12 11/15/12 11/15/12 11/15/12 11/15/12 11/15/12 11/15/12 11/15/12 11/15/12 11/15/12 11/15/12 11/15/12 11/15/12 11/15/12 11/15/12 11/15/12 11/15/12 11/15/12 11/15/12 11/15/12 11/15/12 11/15/12 11/15/12 11/15/12 11/15/12 11/15/12 11/15/12 11/15/12 11/15/12 11/15/12 11/15/12 11/15/12 11/15/12 11/15/12 11/15/12 11/15/12 11/15/12 11/15/12 11/15/12 11/15/12 11/15/12 11/15/12 11/15/12 11/15/12 11/15/12 11/15/12 11/15/12 11/15/12 11/15/12 11/15/12 11/15/12 11/15/12 11/15/12 11/15/12 11/15/12 11/15/	0003373 0003383 0003401 0003430 0003515 0003526 0003526 0717148 0717207 0717213 0717226 0717245 0717259 0717259 0717259 071745 071745 0717540 0717540 0717606 07177606 0717714	Absolute Construction B&H Photo Video Pro Hurt Electric Inc Forest Incentives Lt I Y Design Studio Lt Absolute Construction Masstech Americas In Paragon Development Gallagher, Arthur J. Susanne E. Barthel C Coakley Relocation Ecker Envelope Inc John A. Gurda John T. McGivern QuadGraphics Inc US Postmaster Window to the World Positive Impact Satellite Services L Eyeon Software Inc QuadGraphics Inc VEE Corporation Eichenbaum & Associa National Public Radi Satellite Services L Caregiving Club Inc JT Packard Jill Machi John T. McGivern Blackbaud Nielsen Media Resear	011003351110028800943304477188851 5355553345666257743400304477188851 5555555555555555555555555555555	Imprvmnts/Remdling Resd for Encumbrance Equipment Imprvmnts/Remdling Other Supplies Other Contracted Ser Resd for Encumbrance Resd for Encumbrance Equipment Liability Insurance Program Production Imprvmnts/Remdling Printing & Duplicati Program Production Program Production Printing & Duplicati Program Production Printing & Duplicati Postage Technical Operations Other Supplies Technical Operations Equipment Printing & Duplicati Other Supplies Advertising Technical Operations Professional & Consu Resd for Encumbrance Program Production Program Production Dither Contracted Ser Audience Research	4,440 94 62,066 22 9317 90 21,032 51 4,649 18 3,330 00 43,268 05 7,000 00 7,596 00 8,392 10 3,400 00 4,958 00 3,803 70 8,100 00 6,597 33 3,800 00 2,650 00 2,795 54 4,941 50 6,106 00 6,388 61 8,000 00 2,750 00 8,360 00 2,750 00 8,360 00 2,750 00 8,360 00 2,750 00 8,360 00 2,750 00 8,360 00 2,750 00 8,360 00 2,750 00 8,060 00 2,996 00 3,000 00 2,996 00 3,000 00 2,996 00 3,000 00 2,565 00 2,000 00 2,996 00 3,000 00 2,996 00 3,000 00 2,996 00 3,000 00 2,996 00 3,000 00 2,966 00 3,000 00 2,966 00 3,000 00 2,966 00 3,000 00 2,966 00 3,000 00 2,966 00 3,000 00 2,966 00 3,000 00 2,966 00 3,000 00 2,966 00 3,000 00 2,966 00 3,000 00 2,966 00 3,000 00 2,966 00 3,000 00 2,966 00 3,000 00 2,966 00 3,000 00 2,966 00 3,000 00 2,966 00 3,000 00 2,966 00 3,000 00 2,966 00 3,000 00 2,966 00 3,000 00 2,966 00 3,000 00 2,966 00 3,000 00 2,966 00 3,000 00 2,966 00 3,000 00 2,966 00 3,000 00 2,966 00 3,000 00 2,966 00 3,000 00 2,966 00 3,000 00 2,966 00 3,000 00 2,966 00 3,000 00 2,966 00 3,000 00 2,966 00 3,000 00 2,966 00 3,000 00 2,966 00 3,000 00 2,966 00 3,000 00 2,966 00 3,000 00 2,966 00 3,000 00 2,966 00 3,000 00 2,966 00 3,000 00 2,966 00 3,000 00 2,966 00 3,000 00 2,966 00 3,000 00 2,966 00 3,000 00 2,966 00 3,000 00 2,966 00 3,000 00 2,966 00 3,000 00 2,966 00 3,000 00
					322,300.37

ALLOCATION OF CASH BY FUND	
1 General Fund	625.358.28
2 Special Revenue Fund - Operati	113.332.52
3 Capital Projects	2,671.533.41
4 Debt Service	54.850.00
5 Enterprise	186.876.86
5 TV Fund	326,628.16
6 Internal Service Fund	629.371.61

#### BOARD BILL LIST VOIDED CHECKS 11/12

	Void	•	Vendor	
CHK.DATE	Date	CHECKS.N	Name	CHK.AMOUNT
11/13/12	11/19/12	E0003413	Ann Wilson	381.72
11/01/12	11/13/12	0717163	Healthy Baking Co LLC	212.25
11/13/12	11/13/12	0717316	AccuWeather	302.22
11/13/12	11/13/12	0717317	Ada Products Company Inc	787.49
11/13/12	11/13/12	0717318	Against the Clock	48.99
11/13/12	11/13/12	0717319	Aircraft Spruce & Specialty Co	20.92
11/13/12	11/13/12	0717320	Airgas USA LLC	2,325.79
11/13/12	11/13/12	0717321	Allcon LLC	21,702.75
11/13/12	11/13/12	0717322	Apple Inc	20,328.00
11/13/12	11/13/12	0717323	AT&T	1,250.34
11/13/12	11/13/12	0717324	Balestrieri	8,203.70
11/13/12	11/13/12	0717325	Boelter Companies	997.10
11/13/12	11/13/12	0717326	C Coakley Relocation Systems	426.25
11/13/12	11/13/12	0717327	CA Solutions Inc	6,129.45
11/13/12	11/13/12	0717328	Denise Callaway Reistad	200.00
11/13/12	11/13/12	0717329	Clothes Clinic Inc	251.62
11/13/12	11/13/12	0717330	College Board	15,015.00
11/13/12	11/13/12	0717331	Comdata Corporation	2.39
11/13/12	11/13/12	0717332	Controll Forms Inc	532.12
11/13/12	11/13/12	0717333	Dentsply North America	592.80
11/13/12	11/13/12	0717334	Edward Don & Company	522.47
11/13/12	11/13/12	0717335	EMI Music Distribution	16.00
11/13/12	11/13/12	0717336	Empire Fish Co	1,761.68
11/13/12	11/13/12	0717337	European Imports Ltd	320.99
11/13/12	11/13/12	0717338	Food Services Inc	9.25
11/13/12	11/13/12	0717339	Four Star Beauty Supply	17,250.00
11/13/12	11/13/12	0717340	General Beverage Sales Co	686.30
11/13/12	11/13/12	0717341	Geopassive Development Corp	13,079.50
11/13/12	11/13/12	0717342	Global GOV/ED Solutions Inc	624.81
11/13/12	11/13/12	0717343	Grainger	58.93
11/13/12	11/13/12	0717344	Hardware Distributors LTD	739.76
11/13/12	11/13/12	0717345	Harland Technology Services	1,443.00
11/13/12	11/13/12	0717346	Heins Law Office LLC	51,207.68
11/13/12	11/13/12	0717347	Hewlett Packard Company	7,711.38
11/13/12	11/13/12	0717348	Hispanic Chamber of Commerce	175.00
11/13/12	11/13/12	0717349	Independent Machine Service	193.92
11/13/12	11/13/12	0717350	Integrity Environmental	1,100.00
11/13/12	11/13/12	0717351	Jameco	285.93
11/13/12	11/13/12	0717352	Jim Coleman Ltd	49.91
11/13/12	11/13/12	0717353	Keystone Komet USA LLC	1,928.33
11/13/12 11/13/12	11/13/12 11/13/12	0717354 0717355	Lakeside International LLC	155.34 58.97
11/13/12	11/13/12	0717356	Matheson Tri-Gas Inc	857.42
11/13/12	11/13/12	0717357	Medcom Trainex	1,990.00
11/13/12	11/13/12	0717358	Milwaukee County	607.24
11/13/12	11/13/12	0717359	Journal Sentinel	33.54
11/13/12	11/13/12	0717360	Munger Technical Services	75.00
11/13/12	11/13/12	0717361	Genuine Parts Company	1,775.69
11/13/12	11/13/12	0717362	Pinehold Gardens LLC	179.25
11/13/12	11/13/12	0717363	PPG Architectural Finishes	1,707.12
11/13/12	11/13/12	0717364	Platt Construction Inc	180,853.40
11/13/12	11/13/12	0717365	Positive Impact	2,795.54
11/13/12	11/13/12	0717366	PPG Architectural Finishes	417.87
11/13/12	11/13/12	0717367	Gerard Randall	200.00
11/13/12	11/13/12	0717368	Regency Janitorial Service Inc	880.00
11/13/12	11/13/12	0717369	Reinhart FoodService	504.28
11/13/12	11/13/12	0717370	Reinhart FoodService	791.67
11/13/12	11/13/12	0717371	Reinhart FoodService	554.40

#### BOARD BILL LIST VOIDED CHECKS 11/12

	Void		Vendor	
CHK.DATE	Date	CHECKS.N	Name	CHK.AMOUNT
11/13/12	11/13/12	0717372	Reinhart FoodService	4,198.51
11/13/12	11/13/12	0717373	Reinhart FoodService	15,897.91
11/13/12	11/13/12	0717374	Russel Metals	528.00
11/13/12	11/13/12	0717375	Satellite Services LLC	4,941.50
11/13/12	11/13/12	0717376	Sherwin Williams	493.89
11/13/12	11/13/12	0717377	SkillSets Online	4,900.00
11/13/12	11/13/12	0717378	SourceOne HealthCare Inc	224.58
11/13/12	11/13/12	0717379	St Joseph Inc	62.00
11/13/12	11/13/12	0717380	Susan G. Hornshaw	60,000.00
11/13/12	11/13/12	0717381	Т Тарр	963.20
11/13/12	11/13/12	0717382	Tropicana Chilled DSD	3,467.10
11/13/12	11/13/12	0717383	US Energy Services Inc	800.00
11/13/12	11/13/12	0717384	Vanguard Computers Inc	4,821.28
11/13/12	11/13/12	0717385	WACTE Conference Manager	525.00
11/13/12	11/13/12	0717386	Waste Management of WI-MN	1,977.20
11/13/12	11/13/12	0717387	We Energies	16.04
11/13/12	11/13/12	0717388	Wisconsin Dept of Justice	21.00
11/13/12	11/13/12	0717389	Wisconsin Kenworth	759.59
11/13/12	11/13/12	0717390	Xpedx	138.03
11/13/12	11/13/12	0717391	Young Dental Manufacturing	1,791.90
				479,839.20
				==========
TOTAL				479,839.20

P a g<sub>.</sub>e

# STUDENT ACTIVITIES BOARD BILL LIST by Check No 11/30/2012

Check Date	Check No	Vendor Name	Obj No.	Description	Object Amount	Check Amount
11/08/12 11/13/12 11/13/12 11/13/12 11/13/12 11/13/12 11/13/12 11/13/12 11/13/12 11/13/12 11/13/12 11/13/12 11/13/12 11/13/12 11/13/12 11/13/12 11/13/12 11/13/12 11/13/12 11/13/12 11/13/12 11/13/12 11/13/12 11/13/12 11/13/12 11/13/12 11/13/12 11/13/12 11/13/12 11/13/12 11/13/12 11/13/12 11/13/12 11/13/12 11/13/12 11/13/12 11/13/12 11/13/12 11/13/12 11/13/12 11/13/12 11/13/12 11/13/12 11/13/12 11/13/12 11/13/12 11/13/12 11/13/12 11/13/12 11/13/12 11/13/12 11/13/12 11/13/12 11/13/12 11/13/12 11/13/12 11/13/12 11/13/12 11/13/12 11/13/12 11/13/12 11/13/12 11/13/12 11/13/12 11/13/12 11/13/12 11/13/12 11/13/12 11/13/12 11/13/12 11/13/12 11/13/12 11/13/12 11/13/12 11/13/12 11/13/12 11/13/12 11/13/12 11/13/12 11/13/12 11/13/12 11/13/12 11/13/12 11/13/12 11/13/12 11/13/12 11/13/12 11/13/12 11/13/12 11/13/12 11/13/12 11/13/12 11/13/12 11/13/12 11/13/12 11/13/12 11/13/12 11/13/12 11/13/12 11/13/12 11/13/12 11/13/12 11/13/12 11/13/12 11/13/12 11/13/12 11/13/12 11/13/12 11/13/12 11/13/12 11/13/12 11/13/12 11/13/12 11/13/12 11/13/12 11/13/12 11/13/12 11/13/12 11/13/12 11/13/12 11/13/12 11/13/12 11/13/12 11/13/12 11/13/12 11/13/12 11/13/12 11/13/12 11/13/12 11/13/12 11/13/12 11/13/12 11/13/12 11/13/12 11/13/12 11/13/12 11/13/12 11/13/12 11/13/12 11/13/12 11/13/12 11/13/12 11/13/12 11/13/12 11/13/12 11/13/12 11/13/12 11/13/12 11/13/12 11/13/12 11/13/12 11/13/12 11/13/12 11/13/12 11/13/12 11/13/12 11/13/12 11/13/12 11/13/12 11/13/12 11/13/12 11/13/12 11/13/12 11/13/12 11/13/12 11/13/12 11/13/12 11/13/12 11/13/12 11/13/12 11/13/12 11/13/12 11/13/12 11/13/12 11/13/12 11/13/12 11/13/12 11/13/12 11/13/12 11/13/12 11/13/12 11/13/12 11/13/12 11/13/12 11/13/12 11/13/12 11/13/12 11/13/12 11/13/12 11/13/12 11/13/12 11/13/12 11/13/12 11/13/12 11/13/12 11/13/12 11/13/12 11/13/12 11/13/12 11/13/12 11/13/12 11/13/12 11/13/12 11/13/12 11/13/	E0003393 E0003434 E0003433 E0003433 E0003433 E0003433 E0003436 E0003436 E0003436 E0003436 E0003436 E0003444 E0003536 E0003536 E0003536 E0003536 E0003536 E0003536 E0003536 E0003546 E0003546 E0003548 E0003548 E0003548 E0003548 E0003548 E0003548 E0003548 E0003548 E0003548 E0003548 E0003548 E0003548 E0003548 E0003548 E0003548 E0003548 E0003548 E0003548 E0003548 E0003548 E0003548 E0003548 E0003548 E0003548 E0003548 E0003548 E0003548 E0003548 E0003548 E0003548 E0003548 E0003548 E0003548 E0003548 E0003548 E0003548 E0003548 E0003548 E0003548 E0003548 E0003548 E0003548 E0003548 E0003548 E0003548 E0003548 E0003548 E0003548 E0003548 E0003548 E0003548 E0003548 E0003548 E0003548 E0003548 E0003548 E0003548 E0003548 E0003548 E0003548 E0003548 E0003548 E0003548 E0003548 E0003548 E0003548 E0003548 E0003548 E0003548 E0003548 E0003548 E0003548 E0003548 E0003548 E0003548 E0003548 E0003548 E0003548 E0003548 E0003548 E0003548 E0003548 E0003548 E0003548 E0003548 E0003548 E0003548 E0003548 E0003548 E0003548 E0003548 E0003548 E0003548 E0003548 E0003548 E0003548 E0003548 E0003548 E0003548 E0003548 E0003548 E0003548 E0003548 E0003548 E0003548 E0003548 E0003548 E0003548 E0003548 E0003548 E0003548 E0003548 E0003548 E0003548 E0003548 E0003548 E0003548 E0003548 E0003548 E0003548 E0003548 E0003548 E0003548 E0003548 E0003548 E0003548 E0003548 E0003548 E0003548 E0003548 E0003548 E0003548 E0003548 E0003548 E0003548 E0003548 E0003548 E0003548 E0003548 E0003548 E0003548 E0003548 E0003548 E0003548 E0003548 E0003548 E0003548 E0003548 E0003548 E0003548 E0003548 E0003548 E0003548 E0003548 E0003548 E0003548 E0003548 E0003548 E0003548 E0003548 E0003548 E0003548 E0003548 E0003548 E0003548 E0003548 E0003548 E0003548 E0003548 E0003548 E0003548 E0003548 E0003548 E0003548 E0003548 E0003548 E0003548 E0003548 E0003548 E0003548 E0003548 E0003548 E0003548 E0003548 E0003548 E0003548 E0003548 E0003548 E0003548 E0003548 E0003548 E0003548 E0003548 E0003548 E0003548 E0003548 E0003548 E0003548 E0003548 E0003548 E0003548 E0003548 E0003548 E0003548 E0003548 E0003548 E00	Julie A. Voeck Bradley Center Sport Erik Aellig Michael Brewer Aaron Hobson Nicholas V. Locicero Jason Mangin Wesley E. Porter Brenda K. Saugstad Nathan Steevens Jerry Vorpahl Mr. Donald R. Wadewi Alternative Advertis College Media Networ Michael Brewer Susan M. Heitman Thad Hillard Aaron Hobson Sharron Jewell Beverly G. Johnson Patricia M. Kreiter Craig A. Morse Mr. Honyeh P. Moye Ralph A. Sirmons Nathan Steevens Mr. Donald R. Wadewi Ms. Ellen C. White Mr. James E. Wilbern	5336633143535555555555555555555555555555		250.00 25.500.00 110.00 110.00 110.00 110.00 110.00 110.00 110.00 110.00 110.00 110.00 110.00 110.00 110.00 110.00 110.00 110.00 110.00 110.00 110.00 150.00 973.72 110.00 150.00 150.00 150.00 150.00 150.00 150.00 150.00	250.00 25.500.00 110.00 110.00 110.00 110.00 110.00 110.00 110.00 110.00 110.00 110.00 110.00 110.00 110.00 110.00 110.00 110.00 20.56.19 110.00 150.00 973.72 23.22 110.00 150.00 110.00 150.00 150.00 20.51 110.00
11/08/12 11/08/12 11/08/12 11/08/12 11/08/12 11/08/12 11/08/12 11/08/12 11/08/12 11/08/12 11/08/12 11/08/12 11/08/12 11/08/12 11/08/12 11/13/12 11/13/12 11/13/12 11/13/12 11/13/12 11/13/12	0206141 0206142 0206143 0206145 0206145 0206147 0206147 0206151 0206152 0206153 0206155 0206155 0206155 0206155 0206155 0206155 0206155 0206155 0206155 0206155	Ampco System Parking Randail T. Casey Double Tree by Hilto Interfaith Conferenc Living by Precepts M Milwaukee Theater Nate's Lawn Maintena National Technical Phi Theta Kappa Staples Advantage Mr. Donald R. Wadewi	5 2 0 3 5 2 0 3 5 2 0 0 1 2 3 2 5 5 5 3 2 5 5 3 5 5 1 5 5 5 0 1 5 5 0 0 1		91.00 500.00 300.00 1.500.00 211.49 100.00 720.00 2.825.00 935.00 3.480.00 817.90 100.00	91 00 500 00 300 00 1500 00 211 49 100 00 720 00 720 00 935 00 935 00 3 480 00 817 90 100 00 Void Void Void Void 27.6552 20 1504 00 110 00

#### STUDENT ACTIVITIES BOARD BILL LIST by Check No

	11/30/2012							
Check Date	Check No	Vendor Name	ОЬ j No.	Description	Object Amount	Check Amount		
11/13/12 11/13/12 11/13/12 11/13/12 11/13/12 11/13/12 11/13/12 11/13/12 11/13/12 11/13/12 11/13/12 11/13/12 11/28/12 11/28/12 11/28/12	0206161 0206162 0206163 0206164 0206165 0206166 0206169 0206171 *0206173 *0206173 *0206174 *0206174 *0206176	Deli Marketing L P DirecTV Mr. Terrence M. Dona Hmong American Frien Lamers Bus Lines Inc Milwaukee County Par Ronald Preston Proforma Marcos A. Ramos-Garc Royal Nationwide Inc Universal Orlando Re	5419 5501 5501 5501 2325	P. 414-344-6575, ext. 222 F. 414-344-658 RS - Please contact Paul Hanel regarding contract on file/sb	318 98 102 90 100 00 1.000.00 1.601.52 1.500 00 602.25 550.00 725.00 678.98	318.98 102.99 100.00 1.000.00 1.601.52 1.500.00 622.25 550.00 725.00 678.98 Void Void Void Void 21.004.80		
11/28/12 11/28/12 11/28/12 11/28/12 11/28/12 11/28/12 11/28/12 11/28/12 11/28/12 11/28/12 11/28/12 11/28/12 11/28/12 11/28/12 11/28/12 11/28/12 11/28/12 11/28/12 11/28/12 11/28/12 11/28/12 11/28/12 11/28/12 11/28/12 11/28/12 11/28/12 11/28/12 11/28/12 11/28/12 11/28/12 11/28/12 11/28/12 11/28/12 11/28/12 11/28/12 11/28/12 11/28/12 11/28/12 11/28/12 11/28/12 11/28/12 11/28/12 11/28/12 11/28/12 11/28/12 11/28/12 11/28/12 11/28/12 11/28/12 11/28/12	0206178 0206178 0206180 0206181 0206182 0206183 0206185 0206185 0206188 0206188 0206188 0206189 0206191 0206192 0206193 0206193 0206194 0206195 0206196 0206206 0206206 0206206 0206206 0206206	Paul W. Barno Kathieen A. Brehmer Ben Buum Randall T. Casey Randall T. Cas	550625333000333333366635111156353666333333366663635111566355555555		20.155.80 110.00 110.00 300.00 500.00 150.00 150.00 150.00 150.00 150.00 110.00 220.00 1417.85 328.02 1.200.30 110.00 110.00 110.00 110.00 110.00 110.00 110.00 110.00 110.00 110.00 110.00 110.00 110.00 110.00 110.00 110.00 110.00 110.00 110.00 110.00 110.00 110.00 110.00 110.00 110.00 110.00 110.00 110.00 110.00 110.00 110.00 110.00 110.00 110.00 110.00 110.00 110.00 110.00 110.00 110.00 110.00 110.00 110.00 110.00 110.00 110.00 110.00 110.00	110.00 74.71 110.00 74.71 110.00 300.00 500.00 150.00 150.00 110.00 220.00 110.00 110.00 110.00 110.00 110.00 110.00 110.00 110.00 110.00 110.00 110.00 110.00 110.00 110.00 110.00 110.00 110.00 110.00 110.00 110.00 110.00 110.00 110.00 110.00 110.00 110.00 110.00 110.00 110.00 110.00 110.00 110.00 110.00 110.00 110.00 110.00 110.00 110.00 110.00 110.00 110.00 110.00 110.00 110.00 110.00 110.00 110.00 110.00 110.00 110.00 110.00 110.00 110.00 110.00 110.00 110.00 110.00 110.00 110.00 110.00 110.00 110.00 110.00 110.00 110.00 110.00 110.00 110.00 110.00 110.00 110.00 110.00 110.00 110.00 110.00 110.00 110.00 110.00 110.00		

# STUDENT ACTIVITIES BOARD BILL LIST by Check No 11/30/2012

 Check Date
 Check No
 Vendor Name
 Object Name
 Check Amount

 11/28/12 0206213 11/28/12 0206214 11/28/12 0206214 0206215 01/28/12 0206215 01/28/12 0206215 01/28/12 0206215 01/28/12 0206215 01/28/12 0206215 01/28/12 0206215 01/28/12 0206215 01/28/12 0206215 01/28/12 0206215 01/28/12 0206215 01/28/12 0206215 01/28/12 0206215 01/28/12 0206215 01/28/12 0206215 01/28/12 0206215 01/28/12 0206215 01/28/12 0206215 01/28/12 0206215 01/28/12 0206215 01/28/12 0206215 01/28/12 0206215 01/28/12 0206215 01/28/12 0206215 01/28/12 0206215 01/28/12 0206215 01/28/12 0206215 01/28/12 0206215 01/28/12 0206215 01/28/12 0206215 01/28/12 0206215 01/28/12 0206215 01/28/12 0206215 01/28/12 0206215 01/28/12 0206215 01/28/12 0206215 01/28/12 0206215 01/28/12 0206215 01/28/12 0206215 01/28/12 0206215 01/28/12 0206215 01/28/12 0206215 01/28/12 0206215 01/28/12 0206215 01/28/12 0206215 01/28/12 0206215 01/28/12 0206215 01/28/12 0206215 01/28/12 0206215 01/28/12 0206215 01/28/12 0206215 01/28/12 0206215 01/28/12 0206215 01/28/12 0206215 01/28/12 0206215 01/28/12 0206215 01/28/12 0206215 01/28/12 0206215 01/28/12 0206215 01/28/12 0206215 01/28/12 0206215 01/28/12 0206215 01/28/12 0206215 01/28/12 0206215 01/28/12 0206215 01/28/12 0206215 01/28/12 0206215 01/28/12 0206215 01/28/12 0206215 01/28/12 0206215 01/28/12 0206215 01/28/12 0206215 01/28/12 0206215 01/28/12 0206215 01/28/12 0206215 01/28/12 0206215 01/28/12 0206215 01/28/12 0206215 01/28/12 0206215 01/28/12 0206215 01/28/12 0206215 01/28/12 0206215 01/28/12 0206215 01/28/12 0206215 01/28/12 0206215 01/28/12 0206215 01/28/12 0206215 01/28/12 0206215 01/28/12 0206215 01/28/12 0206215 01/28/12 0206215 01/28/12 0206215 01/28/12 0206215 01/28/12 0206215 01/28/12 0206215 01/28/12 0206215 01/28/12 0206215 01/28/12 0206215 01/28/12 0206215 01/28/12 0206215 01/28/12 0206215 01/28/12 0206215 01/28/12 0206215 01/28/12 0206215 01/28/12 0206215 01/28/12 0206215 01/28/12 0206215 0

\* = Voided Check

Page

# STUDENT ACTIVITIES BOARD BILL LIST by Payee 11/30/2012

Check Date	Check No	Vendor Name	0 b j N o	Description	Object Amount	Check Amount
11/08/12 11/08/12 11/08/12 11/08/12 11/13/12 11/13/12 11/13/12 11/13/12 11/28/12 11/28/12 11/28/12 11/28/12 11/28/12 11/3/13/12 11/08/12 11/13/12	*0206137 *0206138 *02206140 *02206155 *02206155 *02206157 *02206173 *0206173 *0206174 *0206174 *0206174 *0206175 *0206175	Alternative Advertis Ampco System Parking Ampco System Parking Ampco System Parking	5501 5501 5501 5243		382.30 91.00 27,652.20 849.00 20.155.80	Void Void Void Void Void Void Void Void
11/13/12 11/08/12 11/13/12 11/28/12 11/28/12 11/28/12 11/13/12 11/13/12 11/13/12 11/13/12 11/08/12 11/08/12 11/08/12 11/08/12 11/28/12 11/28/12 11/28/12 11/28/12 11/28/12 11/28/12 11/28/12 11/28/12 11/28/12 11/28/12 11/28/12 11/28/12 11/28/12 11/28/12 11/28/12 11/28/12 11/28/12 11/28/12 11/28/12 11/28/12 11/28/12 11/28/12 11/28/12 11/28/12 11/28/12 11/28/12 11/28/12 11/28/12 11/28/12	E 0003431 E 0003394 0206157 0206177 E 0003432 E 0003432 E 0003444 0206142 0206144 0206184 0206183 0206184 0206184 0206184 0206184 0206184 0206184 0206184 0206184 0206184 0206185 0206185 0206185 0206188	Erik Aellig Bradley Center Sport Bradley Center Sport Paul W. Barno Kathleen A. Brehmer Michael Brewer Eric Butalla Ben Buum College Media Networ Randall T. Casey Casey Randall T. Casey Cas	5352533633335552003333 5532653360133355536011113555001111356055500111135605550011113560555001111356055500111135605550011113560555001111356055500111135605550011113560555001111356055500111135605550011113560555001111356055500111135605550011113560555001111356055500111135605550011113560555001111356055500111135605500111135605500111135605500111135605500111135605500111135605500111135605500011111356055000111113560550001111135605500011111356055000111113560550000000000	RS Needs to be GL account code in fund 7	110 00 25.500 00 1.504 00 110 00 74 71 110 00 110 00 110 00 110 00 110 00 1.000 300 00 300 00 300 00 300 00 500 00 318 98 102 99 211 49 2417 85 220 00 48.50 220 62	110.00 25.500.00 1.504.00 1.10.00 74.71 110.00 110.00 1.10.00 1.10.00 1.00.00 300.00 300.00 300.00 500.00 300.00 150.00 318.98 102.98 102.98 211.49 2.417.85 2.000 100.00 48.50 548.64
11/28/12 11/28/12 11/28/12 11/13/12 11/28/12 11/28/12 11/28/12 11/28/12 11/28/12	0206191 0206192 0206164 0206193 E0003536 E0003537 E0003433 E0003538	Four Points by Shera Kirk B Grimes Jason Grodsky Hmong American Frien Andrew J. Halstead Susan M. Heitman Thad Hilliard Aaron Hobson	5201 2325 5363 5363 5501 5363 2325 5363 5363	P. 414-344-6575, ext. 222 F. 414-344-658	328.02 1.203.00 110.00 110.00 1.000.00 100.00 56 19 110.00 110.00	1.203.00 110.00 110.00 1.000.00 1.000.00 56.19 110.00 110.00

#### STUDENT ACTIVITIES BOARD BILL LIST by Payee 11/30/2012

				11/30/2012		
Check Date	Check No	Vendor Name	ОЬ j No.	Description	Object Amount	Check Amount
11/28 /12 11/08 /12 11/28 /12 11/28 /12 11/28 /12 11/28 /12 11/13 /12 11/13 /12 11/13 /12 11/13 /12 11/13 /12 11/13 /12 11/13 /12 11/28 /12	0206194 0206195 0206195 0206195 0206195 0206196 0206196 0206197 0206196 0206196 0206196 0206196 0206196 0206196 0206196 0206199 0206202 0206202 0206201 0206199 0206199 0206199 0206199 0206199 0206199 0206199 0206199 0206199 0206199 0206199 0206199 0206199 0206199 0206199 0206199 0206199 0206199 0206199 0206199 0206199	Daven Howard Interfaith Conferenc Sharron Jewell Beverly G. Johnson Thomas Kaczynski Patricia M. Kreiter Dennis Kutz Lamers Bus Lines Inc Living by Precepts M J Michael Lagrassa Nicholas V. Locicero Milwaukee County Par Milwaukee County Par Milwaukee County Par Milwaukee Theater Jason Mangin Mr. David J. Manke Rodney N. Matthews Michael Milbrath Christopher Montezon Craig A. Morse Kevin Mottor Mr. Honyeh P. Moye Nate's Lawn Maintena National Technical Nx Level Lori M. Ozminkowski Phi Theta Kappa Proforma Ms Susan M. Petre Michael Pfeil Wesley E. Porter Kelvin M. Porter Ronald Preston Marcos A. Ramos-Garc Frederick P. Richter Royal Nationuide Inc Scholastic Book Fair Staples Advantage Brenda K. Saugstad Ms. Pamela S. Shy Ralph A. Sirmons Nathan Steevens Nichael R. Steidd Joel Stieber Hoof Beats Express L Timothy Treder Thomas P. Turckes Universal Orlando Re United Parcel Servic Voice of the Fatherl Charles Valle Julie A. Voeck Lori Voelker	\$35153535311133353333333333151193335111333511343333113335113335333353	RS - Please contact Paul Hanel regarding contract on file/sb	100.00 100.00 100.00 150.00 973.72 250.00 23.22 400.00 1.601.50.00 110.00 1.50.00 110.00 1.50.00 110.00 110.00 110.00 110.00 110.00 110.00 110.00 110.00 110.00 110.00 110.00 110.00 110.00 110.00 110.00 110.00 110.00 110.00 110.00 110.00 110.00 110.00 110.00 110.00 110.00 110.00 110.00 110.00 110.00 110.00 110.00 110.00 110.00 110.00 110.00 110.00 110.00 110.00 110.00 110.00 110.00 110.00 110.00 110.00 110.00 110.00 110.00 110.00 110.00 110.00 110.00 110.00 110.00 110.00 110.00 110.00 110.00 110.00 110.00 110.00 110.00 110.00 110.00 110.00 110.00 110.00 110.00 110.00 110.00 110.00 110.00 110.00 110.00 110.00 110.00 110.00 110.00 110.00 110.00	100.00 100.00 150.00 973 72 250 00 23.22 400.00 1601.50 110.00 110.00 110.00 110.00 110.00 110.00 110.00 110.00 110.00 110.00 110.00 110.00 110.00 110.00 110.00 110.00 110.00 110.00 110.00 110.00 110.00 110.00 110.00 110.00 110.00 110.00 110.00 110.00 110.00 110.00 110.00 110.00 110.00 110.00 110.00 110.00 110.00 110.00 110.00 110.00 110.00 110.00 110.00 110.00 110.00 110.00 110.00 110.00 110.00 110.00 110.00 110.00 110.00 110.00 110.00 110.00 110.00 110.00 110.00 110.00 110.00 110.00 110.00 110.00 110.00 110.00 110.00 110.00 110.00 110.00 110.00 110.00 110.00 110.00 110.00 110.00 110.00 110.00 110.00 110.00 110.00 110.00 110.00

# STUDENT ACTIVITIES BOARD BILL LIST by Payee 11/30/2012

Check	Check	Vendor	Obj	Description	Object	Check
Date	No	Name	No.		Amount	Amount
11/13/12 11/28/12 11/08/12 11/28/12 11/28/12	E0003442 E0003546 0206153 E0003547 E0003548	Mr. Donald R. Wadewi Mr. Donald R. Wadewi Mr. Donald R. Wadewi Ms. Ellen C. White Mr. James E. Wilbern	5363 5363 2105		300.00 150.00 100.00 20.51 110.00	300.00 150.00 100.00 20.51 110.00

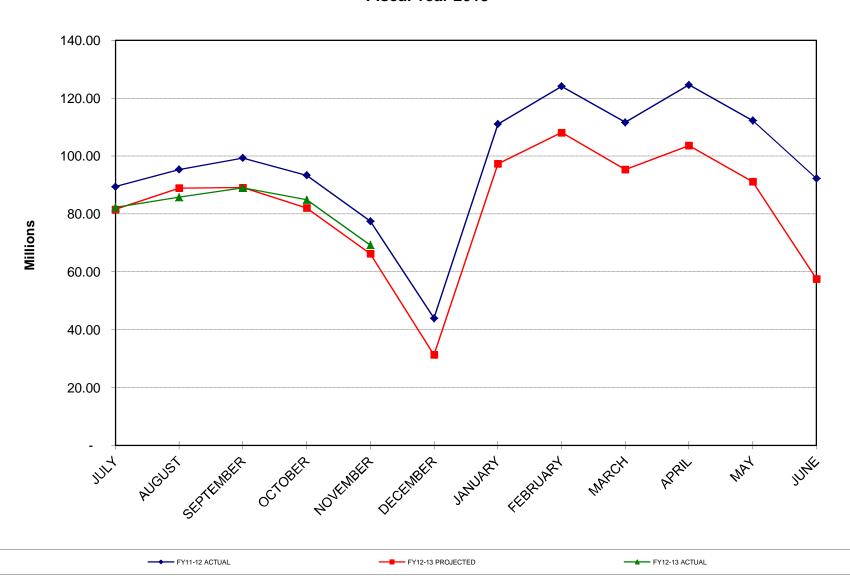
\* = Voided Check

#### Attachment FPO - 3

# MILWAUKEE AREA TECHNICAL COLLEGE DEPOSITS AND INVESTMENTS FOR THE MONTH OF NOVEMBER 2012

	<u>AMOUNT</u>	ALLOCATION <u>%</u>	RATE OF RETURN
BMO HARRIS BANK	444	0.00%	0.01%
J P MORGAN CHASE BANK ACCOUNTS	18,628,966	26.90%	0.15%
CERTIFICATES OF DEPOSIT	-	0.00%	0.00%
WISCONSIN LOCAL GOVERNMENT INVESTMENT PO	50,040,361	72.25%	0.19%
M&I INVESTMENT MANAGEMENT CORPORATION:			
COMMERCIAL PAPER - SHORT TERM CORPORATE BONDS - GOVERNMENT OBLIGATIONS FUND 592,9 USA TREASURY BILLS -	53		
USA TREASURY NOTES	592,953 69,262,723	0.86% 100%	0.05%

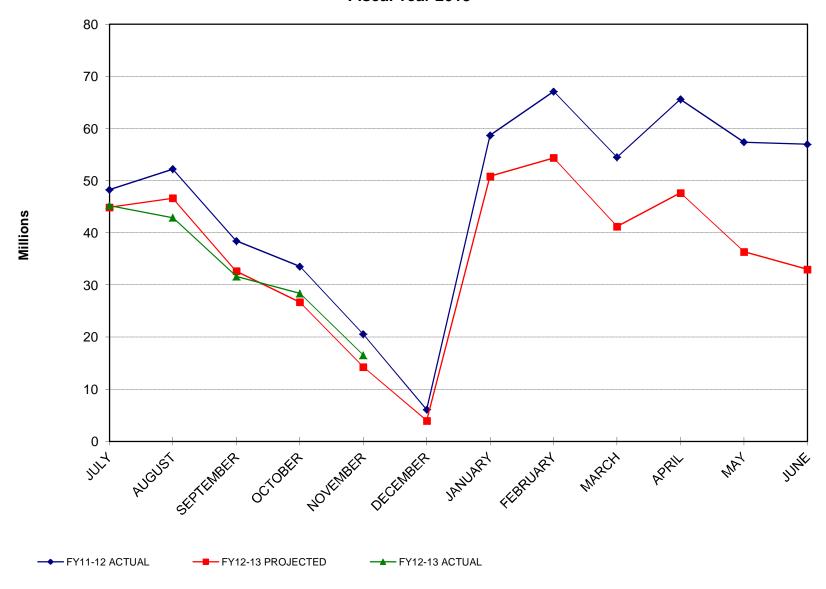
## CASHFLOW -- ALL FUNDS Fiscal Year 2013



## SHEET-ALL

	FY11-12	FY12-13	FY12-13
	ACTUAL	PROJECTED	ACTUAL
JULY	89.45	81.61	82.29
AUGUST	95.41	88.99	85.81
SEPTEMBER	99.36	89.14	89.04
OCTOBER	93.39	82.11	84.90
NOVEMBER	77.53	66.28	69.26
DECEMBER	44.02	31.34	
JANUARY	111.08	97.37	
FEBRUARY	124.13	108.16	
MARCH	111.68	95.37	
APRIL	124.66	103.66	
MAY	112.30	91.20	
JUNE	92.30	57.58	

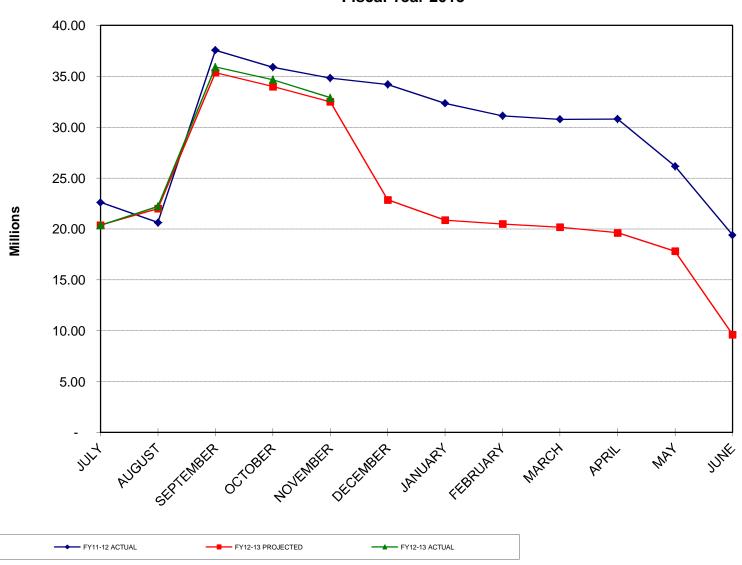
CASHFLOW -- OPERATING FUNDS Fiscal Year 2013



## SHEET-OP FUNDS

	FY11-12	FY12-13	FY12-13
	ACTUAL	PROJECTED	ACTUAL
JULY	48.28	44.881	45.24
AUGUST	52.23	46.648	42.90
SEPTEMBER	38.44	32.631	31.62
OCTOBER	33.54	26.699	28.39
NOVEMBER	20.56	14.258	16.52
DECEMBER	6.09	3.958	
JANUARY	58.71	50.846	
FEBRUARY	67.13	54.388	
MARCH	54.50	41.214	
APRIL	65.60	47.655	
MAY	57.39	36.364	
JUNE	56.98	32.978	

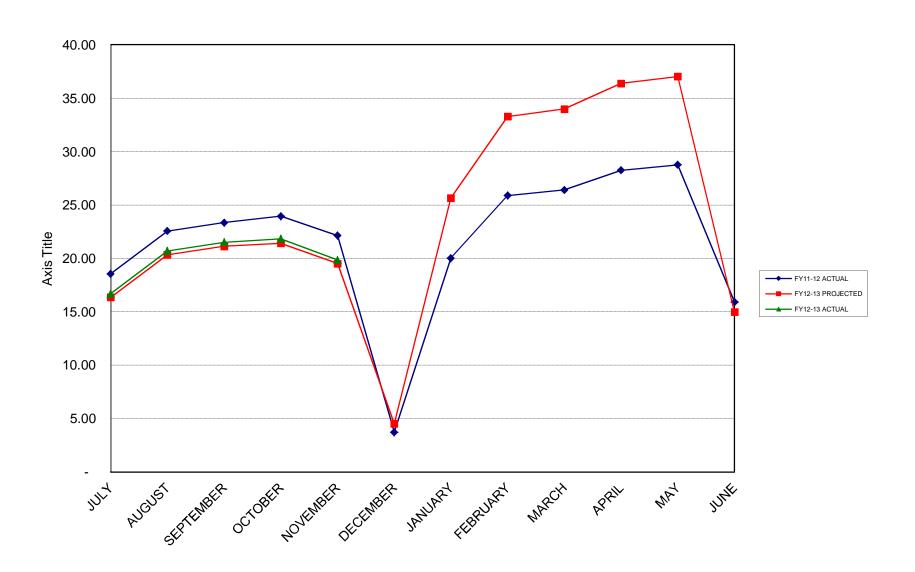
# CASHFLOW -- CAPITAL PROJECTS FUND Fiscal Year 2013



## SHEET-CAP FUNDS

	FY11-12	FY12-13	FY12-13
	ACTUAL	PROJECTED	ACTUAL
JULY	22.62	20.38	20.36
AUGUST	20.63	22.00	22.22
SEPTEMBER	37.57	35.37	35.91
OCTOBER	35.90	34.00	34.67
NOVEMBER	34.83	32.50	32.90
DECEMBER	34.20	22.86	
JANUARY	32.35	20.87	
FEBRUARY	31.12	20.49	
MARCH	30.78	20.18	
APRIL	30.81	19.63	
MAY	26.16	17.81	
JUNE	19.40	9.62	

## CASHFLOW -- DEBT SERVICE FUND Fiscal Year 2013



### SHEET-DEBT SERV

	FY11-12	FY12-13	FY12-13
	ACTUAL	PROJECTED	ACTUAL
JULY	18.55	16.35	16.70
AUGUST	22.55	20.34	20.69
SEPTEMBER	23.36	21.14	21.51
OCTOBER	23.95	21.41	21.84
NOVEMBER	22.14	19.52	19.85
DECEMBER	3.73	4.53	
JANUARY	20.02	25.66	
FEBRUARY	25.88	33.29	
MARCH	26.40	33.98	
APRIL	28.25	36.38	
MAY	28.76	37.02	
JUNE	15.92	14.98	

# FY 2013 STATEMENT OF REVENUE AND EXPENDITURES COMBINED FUNDS SUMMARY

ORIGINAL BUDGET	CURRENT BUDGET	YEAR TO DATE ACTIVITY	YTD % OF
********	BUDGET *********	ACTIVITY	BUDGET
*******	******		
		*****	*****
		•	
147,374,417	144,983,509	4,308,124	2.97
26,024,383	25,720,486	15,707,280	61.07
45,877,458	45,877,458	20,720,568	45.17
1,549,779	1,549,779	887,545	57.27
44,186,228	44,186,228	24,271,964	54.93
65,965,908	66,945,877	44,010,111	65.74 1
76,725,808	76,725,808		39.83 %
			22,02
407,703,981	405,989,145		34.60 %
<b>国有非种国共和国共</b>	保持非规则担任保护任理		24.00 %
135,095,175	133.367.096	54 222 544	** *** **
			40.66 %
			43.47 %
			44.20 %
			51.11 %
	•		29.94 %
			52.02 %
		•	43.12 %
		-	0.00 %
· ·			41.12 %
	<b>但以我们就还是我们</b>		
191 064 066			
			41.01 %
			50.09 %
		11,992,806	27.37 %
		2,376,155	5.68 %
	1,365,246	10,010,111	733.21 %
·	405,989,145	166,926,424	41.12 %
计规划移动作用组件设备	********	- 计非常性性管管性管理	
	182,475,252	78,918,794	43.25 %
9,501,067	9,501,067	2,254,478	23.73 %
39,810,048	38,672,034	9,126,700	23.60 %
38,005,649	38,739,196	12,386,266	31.97 %
19,750,721	19,750,721	10,274,409	52.02 %
22,618,729	23,281,224	7,471,787	32.09 %
46,128,000	46,128,000		52.02 %
42,670,088			45.27 %
4,771,563	4,771,563		57.79 %
	*******		₩/./ <b>3</b> ¥
407,703,981			41 10 k
" " " " " " " " " " " " " " " " " " " "			41.12 %
	44,186,228 65,965,908 76,725,808 76,725,808 76,725,808 76,725,808 76,725,808 76,725,808 76,725,808 76,703,981 76,801,231 107,593,171 65,878,721 10,681,414 3,200,000	44,186,228 65,965,908 76,725,808 76,725,808 407,703,981 405,989,145 407,703,981 135,095,175 4,441,066 4,367,030 71,413,203 15,801,231 107,603,370 65,878,721 10,681,414 3,200,000- 407,703,981 405,989,145 405,989,145 407,703,981 405,989,145 407,703,981 405,989,145 407,703,981 405,989,145 405,989,145 407,703,981 405,989,145 405,989,145 407,703,981 405,989,145 405,989,145 407,703,981 405,989,145 405,989,145 407,703,981 405,989,145 405,989,145 407,703,981 405,989,145 405,989,145 407,703,981 405,989,145 405,989,145 407,703,981 405,989,145 407,703,981 405,989,145 407,703,981 405,989,145 407,703,981 405,989,145	44,186,228

FUND: General Fund

STATEMENT OF REVENUE AND EXPENDITURES SUMMARY

	CIDTCITATA			******	*****	*****
	ORIGINAL BUDGET	CURRENT	CURR MONTH	MONTHLY %	YEAR TO DATE	YTD % O
	*********	BUDGET	ACTIVITY	OF BUDGET	ACTIVITY	BUDGET
			******	*****	******	******
REVENUES						
<b>英雄龙龙龙龙龙</b>						
Local Govt - Tax Levy	102,091,299	98,988,257	191	0.00 %	12,191	0.01.6
State	18,935,000	18,609,690	2,966,030	15.94 %	13,262,060	0.01 9
Federal	517,315	517,315	385,600	74.54 %		71.26
Statutory Program Fees	44,186,228	44,186,228	892,640	2.02 %	385,600	74.54
Material Fees	1,544,779	1,544,779	32,745	2.12 %	24,271,964	54.93 %
Other Student Fees	3,364,700	3,364,700	170,532		887,545	57.45 %
Other Institutional	5,040,250	5,040,250	257,901	5.07 %	1,916,524	56.96 %
Other Resources	8,768,545	10,224,033	237,301	5.12 %	1,542,170	30.60 %
			0	0.00 %	0	0.00 %
**** TOTAL REVENUES ****	184,448,116	182,475,252	4,705,640	2.58 %	42 220 000	
	***			2.58 %	42,278,055	
EXPENDITURES BY FUNCTION						
<b>电影性技术技术性性性性的性性的性性性性性性性性性性性性性性性性性性性性性性性性性性</b>						
Instruction	129,420,191	127,692,112	14,580,451	11		
Instructional Resources	4,441,066	4,367,030		11.42 %	52,876,334	41.41 %
Student Services	20,760,601	20,463,536	452,001	10.35 %	1,898,392	43.47 %
General Institutional	15,403,914	15,778,059	1,722,826	8.42 %	8,189,989	40.02 %
Physical Plant	17,622,344	17,374,515	1,108,982	7.03 %	8,204,691	52.00 %
Other Uses	3,200,000-	3,200,000-	1,200,646	6.91 %	7,749,387	44.60 %
		3,200,000-	0	0.00 %	0	0.00 %
**** TOTAL EXPENDITURES ****	184,448,116	182,475,252	19,064,907	10.45 %	70 510 50	
	经货品的货币银银银银		至海井東東美術選擇福祉	10.40 <b>6</b>	78,918,794	43.25 %
EXPENDITURES BY LINE ITEM						
<b>希腊特拉斯斯森斯尼特斯斯川特特廷斯森林德里斯斯斯伊莱</b>						
Full Time Salaries	98,061,622	98,268,775	0 777 405			
Part Time Salaries	22,291,078	22,305,924	9,771,426	9.94 %	39,522,454	40.22 %
Student Salaries	430,812		2,614,692	11.72 %	9,207,913	41.28 %
Fringe Benefits	50,325,200	434,512	23,700	5.45 %	104,672	24.09 %
Supplies	6,299,726	47,827,337	5,751,717	12.03 %	21,374,466	44.69 %
Travel	126,970	6,290,890	547,676	8.71 %	2,720,457	43.24 %
Public Information		144,727	10,574	7.31 %	46,939	32.43 %
Building Repairs	322,835	333,085	1,475	0.44 %	255,362	76.67 %
Equipment Repairs	296,790	294,640	6,067	2.06 %	57,086	19.37 %
Rental Expense	822,929	807,808	31,359	3.88 %	424,742	52.58 %
Utilities	1,732,464	1,704,481	10,165	0.60 %	1,272,020	74.63 🕻
Contracted Services	3,299,315	3,309,815	200,574	6.06 %	1,274,901	38.52 %
	1,704,838	1,815,071	22,368	1.23 %	912,036	50.25 %
Insurance Contingency	1,668,348	1,668,348	54,400-	-3.26 %	1,281,155	76.79 %
- ·	207,524	290,071	0	0.00 %	7,975	2.75 %
Legal Services	470,590	592,693	138,544	23.38 %	476,735	80.44 %
Other Country C	3,200,000-	3,200,000-	0	0.00 %	0	0.00 %
Other Current Oper Exp	412,925~	412,925~	11,030-	2.67 %	20,118-	4.87 %
**** TOTAL EXPENDITURES ****	184,448,116	182,475,252	19,064,907	**************************************	**********	
		*************************************		10.45 %	78,918,794	43.25 %
			经非非执行指导媒体电路	****	有性性性性性性性性性	*****

#### FUND: Special Revenue - Operational STATEMENT OF REVENUE AND EXPENDITURES SUMMARY FOR MONTH OF November 2012

	*********	*******	******	******	******	******
	ORIGINAL	CURRENT	CURR MONTH	MONTHLY %	YEAR TO DATE	YTD % OF
	BUDGET	BUDGET	ACTIVITY	OF BUDGET	ACTIVITY	BUDGET
	******	*******	*****	*******	********	*****
REVENUES						
State	1,672,483	1,672,483	137,569	8.23 %		
Federal	7,249,539	7,249,539	591,586	8.16 %	343,195	20.52 %
Material Fees	5,000	5,000	371,386		1,209,826	16.69 %
Other Student Fees	45,000	45,000	0	0.00 %	0	0.00 %
Other Institutional	529,045	529,045		0.00 %	0	0.00 %
			4,495-	-0.85 %	0	0.00 %
**** TOTAL REVENUES ****	9,501,067	9,501,067				
		J, 301, 007	724,661	7.63 %	1,553,021	16.35 %
			********	****	==========	
EXPENDITURES BY FUNCTION						
计设计 化环境 化工作 医克什特氏征 化自己 化自己 化二苯基甲基						
Instruction	5,674,984	5,674,984	202 252	< 60 A		
Student Services	3,210,951	3,210,951	393,353	6.93 %	1,356,210	23.90 %
General Institutional	397,317	397,317	232,240	7.23 %	744,664	23.19 %
Physical Plant	217,815	217,815	18,736	4.72 %	63,207	15.91 %
		217,815	16,212	7.44 %	90,397	41.50 %
**** TOTAL EXPENDITURES ****	9,501,067	9,501,067	660 644			
	========	3,301,00 <i>)</i>	660,540	6.95 %	2,254,478	23.73 %
			=======================================	****	******	*****
EXPENDITURES BY LINE ITEM						
有具有成功性性性疾病性性性健康性性性性性性						
Full Time Salaries	2,448,819	2 544 800				
Part Time Salaries	2,446,453	2,544,809	205,491	8.07 %	689,940	27.11 %
Student Salaries	244,178	2,312,719	194,944	8.43 %	590,014	25.51 %
Fringe Benefits	1,995,080	268,193	7,960	2.97 %	47,620	17.76 %
Supplies	750,221	2,010,050	137,925	6.86 %	455,860	22.68 %
Travel		764,831	14,687	1.92 %	94,445	12.35 %
Rental Expense	64,111	65,817	74	0.11 %	1,278	1.94 %
Contracted Services	5,000	5,000	0	0.00 %	5,000	100.00 %
Delegate Agency	357,479	395,622	2,442	0.62 %	104,523	26.42 %
Grants & Scholarships	792,409	736,709	78,283	10.63 %	180,730	24.53 %
Other Current Oper Exp	0	0	0	0.00 %	21,861	0.00 %
ocher current oper Exp	397,317	397,317	18,736	4.72 %	63,207	15.91 %
**** TOTAL EXPENDITURES ****						
TOTAL DAFFMULIURES ****	9,501,067	9,501,067	660,540	6.95 %	2,254,478	23.73 %
	********			*****		*****

FUND: Capital Projects

STATEMENT OF REVENUE AND EXPENDITURES SUMMARY

			******	*******	*******	
	ORIGINAL BUDGET	CURRENT BUDGET	CURR MONTH ACTIVITY	MONTHLY % OF BUDGET	YEAR TO DATE ACTIVITY	מיסבעיוום
	********	******	******	*******	*****	DOLGET
					~ ~ ~ ~ ~ ~ ~ ~ ~ ~ ~ ~ ~ ~ ~ ~ ~ ~ ~	*******
REVENUES						
<b>表现数据语言是是</b>						
Auxiliary Revenues	100,000	100,000	0			
Other Institutional	0	0		0.00 %	0	0.00 %
Other Resources	12,210,048	11,072,034	4,056		29,893	0.00 %
Note Proceeds			0	0.00 %	0	0.00 %
	27,500,000		1,500,000		21,500,000	78.18 %
**** TOTAL REVENUES ****				~		
TOTAL REVENUES	39,810,048	38,672,034	1,504,056	3.89 %	21,529,893	55.67 %
			*******	======	******	
EXPENDITURES BY FUNCTION						
<b>电影以供替德维非斯斯特特特特特特特特特特特特特特特特特特特特特特特特特特特特特特特特特特特</b>						
Physical Plant	39,810,048	38,672,034	1,489,528	3 OE %	0 100 000	
					9,126,700	
**** TOTAL EXPENDITURES ****	39,810.048	38,672,034				
					9,126,700	
		<b>计算机 机铁铁铁铁铁铁铁</b>	******	20 10 10 10 10 10 10 10 10 10 10 10 10 10	******	****
EXPENDITURES BY LINE ITEM						
Capital Outlay	0.5					
capital outlay	39,810,048	38,672,034	1,489,528	3.85 %	9,126,700	23.60 %
*** TOTAL POST STREET						
**** TOTAL EXPENDITURES ****	39,810,048	38,672,034	1,489,528	3.85 %	9,126,700	23.60 %
	******	*******	医非常性性抗肠性结肠体	*****	*****	

FUND: Debt Service

STATEMENT OF REVENUE AND EXPENDITURES SUMMARY

	*********	******	***********************					
	ORIGINAL BUDGET		CURR MONTH ACTIVITY	OF BUDGET	YEAR TO DATE ACTIVITY	BITTYSET		
	*******	*********	*****	*******	******	******		
REVENUES								
#50 <i>=</i> 3555								
Local Govt - Tax Levy	37,195,649	37,907,783	57	0.00 %	4,295,933	11 22 %		
State	400,000	421,413	0	0.00 %	-,,	0.00 %		
Other Institutional	410,000	410,000	36,904		703,357			
Other Resources	0	0	0		10,010,111			
	**		***************************************	0.00 %	10,010,111			
**** TOTAL REVENUES ****	38,005,649	38,739,196			15,009,401			
	*******	2222222222	40,,00	0.10 %	15,009,401	38.74 %		
				255555	**********			
EXPENDITURES BY FUNCTION								
· · · · · · · · · · · · · · · · · · ·								
Physical Plant	38,005,649	38,739,196	12,287,586	31.72 %	12.386.266	31 97 %		
**** TOTAL EXPENDITURES ****	38,005,649	38,739,196	12,287,586	31.72 %				
	******	*****			=======================================			
EXPENDITURES BY LINE ITEM								
Other Uses	606,235	1,339,782	10,010,111	747.14 %	10 010 111	747 14 9		
Debt Requirements	37,399,414	37,399,414	2,277,475	6.09 %	2 376 106	6 35 4		
			********		2,376,135			
**** TOTAL EXPENDITURES ****	38,005,649	38,739,196	12,287.586					
	=========	*****	*========	21.72 %	12,305,255			
				w z = # #	*****			

FUND: Enterprise

STATEMENT OF REVENUE AND EXPENDITURES SUMMARY

	ORIGINAL	CURRENT	CURR MONTH	ASCIANCIA PER AP	1777 T W MALE		
	BUDGET	BUDGET	ACTIVITY	MONTHLY %	YEAR TO DATE	YTD % OF	
	********	******	MCIIVIII	OF BUDGET	ACTIVITY	BUDGET	
					********	*****	
REVENUES							
<b>军士里斯斯纳州里</b>							
Local Govt - Tax Levy	1,498,071	1,498,071	0	0.00 %			
Federal	40,400	40,400	4,597	11.38 %	0	0.00 %	
Auxiliary Revenues	18,212,250	18,212,250	412,948	2.27 %	8,998 6,933,112	22.27 %	
			*		0,333,112	38.07 %	
**** TOTAL REVENUES ****	19,750,721	19,750,721	417,545	2.11 %	6,942,110	35.15 %	
	***********	******	********	=======================================			
EXPENDITURES BY FUNCTION							
以标准研讨计划 隐线似作 计解处 计通信 经经计划 网络作							
Auxiliary Services	19,750,721	19,750,721	207,991	1.05 %	10,274,409	F0 00 9	
				1.05 %	10,274,409	52.02 %	
**** TOTAL EXPENDITURES ****	19,750,721	19,750,721	207,991	1.05 %	10,274,409	52.02 %	
	**********	<b>西巴西斯森口拉斯斯拉斯</b>	*======================================		=======================================		
EXPENDITURES BY LINE ITEM							
计比证 医印印门口 眼性性 医中枢性 网络特拉耳科 网络							
Full Time Salaries	3,684,917	3,636,533	297,743	8.19 %	1 260 507	2	
Part Time Salaries	915,992	966,376	56,426	5.84 %	1,369,587 328.323	37.66 %	
Student Salaries	10,500	10,500	0	0.00 %	,	33.97 %	
Fringe Benefits	1,760,500	1,760,500	171,522	9.74 %	220 700,991	2.10 %	
Supplies	147,816-	150,666-	83,805-	55.62 %	142,250-	39.82 %	
Travel	2,650	2,650	64	2.42 %	666	94.41 %	
Public Information	2,000	2,000	0	0.00 %	0	25.13 %	
Building Repairs	500	500	0	0.00 %	0	0.00 %	
Equipment Repairs	28,600	28,350	0	0.00 %	0	0.00 %	
Rental Expense	473,000	473,000	9,156	1.94 %	45,780	9.68 %	
Utilities	149,000	149,000	10,019	6.72 %	•		
Contracted Services	240,457	235,557	20,468	8.69 %	53,349 76,656	35.80 %	
Other Current Oper Exp	588,950	588,950	11,403	1.94 %	308,732	32.54 %	
Resale Merchandise	12,041,471	12,047,471	285,006-	-2.37 %	7,532,355	52.42 % 62.52 %	
**** TOTAL EXPENDITURES ****	19,750,721	19,750,721	207,991	1.05 %	10,274,409	 52.02 %	
	****			1.00 °	=======================================	52.UZ 8	

FUND: TV Fund

STATEMENT OF REVENUE AND EXPENDITURES SUMMARY

	******************							
	ORIGINAL BUDGET	CURRENT BUDGET	CURR MONTH ACTIVITY	MONTHLY % OF BUDGET	YEAR TO DATE ACTIVITY	YTD % OF		
	********	*******	*******	*******		******		
REVENUES								
Local Govt - Tax Levy	6,589,398	6,589,398	0	0.00.0				
State	211,900	211,900	0	0.00 %	0	0.00 %		
Federal	1,980,116	1,980,116	42,930	0.00 %	0	0.00 %		
Departmental Revenue	150,000	150,000		2.17 %	2,244,820			
Development Department	6,000,000	4,800,000	0	0.00 %	77,649	51.77 %		
Auxiliary Revenues	200,000	1,400,000	25,615	0.00 %	750,000	15.63 %		
Other Resources	4,987,315	5,649,810	25,615	1.83 %	71,299	5.09 %		
Note Proceeds	2,500,000	2,500,000		0.00 %	0	0.00 %		
		2,300,000	0	0.00 %	2,500,000	100.00 %		
**** TOTAL REVENUES ****	22,618,729	23,281,224		-+				
		23,201,224	68,546	0.29 %	5,643,768	24.24 %		
			*****	======				
EXPENDITURES BY FUNCTION								
用非常担任有限的正常保持政策和政策的任任和政								
Physical Plant	11,937,315	12,599,810	420.063					
Public Services	10,681,414	10,681,414	428,961	3.40 %	2,866,106	22.75 %		
		10,001,414	536,387	5.02 %	4,605,681	43.12 %		
**** TOTAL EXPENDITURES ****	22,618,729	23,281,224	965,348	4 35 4				
			J05,348	4.15 %	7,471,787	32.09 %		
EXPENDITURES BY LINE ITEM								
Full Time Salaries	3,683,046	3,683,046	303,256	8.23 %	1,783,210	48,42 %		
Part Time Salaries	509,200	509,200	23,493	4.61 %	128,334			
Student Salaries	53,468	53,468	1,156	2.16 %		25.20 %		
Fringe Benefits	1,772,600	1,772,600		4,20	8,102	25.20 % 15.15 %		
Supplies			172,243	9.72 %	8,102 829,623			
Travel	1,353,635	1,353,635	172,243 22,142			15.15 %		
Dish 3 day To Comment	96,000			9.72 %	829,623	15.15 % 46.80 %		
Public Information	96,000 240,500	1,353,635	22,142	9.72 % 1.64 %	829,623 600,336	15.15 % 46.80 % 44.35 %		
Equipment Repairs	96,000 240,500 10,000	1,353,635 96,000	22,142 6,633	9.72 % 1.64 % 6.91 %	829,623 600,336 25,865	15.15 % 46.80 % 44.35 % 26.94 %		
Equipment Repairs Utilities	96,000 240,500	1,353,635 96,000 240,500	22,142 6,633 691	9.72 % 1.64 % 6.91 % 0.29 %	829,623 600,336 25,865 223,651	15.15 % 46.80 % 44.35 % 26.94 % 92.99 %		
Equipment Repairs Utilities Contracted Services	96,000 240,500 10,000 277,200 405,142	1,353,635 96,000 240,500 10,000	22,142 6,633 691 0	9.72 % 1.64 % 6.91 % 0.29 % 0.00 %	829,623 600,336 25,865 223,651 558	15.15 % 46.80 % 44.35 % 26.94 % 92.99 % 5.58 %		
Equipment Repairs Utilities Contracted Services Insurance	96,000 240,500 10,000 277,200	1,353,635 96,000 240,500 10,000 277,200 409,042 45,500	22,142 6,633 691 0 19,100	9.72 % 1.64 % 6.91 % 0.29 % 0.00 % 6.89 %	829,623 600,336 25,865 223,651 558 113,952	15.15 % 46.80 % 44.35 % 26.94 % 92.99 % 5.58 % 41.11 %		
Equipment Repairs Utilities Contracted Services Insurance Legal Services	96,000 240,500 10,000 277,200 405,142 45,500 463,759	1,353,635 96,000 240,500 10,000 277,200 409,042	22,142 6,633 691 0 19,100 10,500	9.72 % 1.64 % 6.91 % 0.29 % 0.00 % 6.89 % 2.57 %	829,623 600,336 25,865 223,651 558 113,952 195,299	15.15 % 46.80 % 44.35 % 26.94 % 92.99 % 5.58 % 41.11 % 47.75 % 23.63 %		
Equipment Repairs Utilities Contracted Services Insurance Legal Services Other Uses	96,000 240,500 10,000 277,200 405,142 45,500 463,759 3,225,464	1,353,635 96,000 240,500 10,000 277,200 409,042 45,500	22,142 6,633 691 0 19,100 10,500 71	9.72 % 1.64 % 6.91 % 0.29 % 0.00 % 6.89 % 2.57 % 0.16 %	829,623 600,336 25,865 223,651 558 113,952 195,299 10,752	15.15 % 46.80 % 44.35 % 26.94 % 92.99 % 5.58 % 41.11 % 47.75 % 23.63 % 2.91 %		
Equipment Repairs Utilities Contracted Services Insurance Legal Services Other Uses Capital Outlay	96,000 240,500 10,000 277,200 405,142 45,500 463,759 3,225,464 4,487,315	1,353,635 96,000 240,500 10,000 277,200 409,042 45,500 463,759	22,142 6,633 691 0 19,100 10,500 71	9.72 % 1.64 % 6.91 % 0.29 % 0.00 % 6.89 % 2.57 % 0.16 % 0.00 %	829,623 600,336 25,865 223,651 558 113,952 195,299 10,752 13,492	15.15 % 46.80 % 44.35 % 26.94 % 92.99 % 5.58 % 41.11 % 47.75 % 23.63 % 2.91 % 0.00 %		
Equipment Repairs Utilities Contracted Services Insurance Legal Services Other Uses Capital Outlay Debt Requirements	96,000 240,500 10,000 277,200 405,142 45,500 463,759 3,225,464 4,487,315 4,450,000	1,353,635 96,000 240,500 10,000 277,200 409,042 45,500 463,759 3,225,464	22,142 6,633 691 0 19,100 10,500 71 0	9.72 % 1.64 % 6.91 % 0.29 % 0.00 % 6.89 % 2.57 % 0.16 % 0.00 %	829,623 600,336 25,865 223,651 558 113,952 195,299 10,752 13,492	15.15 % 46.80 % 44.35 % 26.94 % 92.99 % 5.58 % 41.11 % 47.75 % 23.63 % 2.91 % 0.00 % 55.65 %		
Equipment Repairs Utilities Contracted Services Insurance Legal Services Other Uses Capital Outlay Debt Requirements Other Current Oper Exp	96,000 240,500 10,000 277,200 405,142 45,500 463,759 3,225,464 4,487,315 4,450,000 181,600	1,353,635 96,000 240,500 10,000 277,200 409,042 45,500 463,759 3,225,464 5,149,810	22,142 6,633 691 0 19,100 10,500 71 0 428,961	9.72 % 1.64 % 6.91 % 0.29 % 0.00 % 6.89 % 2.57 % 0.16 % 0.00 % 0.00 %	829,623 600,336 25,865 223,651 558 113,952 195,299 10,752 13,492 0	15.15 % 46.80 % 44.35 % 26.94 % 92.99 % 5.58 % 41.11 % 47.75 % 23.63 % 2.91 % 0.00 %		
Equipment Repairs Utilities Contracted Services Insurance Legal Services Other Uses Capital Outlay Debt Requirements Other Current Oper Exp Program Production	96,000 240,500 10,000 277,200 405,142 45,500 463,759 3,225,464 4,487,315 4,450,000 181,600 470,000	1,353,635 96,000 240,500 10,000 277,200 409,042 45,500 463,759 3,225,464 5,149,810 4,450,000	22,142 6,633 691 0 19,100 10,500 71 0 428,961	9.72 % 1.64 % 6.91 % 0.29 % 0.00 % 6.89 % 2.57 % 0.16 % 0.00 % 0.00 % 8.33 % 0.00 %	829,623 600,336 25,865 223,651 558 113,952 195,299 10,752 13,492 0 2,866,106	15.15 % 46.80 % 44.35 % 26.94 % 92.99 % 5.58 % 41.11 % 47.75 % 23.63 % 2.91 % 0.00 % 55.65 % 0.00 %		
Equipment Repairs Utilities Contracted Services Insurance Legal Services Other Uses Capital Outlay Debt Requirements Other Current Oper Exp Program Production Television Supplies	96,000 240,500 10,000 277,200 405,142 45,500 463,759 3,225,464 4,487,315 4,450,000 181,600 470,000 510,300	1,353,635 96,000 240,500 10,000 277,200 409,042 45,500 463,759 3,225,464 5,149,810 4,450,000 181,600	22,142 6,633 691 0 19,100 10,500 71 0 428,961 0	9.72 % 1.64 % 6.91 % 0.29 % 0.00 % 6.89 % 2.57 % 0.16 % 0.00 % 0.00 % 8.33 % 0.00 %	829,623 600,336 25,865 223,651 558 113,952 195,299 10,752 13,492 0 2,866,106 0	15.15 % 46.80 % 44.35 % 26.94 % 92.99 % 5.58 % 41.11 % 47.75 % 23.63 % 2.91 % 0.00 % 55.65 % 0.00 % 10.18 %		
Equipment Repairs Utilities Contracted Services Insurance Legal Services Other Uses Capital Outlay Debt Requirements Other Current Oper Exp Program Production Television Supplies Television Repairs	96,000 240,500 10,000 277,200 405,142 45,500 463,759 3,225,464 4,487,315 4,450,000 181,600 470,000 510,300 71,000	1,353,635 96,000 240,500 10,000 277,200 409,042 45,500 463,759 3,225,464 5,149,810 4,450,000 181,600 470,000	22,142 6,633 691 0 19,100 10,500 71 0 428,961 0 3,447 56,323-	9.72 % 1.64 % 6.91 % 0.29 % 0.00 % 6.89 % 2.57 % 0.16 % 0.00 % 0.00 % 8.33 % 0.00 % 1.90 % -11.98 %	829,623 600,336 25,865 223,651 558 113,952 195,299 10,752 13,492 0 2,866,106 0 18,479	15.15 % 46.80 % 44.35 % 26.94 % 92.99 % 5.58 % 41.11 % 47.75 % 23.63 % 2.91 % 0.00 % 55.65 % 0.00 % 10.18 % 33.55 % 42.09 %		
Equipment Repairs Utilities Contracted Services Insurance Legal Services Other Uses Capital Outlay Debt Requirements Other Current Oper Exp Program Production Television Supplies	96,000 240,500 10,000 277,200 405,142 45,500 463,759 3,225,464 4,487,315 4,450,000 181,600 470,000 510,300 71,000 313,000	1,353,635 96,000 240,500 10,000 277,200 409,042 45,500 463,759 3,225,464 5,149,810 4,450,000 181,600 470,000 506,400	22,142 6,633 691 0 19,100 10,500 71 0 428,961 0 3,447 56,323- 28,600	9.72 % 1.64 % 6.91 % 0.29 % 0.00 % 6.89 % 2.57 % 0.16 % 0.00 % 0.00 % 1.90 % -11.98 % 5.65 %	829,623 600,336 25,865 223,651 558 113,952 195,299 10,752 13,492 0 2,866,106 0 18,479 157,666 213,161	15.15 % 46.80 % 44.35 % 26.94 % 92.99 % 5.58 % 41.11 % 47.75 % 23.63 % 2.91 % 0.00 % 55.65 % 0.00 % 10.18 % 33.55 % 42.09 % 36.03 %		
Equipment Repairs Utilities Contracted Services Insurance Legal Services Other Uses Capital Outlay Debt Requirements Other Current Oper Exp Program Production Television Supplies Television Repairs Program Services	96,000 240,500 10,000 277,200 405,142 45,500 463,759 3,225,464 4,487,315 4,450,000 181,600 470,000 510,300 71,000 313,000	1,353,635 96,000 240,500 10,000 277,200 409,042 45,500 463,759 3,225,464 5,149,810 4,450,000 181,600 470,000 506,400 71,000	22,142 6,633 691 0 19,100 10,500 71 0 428,961 0 3,447 56,323- 28,600 1,378	9.72 % 1.64 % 6.91 % 0.29 % 0.00 % 6.89 % 2.57 % 0.16 % 0.00 % 0.00 % 1.90 % 1.90 % 1.90 % 1.94 %	829,623 600,336 25,865 223,651 558 113,952 195,299 10,752 13,492 0 2,866,106 0 18,479 157,666 213,161 25,579	15.15 % 46.80 % 44.35 % 26.94 % 92.99 % 5.58 % 41.11 % 47.75 % 23.63 % 2.91 % 0.00 % 55.65 % 0.00 % 10.18 % 33.55 % 42.09 %		
Equipment Repairs Utilities Contracted Services Insurance Legal Services Other Uses Capital Outlay Debt Requirements Other Current Oper Exp Program Production Television Supplies Television Repairs	96,000 240,500 10,000 277,200 405,142 45,500 463,759 3,225,464 4,487,315 4,450,000 181,600 470,000 510,300 71,000 313,000	1,353,635 96,000 240,500 10,000 277,200 409,042 45,500 463,759 3,225,464 5,149,810 4,450,000 181,600 470,000 506,400 71,000 313,000	22,142 6,633 691 0 19,100 10,500 71 0 428,961 0 3,447 56,323- 28,600 1,378	9.72 % 1.64 % 6.91 % 0.29 % 0.00 % 6.89 % 2.57 % 0.16 % 0.00 % 0.00 % 1.90 % -11.98 % 5.65 % 1.94 % 0.00 %	829,623 600,336 25,865 223,651 558 113,952 195,299 10,752 13,492 0 2,866,106 0 18,479 157,666 213,161 25,579 257,622	15.15 % 46.80 % 44.35 % 26.94 % 92.99 % 5.58 % 41.11 % 47.75 % 23.63 % 2.91 % 0.00 % 55.65 % 0.00 % 10.18 % 33.55 % 42.09 % 36.03 % 82.31 %		

FUND: Internal Service Fund

STATEMENT OF REVENUE AND EXPENDITURES SUMMARY

	ORIGINAL BUDGET	CURRENT BUDGET	CURR MONTH ACTIVITY	MONTHLY % OF BUDGET	YEAR TO DATE ACTIVITY	YID % OF BUDGET
REVENUES					*****	*****
KEVENUES						
Auxiliary Revenues Note Proceeds	36,128,000	36,128,000	<b>4,247,700</b> 0	0.00 %	10,000,000	
**** TOTAL REVENUES ****	46,128,000	46,128,000	4,247,700	9.21 %	25,196,015	54.62 %
EXPENDITURES BY FUNCTION						
Auxiliary Services	46,128,000	,	2,652,270		23,993,605	
**** TOTAL EXPENDITURES ****		46,128,000	2,652,270		23,993,605	52.02 %
EXPENDITURES BY LINE ITEM						
Insurance	0	0	0	0.00 %	16-	0.00 %
Other Current Oper Exp	46,128,000		2,652,270		23,993,621	3.03
**** TOTAL EXPENDITURES ****	46,128,000	46,128,000	2,652,270		23,993,605	52.02 %
					*======================================	*****

FUND: Special Revenue - Non-Aidable (FA Activities) STATEMENT OF REVENUE AND EXPENDITURES SUMMARY

	•						
	*******	*******	*****	******	******	*******	
	ORIGINAL	CURRENT	CURR MONTH	MONTHLY &	YEAR TO DATE	YTD % OF	
	BUDGET	BUDGET	ACTIVITY	OF BUDGET	ACTIVITY	BITTYTET	
	*******	*****	********	******	*******	DODGET	
***							
REVENUES							
<b>海球球球球球</b>							
State	4,805,000	4,805,000	28,753	0.60 %	2,102,025	43.75 %	
Federal	36,090,088	36,090,088	955,996	2.65 %			
Other Institutional	1,775,000	1,775,000	209,896		805,576		
					805,576		
**** TOTAL REVENUES ****	42,670,088	42,670,088	1,194,645				
	<b>化国家石牌市场市场</b>	****		2.50 6	,,,,,,,,,,,,,,,,,,,,,,,,,,,,,,,,,,,,,		
				224222	*********	22.12.12.12.12.12.12.12.12.12.12.12.12.1	
EXPENDITURES BY FUNCTION							
<b>电阻阻阻阻阻阻阻阻阻阻阻阻阻阻阻阻阻阻阻阻阻阻阻阻阻阻阻阻阻阻阻阻阻阻阻阻</b>							
Student Services	42,670,088	42,670.088	904,450	2 10 4			
			304,430		,,		
**** TOTAL EXPENDITURES ****	42,670,088	42,670.088	904,450	0.40.4			
	<b>计算证据编辑编码编</b>	********		2.12	23,113,120		
						======	
EXPENDITURES BY LINE ITEM							
化国际设计和技术的设计和规则的现在分词代码							
Student Salaries	565,088	565,088	56.000				
Grants & Scholarships	42,105,000	42,105,000	56,933		116,181		
F -		42,105,000	847,516	2.01 %	19,626,947	46.61 %	
**** TOTAL EXPENDITURES ****	42,670,088	42,670,088					
	*2,070,000		904,450	2.12 %	19,743,128	46.27 %	
		非實質的特別的自然	***********	* = = = = = =	******	======	

FUND: Special Revenue - Non-Aidable (Non-FA Activities) STATEMENT OF REVENUE AND EXPENDITURES SUMMARY FOR MONTH OF November 2012

	ORIGINAL	CURRENT	CURR MONTH	MONTHLY %	VEND DO DAME	YID % OF	
	BUDGET	BUDGET	ACTIVITY	OF BUDGET	YEAR TO DATE		
	********	*******	********	OF BUDGET	ACTIVITY	BUDGET	
				******	*****	*****	
REVENUES							
<b>深落华海里班兰</b> 皇							
Federal	0	0	2,286	0.00.4			
Other Student Fees	1,380,000	1,380,000	45,466	0.00 %	2,286	0.00 %	
Student Athletics	831,738	831,738	20,778	3.29 %	1,232,836	89.34 %	
Student Activities	2,559,825	2,559,825	29,242	2.50 %	540,019	64.93 %	
		2,00,,025	23,242	1.14 %	760,729	29.72 %	
**** TOTAL REVENUES ****	4,771,563	4,771,563	97,771	2.05.0	*		
	*****	**=========	)/,// <u>L</u>	2.05 %	2,535,870	53.15 %	
				****		*****	
EXPENDITURES BY FUNCTION							
<sup>2</sup>							
Student Services	4,771,563	4,771,563	266,931	5.59 %			
			200,731	5.59 %	2,757,257	57.79 %	
**** TOTAL EXPENDITURES ****	4,771,563	4,771,563	266,931				
	计数据证据 医动脉性 化甘醇	*****	200,731	5.59 %	2,757,257	57.79 %	
			2-22-22-23	*****		======	
EXPENDITURES BY LINE ITEM							
5.以中央保证证据证据证据证据证据证据证据证据证据证据							
Part Time Salaries	0	0	1,981	0.00 %			
Student Salaries	15,000	15,000	2,322	15.48 %	9,901	0.00 %	
Fringe Benefits	167,300	167,300	30,767	18.39 %	1,204	8.03 %	
Supplies	77,300	77,300	5,272	6.82 %	136,054	81.32 %	
Travel	188,600	188,600	13,711	7.27 %	28,548	36.93 %	
Public Information	7,000	12,000	0	0.00 %	93,251	49.44 %	
Rental Expense	53,200	53,200	2,580	4.85 %	11,761	98.01 %	
Contracted Services	110,000	105,000	8,157	4.85 <b>*</b>	3,030	5.70 %	
Insurance	25,000	25,000	0,13,	7.77 \$ 0.00 %	49,377	47.03 %	
Salaries	484,113	484,113	50,887	10.51 %	19,959	79.84 %	
Student Athletics	0	0	49	0.00 %	348,466	71.98 %	
Student Activities	3,644,050	3,644,050	151,087	0.00 ¥ 4.15 %	102	0.00 %	
Other Current Oper Exp	0	0	118		2,047,591	56.19 %	
			110	0.00 %	8,013	0.00 %	
*** TOTAL EXPENDITURES ****	4,771,563	4,771,563	266,931	5.59 %	2 707 250		
	********	*****	,,,,,,,,,,,,,,,,,,,,,,,,,,,,,,,,,,,,	2.32 %	2,757,257	57.79 %	

#### **HUMAN RESOURCES REPORT**

#### December 2012

Twenty-four transactions are included in the report for November.

#### **Appointments**

Five appointments occurred during the reporting period, all of which are staff appointments. Included in the staff appointments are two part-time regular staff, one full-time limited term staff, one part-time funded staff and one part-time casual staff. Five females comprise the appointments. Represented in that total are two black females.

Fiscal year-to-date, total appointments are one-hundred-seventy-six. Included in that total are sixty-nine males (39.2%) and one-hundred-seven females (60.8%). Minority hires total fifty-four (30.7%), including forty black (22.7%), eleven Hispanic (6.3%), two Asian (1.1%) and one Native American (.6%).

	White		ВІ	Black		Hispanic		Asian		Native Asian American Total				otal
	Male	Femal e	Male	Female	Male	Female	Male Female		Male Female		Male	Female		
This Month	0	3	0	2	0	0	0	0	0	0	0	5		
Year-to-date	50	72	12	28	7	4	0	2	0	1	69	107		
YTD Percent	69	9.3%	22	2.7%	6	.3%	1	.1%	0	.6%	39.2%	60.8%		

## **Changes in Status**

The eight changes in status during this reporting period represent one extension of limited term assignment, three transfers, three sabbaticals and one promotion. Six females and two males comprise the changes in status. Included in that total are one black female, one Hispanic male and one Hispanic female.

#### **Separations**

The eleven separations represent three resignations, two terminations, one death and five retirements. Six females and five males comprise the separations. Included in that total are two black females, one black male and one Asian male.

# TRANSACTION SUMMARY REPORT FOR DECEMBER 2012

DIVISION OR SCHOOL	APPOINTMENTS	CHANGES IN STATUS	SEPARATIONS	**AA TOTAL
BUSINESS	1 (1)	1	0	2 (1)
HEALTH SCIENCES	0	0	1	1
LIBERAL ARTS & SCIENCES	1	1	3 (1)	5 (1)
MEDIA & CREATIVE ARTS	0	0	0	0
PRE-COLLEGE	1	1 (1)	1 (1)	3 (2)
TECHNOLGY & APPLIED	0	0	1	1
SCIENCES				
ACADEMIC SERVICES	0	1	0	1
DISTRICT ADMINISTRATION	0	0	0	0
EMPLOYEE AND LEGAL	0	0	0 0	
SERVICES				
FINANCE	1 (1)	0	4 (1)	5 (2)
INFORMATION TECHNOLOGY	0	0	0	0
PUBLIC TELEVISION	0	1	0	1
STUDENT SERVICES	1	3 (2)	1 (1)	5 (3)
WORKFORCE & ECONOMIC	0	0	0	0
DEVELOPMENT				
TOTALS BY CATEGORY	5 (2)	8 (3)	11 (4)	24 (9)

TOTAL TRANSACTIONS FOR THE MONTH	24 (9)
----------------------------------	--------

<sup>\*\*</sup>Affirmative Action totals in parentheses.

# Non-represented Salary Schedule

# Effective July 1, 2012

# Exempt

Salary Grade	Title	Mir	Minimum		I-Point	Maximum		
917	Vice President	\$	129,365	\$	166,812	\$	204,259	
916	Associate Vice President, Dean	\$	90,000	\$	121,708	\$	153,415	
915	Associate Dean, Director	\$	79,725	\$	108,108	\$	136,489	
914	Assistant Dean, Manager	\$	64,055	\$	86,860	\$	109,664	
913	Coordinator	\$	56,338	\$	76,393	\$	96,447	
912	Senior Specialist, Supervisor	\$	46,539	\$	63,107	\$	79,673	
911	Specialist	\$	41,640	\$	56,463	\$	71,285	

## Non-Exempt

Salary Grade	Title	Min	imum	Mid	-Point	Maximum		
904	Senior Technician	\$	44,245	\$	59,999	\$	75,750	
903	Administrative Specialist	\$	38,475	\$	52,170	\$	65,864	
902	Assistant	\$	33,455	\$	45,366	\$	57,275	
901	Aide	\$	24,228	\$	32,851	\$	41,476	

#### Human Resources Report December 2012 Appointments

Division or School	Employee Name	Employee Status	Job Title	Type of Transaction	Start Date	End Date	Salary	Education
Business	Nyia S. Sallee	Part-Time Funded	Educational Assistant, Barber & Cosmetology	New	11/19/12	06/30/13	\$21.1728/Hour	A.A.S., MATC
Health Sciences	None							
Liberal Arts & Sciences	Aubrey K. Gomez	Part-Time Regular	Educational Assistant, Microbiology	Replacement	12/03/12		\$24.4941/Hour	High school graduate
Media & Creative Arts	None							
Pre-College	Heidi L. Gottwald	Full-Time Limited Term	Educational Assistant	Replacement	01/18/13	05/24/13	\$24.4941/Hour	B.S.E., UW-Whitewater
Technology & Applied Sciences	None							
Academic Services	None							
District Administration	None							
Employee & Legal Services	None							
Finance	Joanie D. Jordan	Part-Time Regular	Office Associate, Bookstore	Replacement	11/28/12		\$16.2994/Hour	A.A.S., Bryant & Stratton College
Information Technology	None							
Public Television	None							
Student Services	Kristi D. Johnson	Part-Time Casual	Tutor	Replacement	11/15/12		\$10.00/Hour	B.A., UW-Green Bay
Workforce & Economic Development	None							

#### Human Resources Report December 2012 Changes In Status

Division or School	Employee Name	Personnel Action	Job Title	Type of Transaction	Start Date End Date	Salarv
Business	Judy A. Reinders	Sabbatical	Instructor, Business Management		08/22/13 12/20/13	,
Health Sciences	None	Cabbancai	mended, padmese management		12/20/10	
Liberal Arts & Sciences	Charlene J. McMahon	Sabbatical	Instructor, Chemistry		08/22/13 12/20/13	
Media & Creative Arts	None					
Pre-College	Orlando R. Quintanilla	Sabbatical	Instructor, Bilingual Education		08/22/13 05/23/14	
Technology & Applied Sciences	None					
Academic Services	Meghan R. Rose	Extension of Limited Term Assignment	Librarian	Replacement	12/20/12 05/31/13	Remains the same
District Administration	None					
Employee & Legal Services	None					
Finance	None					
Information Technology	None					
Public Television	Barbara J. Geddes	Transfer	From Word Processing Technician, Distance Learning to Word Processing Technician, TV Administration	Replacement	11/29/12	Remains the same
Student Services	Monica I. Luksic	Transfer	From Academic Support Specialist, Pre-College to Academic Support Specialist, Enrollment Services, Oak Creek	Replacement	11/26/12	Remains the same
	Fifi L. Wilks	Transfer; Voluntary Demotion	from Customer Service Representative, Welcome Center to Word Processing Specialist, Admissions	Replacement	12/13/12	From \$27.4110 to \$26.7155/Hour
	Michael J. Wilson	Promotion	From Tutor to Educational Assistant, Academic Support	Replacement	11/28/12	From \$12.00 to \$24.4941/Hour
Workforce & Economic Development	None					

#### Human Resources Report December 2012 Separations

Division or School	Employee Name	Ending Reason	Job Title	Effective Date
Business	None			
Health Sciences	Kristie L. Kroening	Retirement	Instructor, Nursing	06/12/13
Liberal Arts & Sciences	Randall J. Farchmin Karla A. Hartzheim Zafar Naim	Retirement Death Retirement	Instructor, Natural Science, Mequon Instructor, Natural Science (part-time) Instructor, Microbiology	05/24/13 11/11/12 12/31/12
Media & Creative Arts	None			
Pre-College	Julie A. Landry	Resignation	Instructor, Basic Communications	12/04/12
Technology & Applied Sciences	Joseph J. Jacobsen	Resignation	Associate Dean, TAS	12/21/12
Academic Services	None			
District Administration	None			
Employee & Legal Services	None			
Finance	Judith M. Phillips Dwayne M. Thomas Carol M. Utech Harry Yogurtian	Retirement Termination Retirement Resignation	Child Development Specialist, Child Care Services Culinary Assistant, Food Service Word Processing Assistant, Business Office Manager, Operations, Oak Creek	12/31/12 11/13/12 12/19/12 12/21/12
Information Technology	None			
Public Television	None			
Student Services	Ellen C. White	Termination	Accounting Specialist, Student Accounts	11/14/12
Workforce & Economic Development	None			

#### Attachment FPO - 5

## PROCUREMENT REPORT December 2012

The Procurement report consists of:

Part I External ContractsPart II Procurements

Part III Contracts for Services
 Part IV Construction Contracts
 Part V Lease Agreements

Each month the board approves contracts, procurements and services related to the operation of the College. The current items for board approval are:

#### I. External Contracts

None

#### II. Procurements

Advertising Expenditures for Milwaukee Public TV

November	Actual	\$20,941.08	Minority Media Percentage was 7%
December	Estimated	\$10,587.34	Minority Media Percentage is 10-12%
January	Estimated	\$8,000.00	Minority Media Percentage is 10-12%

#### 2. Advertising Expenditures for MATC

November	Actual	\$45,335.74	Minority Media Percentage was 24%
December	Estimated	\$29,154.58	Minority Media Percentage is 10-12%
January	Estimated	\$40,985.03	Minority Media Percentage is 10-12%

#### III. Contracts for Services

## 1. <u>Three Defibrillator Systems (Change order)</u>

Zoll Medical Group Chelmsford, MA. \$79,745.82

#### IV. Construction Contracts

#### 1. RENOVATION AND REMODELING

Downtown Main Campus-Remodeling Specified Areas Absolute Construction Enterprises, Inc. Racine, WI \$289,000.00\*

#### V. Lease Agreements

None

Item 1: Advertising Expenditures for Milwaukee Public TV

#### **Background Information**

Advertising and publicity expenditures are coordinated through an advertising/media firm. The advertising firm was selected through a formal request for proposal process. The advertising agency manages production and media placement. Channels 10/36 station media expenses were submitted for review to the Public Television Committee and are herewith submitted to the Finance, Personnel and Operations Committee for review and for presentation to the Board.

College and station media purchases are executed through Eichenbaum & Associates, Milwaukee, WI which receives a commission for its placements. Channel 10/36 advertising and publicity services placed in November 2012 plus estimates for December 2012 and January 2013 are listed below and in the attachments.

November 2012	Actual advertising expenditures Minority Media percentage was 7%	\$ \$20,941.08
December 2012	Advertising estimates Minority Media percent target is 10-12%	\$10,587.34
January 2013	Advertising estimates Minority Media percent target is 10-12%	\$8,000.00

Detailed information by month is attached, along with a fiscal year summary page.

Item 1: Advertising Expenditures for Milwaukee Public TV
Detail page for November Actual

	Eichenbau	m/Associates	
		a	
EICHENBAUM / ASSOCIATES	Milwaukee Publ	ic TV Media	
219 North Milwaukee Street			
Milwaukee, WI 53202			
P: 414.225.0011 / F: 414.225.0022			
November, 2012 Actual			
Advertising Objectives:			
Branding and Pledge			
Media Budget:		\$20,941.08	
Online			
Out-of-Home			
Digital Boards: 11/7 thru 11/27/2012 (Branding)	\$14,691.18		
Print			
Milwaukee Times (Pledge)	\$761.76		
El Conquistador (Pledge)	\$693.86		
Radio			
Pledge	\$4,794.28		
Direct Mail			
Target Minority Owned Media Percentage: 10-12% of media cost	7%	\$1,455.62	
Hispanic-Owned			
El Conquistador \$693.86			
African American-Owned			
Milwaukee Times \$761.76			

### PROCUREMENTS

# Item 1: Advertising Expenditures for Milwaukee Public TV Detail page for December Estimate

	Eichenb	aum/Associates	
FIGUENDAUM / ACCOCIATES	Milanaulaa Dubli	a TV Madia	
EICHENBAUM / ASSOCIATES	Milwaukee Publi	c i v iviedia	
219 North Milwaukee Street			
Milwaukee, WI 53202			
P: 414.225.0011 / F: 414.225.0022			
December, 2012 Estimate			
possings, por patients			
Advertising Objectives:			
Pledge & Specific Programming			
Media Budget:		\$10,587.3	
Online			
Out-of-Home			
Print			
Milwaukee Times (Pledge)	\$380.88		
Radio			
Pledge	\$6,207.68		
Return To Pearl	\$3,998.78		
Direct Mail			
Target Minority Owned Media Percentage: 10-12% of media cost	4%	\$380.88	
Hispanic-Owned			
African American-Owned			
Milwaukee Times \$380.88			

Item 1: Advertising Expenditures for Milwaukee Public TV
Detail page for January Estimate

	Eichenbaum/A	Associates A
EICHENBAUM / ASSOCIATES	Milwaukee Public	: TV Media
219 North Milwaukee Street		
Milwaukee, WI 53202		
P: 414.225.0011 / F: 414.225.0022		
January, 2013 Estimate		
Advertising Objectives:		
Specific Programming		
Media Budget:		\$8,000.00
Online		
Out-of-Home		
Around the Corner	\$3,000.00	
Print		
Radio		
Around the Corner	\$5,000.00	
Direct Mail		
Target Minority Owned Media Percentage: 10-12% of media cost	0%	
Hispanic-Owned		
Maintenant American Comment		
African American-Owned		

Item 1: Advertising Expenditures for Milwaukee Public TV
Monthly Actual

						Eichenbaum/I	Associates  a	
Milwauke	ee Public T	elevision N	<u>ledia</u>					
EICHENB <i>A</i>	AUM / ASSOC	CIATES						
219 North M	/lilwaukee Stre	eet				MINORITY S	SPENDING F	REPORTS
Milwaukee,	WI 53202					FY2012: Ju	ly 2012 - Jur	ne 2013
	.0011 / F: 414	225 0022					unts by month	
AS OF 12.4.	2012							
		TOTAL ME	DIA SPENDI	NG (ALL TAR	RGETS)			
					·	Placed directly through	Total Media	
Month	Radio	TV	Print	Outdoor	Online	MPTV	Placements	
July	\$2,855.73	\$0.00	\$358.67	\$0.00	\$0.00	\$0.00	\$3,214.40	
August	\$0.00	\$0.00	\$0.00	\$0.00	\$0.00	\$1,650.00	\$1,650.00	
September	\$9,003.95	\$0.00	\$1,455.62	\$0.00	\$0.00	\$0.00	\$10,459.57	
October	\$0.00	\$0.00	\$0.00	\$0.00	\$0.00	\$600.00	\$600.00	
November December	\$4,794.28	\$0.00	\$1,455.62	\$14,691.18	\$0.00	\$0.00	\$20,941.08	
January February								
March								
April								
May								
···∽j								
June								

Item 2: Advertising Expenditures for MATC

#### Background Information

Advertising and publicity expenditures are coordinated through an advertising/media firm. The advertising firm was selected through a formal request for proposal process. The actual placement of the advertising is then treated as sole source procurement. The advertising agency manages production and media placement. College media expenses are herewith submitted to the Finance, Personnel and Operations Committee for review and for presentation to the Board.

College media purchases were executed through Advertising, Eichenbaum & Associates, Milwaukee, WI, which receives a commission for placements made. MATC advertising and publicity services placed in November 2012 plus estimates for December 2012 and January 2013 are listed below and in the attachments.

November 2012	Advertising expenditures Minority Media percent was 24%	\$45,335.74
December 2012	Advertising estimate Minority Media percent target is 10-12%	\$29,154.58
January 2013	Advertising estimate Minority Media percent target is 10-12%	\$40,985.03

Item 2: Advertising Expenditures for MATC
Detail page for November Actual

	Eichenbaum/Associates		
		a	
Milwaukee Area Technical College Media			
EICHENBAUM / ASSOCIATES			
219 North Milwaukee Street			
Milwaukee, WI 53202			
P: 414.225.0011 / F: 414.225.0022			
November, 2012 Actual			
Advertising Objectives: Open House & Branding			
Open house & Branding			
Media Budget:		\$45,335.74	
Online			
Out-of-Home			
Digital Boards: Open House	\$5,550.00		
Mayfair Mall	\$1,295.00		
Southridge Mall	\$2,909.68		
Marcus North Shore Theatre	\$1,121.42		
Print			
The Milwaukee Times	\$1,523.52		
Milwaukee Community Journal	\$1,142.66		
El Conquistador	\$770.04		
Spanish Journal	\$1,305.88		
Radio			
Open House	\$8,951.28		
Television			
Flight #1	\$20,766.26		
Target Minority Media Percentage: 10-12% of media cost	24%		
E/A - Production & Marketing Services	\$40,685.00		
Total Expenditure:	\$86,020.74		

Item 2: Advertising Expenditures for MATC
Detail page for December Estimate

		Eichenbaum/Associates
Milwaukee Area Technical College Media		E
EICHENBAUM / ASSOCIATES		
219 North Milwaukee Street		
Milwaukee, WI 53202		
P: 414.225.0011 / F: 414.225.0022		
December, 2012 Estimate		
Advertising Objectives:		
Branding		
Media Budget:		\$29,154.58
Online		
Out-of-Home		
Mayfair Mall	\$2,590.00	
Southridge Mall	\$5,819.32	
Marcus North Shore Theatre	\$2,242.84	
Print		
The Milwaukee Times	\$761.76	
Milwaukee Community Journal	\$571.33	
El Conquistador	\$1,026.72	
Spanish Journal	\$652.94	
Business Journal	\$2,655.29	
Radio		
Television		
Flight #1	\$12,834.38	
Target Minority Media Percentage: 10-12% of media cost	11%	
E/A - Production & Marketing Services	\$0	
Total Estimated Expenditure:	\$29,154.58	
i Jiai Ediinatea Expenditure.	Ψ±0,104.00	

Item 2: Advertising Expenditures for MATC
Detail page for January Estimate

	Eichenb	aum/Associates
Milwaukoo Aroo Toobaical Callege Madia		$\mathbb{E}^{a}$
Milwaukee Area Technical College Media		
EICHENBAUM / ASSOCIATES		
219 North Milwaukee Street Milwaukee, WI 53202		
P: 414.225.0011 / F: 414.225.0022		
1.414.225.001171.414.225.0022		
January, 2013 Estimate		
Advertising Objectives:		
Branding		
<u></u>		
Media Budget:		\$40,985.03
Out-of-Home		
Mayfair Mall	\$1,295.00	
Southridge Mall	\$2,909.66	
Marcus North Shore Theatre	\$1,121.42	
Print		
El Conquistador	\$513.36	
Community Journal	\$1,142.66	
Milwaukee Times	\$1,523.52	
Spanish Journal	\$979.41	
Radio		
Television		
Flight #2	\$31,500.00	
Target Minority Media Percentage: 10-12% of media cost	10%	
E/A - Production & Marketing Services	\$0.00	
Total Estimated Expenditure:	\$40,985.03	
i otal Estimated Experientale.	ψ . σ,σσσ.σσ	

Item 2: Advertising Expenditures for MATC
Monthly Actual

<u>Milwauke</u>	ee Area Tec	chnical Col	lege Med	ia		Eichenbaum/	Associates  A	
EICHENBA	NUM / ASSOCI	ATES						
	filwaukee Stree	_				MINORITY	SPENDING I	REPORT
Milwaukee,						FY2013: July 2012 - June 2013		
	0011 / F: 414.2	225 0022					unts by month	
AS OF 12/5/2	2012	TOTAL ME	DIA SPENDI	NG (ALL TAR	RGETS)			
Month	Radio	TV	Print	Outdoor	Online	Placed directly through MATC	Total Media Placements	
July	\$0.00	\$0.00	\$0.00	\$0.00	\$0.00	\$0.00	\$0.00	
August	\$0.00	\$0.00	\$2,655.29	\$0.00	\$0.00	\$0.00		
September	\$0.00	\$0.00	\$2,002.31	\$0.00	\$0.00	\$0.00	\$2,002.31	
October	\$0.00	\$0.00	\$0.00	\$0.00	\$0.00	\$0.00		
November	\$8,951.28	\$20,766.26	\$4,742.10	\$10,876.10	\$0.00	\$0.00	\$45,335.74	
December								
January								
January February								
December January February March								
January February March April								
January February March								
January February March April	\$8,951.28	\$20,766.26	\$9,399.70	\$10,876.10	\$0.00		\$47,338.05	

Item 3: Three Defibrillator Systems (Change order)

#### Background:

The Technical and Applied Sciences program received approval in November 2012 to purchase three (3) defibrillator systems to complement the existing defibrillator units owned by MATC. During the FPO/Board approval process a new series was released by the vendor. Faculty and the Advisory Committee recommend MATC purchase the new series. This is a Sole Source procurement by brand for consistency purpose and Zoll Medical Group is the manufacturer and sole distributor of this system. The City of Milwaukee also utilizes this brand.

Zoll Medical Group: \$79,745.82. (Approved by FPO/Board Nov. 2012 at \$53,698.20)

Positive action by the Board on this item will authorize the issuance of a purchase order to Zoll Medical Group, of Chelmsford, MA.

Part IV: CONSTRUCTION

Item 1: RENOVATION AND REMODELING

**Downtown Main Campus-Remodeling Specified Areas** 

#### **Background Information**

Previously, the Board approved lists of renovation and remodeling capital projects for various budget years. The projects and funding plans have also been approved as part of the respective fiscal year budget approvals. The subject project deals with Downtown Main Campus Remodeling Specified Areas.

Projects included in this Bid Package;

# 2013347 - Printing Services Minor Alterations Rooms M139-M145

# 2013313.02 - M6 Fitness Room

# 2012274.03 - MPTV Corridor Access to C-Building

# 2013313.03 - C-Building 4th Floor East Corridor Flooring Improvements

The contract recommended for approval below is for a single prime contract that pertains to the general construction for the previously mentioned areas on the Downtown Campus.

Bid documents for the aforementioned work were prepared in accordance with Board policies and State regulations, and advertisements were placed in the Daily Reporter, the Milwaukee Courier and the Spanish Journal. The bids were opened on November 29th, 2012 with the following results of the Base Bid:

#### REMODELING SPECIFIED AREAS & RELATED WORK (Comprehensive Single Prime)

Absolute Construction Enterprises, Inc.	\$289,000.00*
Allcon, LLC.	\$333,700.00
Burkhart Construction Corp.	\$338,105.00
Creative Business Interiors	\$411,689.00
Creative Constructors LLC	\$309,900.00
Triad Construction Inc.	\$306,377.00
Wm. Sackerson Construction Company Inc.	\$340,000.00

Proposals were evaluated, and the low qualified bid, as indicated by the asterisk, has met specifications. There were no challenges to the bid document or the manner in which the successful bidder was selected.

Positive action by the Board on this item will authorize the issuance of a contract in the amount shown to the firm indicated by the asterisk.

## Resolution in Support of City of Milwaukee Ordinance File No. 120737

#### **Background**

On September 25, 2012, a proposed ordinance, File No. 120737, was introduced by Alderwoman Milele Coggs. The ordinance would prohibit any direct financial assistance from the City of Milwaukee for any for-profit institution of higher education, or for any developer of a project that would include selling or leasing real estate to a for-profit institution of higher education, unless the college could show that it is in compliance with all U.S. Department of Education regulations pertaining to program integrity, which are listed in 34 CFR 600. The proposed ordinance has been referred to the Zoning, Neighborhoods & Development Committee. The Task Force Committee members voted unanimously to recommend Board support for this proposed ordinance.

#### Resolution

WHEREAS, MATC as a non-profit institution of higher education has a legitimate interest in ensuring that taxpayer dollars are used to advance the interests of educational institutions which are in compliance with the Department of Education regulations and are serving the students' and all taxpayers' best interests.

THEREFORE, BE IT RESOLVED, that the MATC Board of Directors hereby supports the proposed City of Milwaukee Ordinance File No. 120737 which would prohibit any direct financial assistance from the City of Milwaukee for any for-profit institution of higher education, or for any developer of a project that would include selling or leasing real estate to a for-profit institution of higher education, unless the college could show that it is in compliance with all U.S. Department of Education regulations pertaining to program integrity, which are listed in 34 CFR 600.



## LEGISLATIVE RESEARCH CENTER

powered by Legistar inSite\*\*

For Assistance

Sign In

Common Council Home

Legislation

Calendar

Common Council

**Boards and Commissions** 

Boards and Commission Members

🖸 Share 📲 😭 🔟 ... 🖾 RSS 🕪 Alerts

Details

Reports

File #:

120737 Version: 1 ▼

Type:

Ordinance

Status:

In Committee

File created:

9/25/2012

In control: Final action:

ZONING, NEIGHBORHOODS & DEVELOPMENT COMMITTEE

On agenda:

Effective date:

Title:

A substitute ordinance relating to the provision of city financial assistance to for-profit institutions of higher education or to developers of projects that include for-profit institutions of higher education.

Sponsors:

ALD. COGGS, ALD. ZIELINSKI

History (2)

Text

NI ....

Number 120737

Version SUBSTITUTE 1

Reference

Sponsor

ALD. COGGS AND ZIELINSKI

Title

A substitute ordinance relating to the provision of city financial assistance to for-profit institutions of higher education or to developers of projects that include for-profit institutions of higher education.

Sections

304-97 cr

Analysis

This ordinance provides that no city direct financial assistance shall be provided to any for-profit institution of higher education, including any for-profit college, university or institute, or to any developer of a project that will include selling or leasing real estate to a for-profit institution of higher education, unless the following criteria are met:

- 1. For a for-profit institution of higher education seeking city financial assistance, the institution shall provide documentation demonstrating that it is in compliance with all U.S. department of education regulations pertaining to program integrity, 34 CFR 600.
- 2. For a developer seeking city financial assistance for a project that will include selling or leasing real estate to a for-profit institution of higher education, the developer shall provide documentation demonstrating that the institution is in compliance with all U.S. department of education regulations pertaining to program integrity, 34 CFR 600.

Whereas, According to the U.S. Department of Education, between 2000 and 2008, the number of students enrolled in for-profit nearly tripled, to 1.8 million; and

Whereas, Low-income and first-generation college students who have little familiarity with the college admission and financial aid processes and are often unaware of the opportunities available to them at public technical schools and universities are disproportionately represented in the student bodies of for-profit colleges; and

Whereas, For-profit colleges often prey on this low-income, first-generation population by promising quick degrees or certificates and high-paying jobs in return for enrolling at high tuition rates financed by high-interest loans; and

Whereas, According to Arnold Mitchem, president of the Council for Opportunity in Education, students enrolled in for-profit institutions may be faced with one or more of the following scenarios:

- 1. The school holds out the lure of high-paying jobs in a particular field of work, but either no such jobs exist or they require education or experience beyond what the school has provided.
- 2. Students enroll in a program for which they do not have the necessary skills and soon drop out; they are left with no degree or certificate but still have a large student loan to pay off.

- 3. Students enroll at the for-profit institution assuming that their credits are transferable to a public or other non-profit college or technical school, but later find out that they are not.
- 4. The education students receive at for-profit colleges ultimately does not provide a significant or real boost to their earnings.

; and

Whereas, For-profit colleges, taking advantage of a loophole in a federal law that caps the proportion of revenue a college can derive from federal student aid at 90% (the loophole allows tuition paid under the GI Bill to be counted as non-governmental revenue), target young veterans in particular, as evidenced by the fact that in 2009, the top 6 - and 8 of the top 10 -- colleges with the most veterans enrolled were for-profit colleges (U. S. Veterans Affairs Department); and

Whereas, According to *Business Week*, at Kaplan University, one of the most popular for-profit colleges, only 30% of 2-year students and 33% of 4-year students graduate; and

Whereas, Graduates of for-profit colleges also report receiving low incomes and little assistance from those institutions in finding employment in their fields of study; and

Whereas, The U.S. Department of Education is concerned about the record amount of student loan debt carried by college students and graduates, as well as the possibility that the programs of study offered by for-profit colleges may not lead to measurable positive outcomes and, therefore, devalue postsecondary education credentials through oversupply; and

Whereas, The City of Milwaukee has also witnessed a proliferation of for-profit colleges at the local level; and

Whereas, The Common Council finds that it is the best of the City of Milwaukee, its taxpayers and its residents -- particularly low-income, first-generation college students targeted by for-profit colleges - to ensure that no City financial assistance is provided to for-profit colleges, or to development projects that include for-profit colleges, unless those institutions can demonstrate compliance with the U.S. Department of Education's regulations pertaining to educational program integrity, 34 CFR 600; now, therefore

The Mayor and Common Council of the City of Milwaukee do ordain as follows:

Part 1. Section 304-97 of the code is created to read:

- **304-97.** City Financial Assistance to For-Profit Institutions of Higher Education. 1. DEFINITION. In this section, "direct financial assistance" means the value of below-market land sales, any direct subsidies to developers or city expenditures for private improvements targeted specifically to a project. It includes the value of tax increment financing and below-market-rate loans provided by the city.
- 2. LIMITATION ON ASSISTANCE. No city direct financial assistance shall be provided to any for-profit institution of higher education, including any for-profit college, university or institute, or to any developer of a project that will include selling or leasing real estate to a for-profit institution of higher education, unless the following criteria are met:
- a. For a for-profit institution of higher education seeking city financial assistance, the institution shall provide documentation demonstrating that it is in compliance with all U.S. department of education regulations pertaining to program integrity, 34 CFR 600.
- b. For a developer seeking city financial assistance for a project that will include selling or leasing real estate to a for-profit institution of higher education, the developer shall provide documentation demonstrating that the institution is in compliance with all U.S. department of education regulations pertaining to program integrity, 34 CFR 600. LRB

APPROVED AS TO FORM

1 . 1 . C . D . C . D
Legislative Reference Bureau
Date:
Attorney
IT IS OUR OPINION THAT THE ORDINANCE
IS LEGAL AND ENFORCEABLE
Office of the City Attorney
Date:
Requestor

### Milwaukee Area Technical College (MATC) Legislative Advocacy Plan for 2013-14

#### LOCAL GOVERNMENT (Milwaukee County and City of Milwaukee)

#### Milwaukee County

#### Issues

- Support compatible development on the 6<sup>th</sup> and State Street site adjacent to downtown campus.
- Support compatible development of Park East Freeway property near campus.
- Seek workforce-training partnerships with developers and builders who purchase property near all campuses.
- Seek to retain and secure additional parking adjacent to downtown campus.
- Support continuation of Milwaukee County bus system and route structure that adequately serves MATC students and staff.
- Engage in BMO Bradley Center redevelopment discussions, with focus on ensuring a positive outcome for Milwaukee taxpayers and MATC stakeholders.

#### **Key Contacts/Officials**

- County Executive Chris Abele
- Chief of Staff, Amber Moreen
- Deputy Chief of Staff, John Zapfel
- County Board Chair Marina Dimitrijevic
- County Board Chief of Staff Kelly Bablitch
- County Board Members from campus areas
- Other County Supervisors

#### City of Milwaukee

#### **Issues**

- Support compatible development of Park East Freeway property near campus.
- Monitor street and traffic regulations and pedestrian safety on streets surrounding the downtown campus.
- Support parking facilities and parking opportunities near downtown campus.

- Continue to work with City of Milwaukee Treasurer and other officials regarding MATC tax and benefit information appearing on City tax statements.
- Support continued funding for the Milwaukee Area Workforce Investment Board (MAWIB) to enhance partnerships with MATC.
- Engage in BMO Bradley Center redevelopment discussions, with focus on ensuring a positive outcome for Milwaukee taxpayers and MATC stakeholders.
- Support enactment of ordinances, such as File # 120737, which would prohibit City financial assistance to for-profit institutions of higher education, or to developers of projects that include for-profit institutions of higher education.

#### **Key Contacts/Officials**

- Mayor Tom Barrett
- Mayor's Chief of Staff, Pat Curley
- Department of Administration Director, Sharon Robinson
- Commissioner of the Department of City Development (DCD), Rocky Marcoux
- City Council President Willie Hines
- City Council Member (Alderman) from downtown campus area, Robert Baumann
- Other Aldermen
- Chief Executive Officer of MAWIB, Donald Sykes

#### STATE GOVERNMENT

#### **Issues**

- Work with the Governor and legislators on the Biennial (2013-15) state budget, with emphasis on increase in General Revenue (GR) funding for Technical Colleges and additional resources for workforce training.
- Continued advocacy and communication with local business leaders who partner
  with MATC and can advocate for additional workforce training resources to the
  Governor and other key legislators.
- Seek to increase the capital expenditure limit in s. 38.15(1), Wis. Stats. from \$1.5 million to \$3 million so that the Technical Colleges can operate more efficiently and save taxpayer resources.
- Seek to secure adequate state funding ("sum sufficient funding") to assist the Technical Colleges in remitting 100% of tuition and fees for our military veterans and their dependents.
- Protect and secure exit and entrance ramps on I-94 which serve the City of West Allis and our West Allis campus as I-94 redevelopment plans are made at DOT.
- Advocate simplifying the transferability of MATC and other Tech College credits to UW System schools to reduce costs for our students and all taxpayers.
- Advocate for equitable state funding for Public Television service areas in the state.

 Advocate stricter state regulation of for-profit colleges and limits on their access to student loan programs which reduce the resources for students attending nonprofit institutions.

#### **Key Contacts/Officials**

- Governor Scott Walker
- Governor's Chief of Staff, Eric Schutt
- Assistant Chief of Staff Rich Zipperer
- Senate Majority Leader, Sen. Scott Fitzgerald
- Speaker of the Assembly, Rep. Robin Vos
- Joint Finance Committee members from the college's service area, Sen. Alberta Darling, Sen. Mary Lazick, (others to be named).
- Other Senators and Assemblymen from the college's service area
- Legislators chairing the Colleges and Universities Committees in the Senate and Assembly
- WTCS staff
- Paul Gabriel, WTC District Boards Association

#### FEDERAL GOVERNMENT

#### **Issues**

- Work to increase funding and maximum award limits for Pell Grants.
- Advocate for additional funding for Community Colleges and workforce training.
- Coordinate grant-writing/advocacy program, utilizing the services and endorsements of the College's Members of Congress (Rep. Moore, Rep. Ryan, Rep. Sensenbrenner and Rep. Petri) and U.S. Senators (Baldwin and Johnson)
- Support continued federal funding for Public Broadcasting stations.
- Advocate for stricter federal regulation of for-profit colleges that seek to have their students eligible for federal student financial aid.

#### **Key Contacts/Officials**

- Senator Tammy Baldwin
- Senator Ron Johnson
- U. S. Rep. Gwen Moore
- U. S. Rep. Paul Ryan
- U. S. Rep. Jim Sensenbrenner
- U. S. Rep. Tom Petri

#### **ATTACHMENT ESIR - 2**

### Resolution to Approve Concept Review For Program Titled Truck Driving (30-458-1)

#### **Background Information:**

MATC Academic Administration has had discussion with interested political leaders and employers to look at a Truck Driving program to be offered in the MATC District.

Internal meetings have taken place with Diesel faculty as there maybe some commonalities between programs. MATC staff has met with WCTC, Dean of T& I Mike Schiels and instructors, to share our intent to pursue this program offering. In the meeting discussion WCTC share with us some opportunities as well as the challenges of this type of program. However, WCTC expressed no concerns with MATC developing and offering the Truck Driving program. There are many employers and a number of jobs going unfilled in this industry.

There has been a conversation with the Fox Valley, Dean on the Curriculum information for the training. MATC's, TAS Dean has had conversation with the State Consultant for Transportation Sandra Schmit as the college's intent to develop the Truck Driver training program.

### Resolution

BE IT RESOLVED, that the District Board of the Milwaukee Area Technical College submit a request to the Wisconsin Technical College System for consideration and approval of the Concept Review of the **Truck Driving (30-458-1)** program.

12/11/2012

## EDUCATIONAL SERVICES MANUAL November 2012

#### 4.10.3.7 OCCUPATIONAL PROGRAM PROCEDURES

CONCEPT REVIEW/PROGRAM APPROVAL District Request (TC-OCCCRPA-1A)

Wisconsin Technical College System

For Applied Associate Degree (Code 10), Technical Diploma (Codes 30, 31, and 32), and Apprenticeship (Code 50).

Distri	ict: Milwaukee	<u>12/6/2012</u> Date:
	ram Title: Truck Driving	
	gram Aid Code and Number: 30-45	58-1
	strict Contact Person:_ <u>Becky Alsup-Ki</u> mary Education Director:_ <u>Sandra Sch</u>	mit Phone :(414) 570-4421 mit Phone :(608)266-1599
	r <u>Program Approval Stage</u> :	
. 01	Date of State Board Concept Review	Approval Date :
CON	CEPT REVIEW CRITERIA and SIGNA	TURE
a.	Proposed Aid Code and Proposed	ogram Number : <u>30-458-1</u>
b.	Proposed Program Title :Truck Dri	ving
C.	<ul><li>Safety in handling local and lo</li><li>Understand basic maintenance</li></ul>	Truck Driver diploma will focus on the following: ng distance over the road trucks e of systems that operate the trucks ed on the Department of Transportation Standards License
	entry level positions as local or over the to move goods safely from terminals a Long term drivers can become Indep Students will attain CLASS A or B CD	th the safe driving skills to work in the Trucking Industry, in the road drivers. The program will prepare students as drivers and warehouses to factories and stores and other locations. Dendent owner operators of their trucks as their business. The license, as part of the training. Space can be provided at space with the Diesel program and the driving track with the cohort group.
d.	Occupational Area to be Served (occu ({SOC} Code) : 51-3032 Truck Di	upational title and Standard Occupational Classification rivers, Heavy and Tractor-Trailer
e.	Mean Starting Hourly Salary: Departn \$19.83, State Median: \$18.85	nent of Labor: National Median - \$18.24, Industry Median:

f. Source of Single Source Request (If applicable): N/A
g. Analysis of how this program supports employment demand: (attach)
h. Documentation of member participation and outcomes of the Ad Hoc group (attach)

## EDUCATIONAL SERVICES MANUAL November 2012

#### 4.10.3.8 OCCUPATIONAL PROGRAM PROCEDURES

Summary of initial discussions with other WTCS districts offering a similar or same program (attach)
Expected State Board "Program Approval" meeting date: 3/19/2013 (If not the meeting

j. k.	immediately following the Concept Review meeting, attack Documentation of District Board Approval of the Concept Rev	n narrative)
X	Notification of districts with the same or similar program has b	een completed.
Sig	ned:President or Instructional Services Administrator	_ Date

#### G. Analysis of how this program supports employment demand

The demand for truck drivers will continually increase due to retirement and turnover. The current drivers are age 55 or older. In May of 2011, a statement from an article titled *Employers Desperate to Fill Truck Driving Jobs* stated "Employment opportunities will increase as the US companies expect to add 115,000 jobs per year through 2016" according to an industry spokesman. Truck drivers will account for a 43% increase of expected growth in logistics jobs with fewer workers trained to fill the positions.

#### **Analysis of Labor Market and Employment Trends**

The needs analysis was based on data collected from Economic Modeling Specialists International, Job Centers of Wisconsin, and information received from the Trucking Consortium in partnership with the Department of Workforce Development, Wisconsin Economic Development Corporation and WTCS.

The trucking industry is consistently struggling with a shortage of qualified truck drivers. Nationwide this industry fluctuates based on the economic conditions however, the need for qualified truck drivers remains high in Wisconsin. The typical CDL program contains about 160 hours of instruction. The student then takes the CDL test from a third party administrator. Newly licensed truck drivers continue their learning (referred to as, driver finishing), while being paired with a more experienced driver thus prolonging the period of training and being allowed to drive independently. This lengthy learning process exacerbates the issue of qualifying more new solo truck drivers.

The Department of Workforce Development in conjunction with The Trucking Consortium provided documentation to explain the state and growth of the trucking industry including the projected workforce needs. The report stressed the shortage of skilled workers in both the diesel technician and truck driver career areas. Of importance is the reasoning for the increased need to train qualified truck drivers, that primarily being, increased demand for freight carrying services and the aging workforce. The trucking industry has predicted that 8,000-10,000 drivers will be needed annually. The Trucking Consortium recognizes there are obstacles in growing the industry with lack of trained commercial drivers being one of them. They further identified three primary objectives to grow this career choice: increasing the visibility of trucking as a career, increasing training capacity, and identifying funding to offset the high costs of training.

#### **Curriculum State and Training Capacity**

Currently there are three technical colleges Waukesha County Technical College, Chippewa and Fox Valley, offering truck driver curriculum to about 350 drivers per year with job placement being 79% within six months of graduation. Private training is also available at many of the trucking companies however the cost of training is not attainable by much of the general population. With the one to two year curriculum, many times students do not complete the entire degreed program due to them "jobbing out" (hired while still attending school). Many schools (both public and private), have long wait lists thereby impeding the amount of qualified truck drivers ready for driver finishing. Annual average salary is \$33,617 with salary approximating \$39,000 within the MATC Counties.

EMSI data was collected and provided the following information:

- MATC counties show a 3.3% decline however this may be skewed based on the aging workforce
  - Note: this estimate may be increased by the number of drivers close to retirement age, of this employee group 57% are between the age of 45 to over 65 years old
- Regional average earning per job to be \$52,880 in 2012
- 450 current job openings

#### Job Centers of Wisconsin

- Regional trends show a 6.4% increase in jobs
  - o 2008 estimated employment of 2,330 with projections of 2,480 in 2018

Wisconsin Workforce Information, Bureau of Labor Statistics Programs

- Employment estimates for Heavy and Tractor-Trailer Truck Drivers
  - o 2008 50,170
  - o 2018 53,610
  - o Job openings due to growth and replacement − 1,240

#### H. Documentation of member participation and outcomes of the Ad Hoc group

Discussions for the truck driver curriculum were presented at Airport Gateway Business Association. Attendees agree that there is a great need for this type of program within the region.

The truck driving curriculum was also discussed at the Automotive Technology Advisory Committee, on October 4, 2012. The Committee also voiced its support for the program. See highlighted portion of attached minutes.

### **AUTOMOTIVE TECHNOLOGY**

## **Advisory Committee Meeting Minutes**

Meeting Date:	04 October 2012	Time:	3:05 p.m.
Location	Mequon Campus	Room:	A202
Facilitators:	Becky Alsup/Jon Lebese	Minute Taker:	Beny Azcueta

Members Present	Company Represented
Gary Beier	Foundation of WATDA
Rob Benicke	Uptown Motorcars
Mike Coisman	Ford Motor Company
Rick Elliot	Ford Motor Company
Jon Lebese	Amato Automotive
David Moss	Miller Motor Sales
Brandon Shimizu	American Honda Motor Company

Members Absent/Excused	Company Represented
Rachel Falkowski	Hiller Ford
Bruce Kolz	David Hobbs Honda
Tom Lally	Rosen Nissan
Jim Lausten	Russ Darrow Honda
Greg Lecher	Russ Darrow Honda
Pete Loberg	Schlossman's Honda City
Winston Morgan	American Honda Motor Company
John Nemke	Schmit Ford

MATC Representatives Present	Position/Title
Becky Alsup	Associate Dean
Beny Azcueta	Administrative
Julie Klug	Counselor
Maynard McKillen	Student
Sue Munger	Counselor
Barb Pinkowsky	Administrative
Scott Scheife	Auto Instructional Chair
Bob Schultz	ASSET Instructor
David Schwid	CAP/CART/PACT Instructor
Tim Stankey	CAP/CART/PACT Instructor
De' Angelo Tatum	Student

Guest	Company Represented
Trevor Bahr	Chrysler

### A. Call to Order/Introduction/Roll Call

**Discussion:** Meeting was called to order at: 3:05 p.m. by Chair J. Lebese. Members were welcomed, introductions made. Becky Alsup was delighted to be back and very excited to hear all the suggestions of the members.

Action items:	Person responsible:	Deadline:
None.		



B. Determination of Quorun	n/Approval of Previous M	inutes			
<b>Discussion:</b> A quorum was declared by the Chair. Then on motion made by Jon Lebese as seconded by Gary Beir, minutes of the 23 February 2012 meeting was unanimously approved.					
Action items:	Action items: Person responsible: Deadline:				
Approval 23 February 2012 Minutes.	Committee				
C. Old Busi	ness				
Item 1: Advisory Membership Review					
<b>Discussion:</b> Becky Alsup briefly advised the body to Membership including the format for the minutes and Uptown Motorcars and Winston Morgan of American Ho	d agenda. Then she recognized	Rob Benicke of			
Action items:	Person responsible:	Deadline:			
None.					
Item 2: Program Progress/Enrollment Repo	rts				
<b>Discussion:</b> Julie Klug reported that 16 students had applied for Spring 2013 semester - 10 met program requirements and are on waitlist; 6 are conditionally admitted and may start conditional classes in Spring. From the Fall 2012 semester, there were 50 applicants who were conditionally admitted. Out of the 50, 25 are taking classes that will move them to the waitlist if they earn a "C" or better. Julie Klug expected an increase in volume of applicants as current high school seniors are starting to apply.					
Scott Scheife reported that he has 7 students (ASSET)	in his 2 <sup>nd</sup> year class.				
Dave Schwid has 13 students (CART) in his 1 <sup>st</sup> year cla	iss, 5 of whom Chrysler and the re	est Honda.			
For his 2 <sup>nd</sup> year class, Tim Stankey has 3 students for Nissan, Firestone and other dealers). He further stated	Chrysler, 3 for Honda and 3 for that 19 students will start 19 Octo	others (including ber 2012.			
Bob Schultz has 16 students but 8 are still undecided b	ecause they have not found a dea	aler sponsorship.			
Action items: None.	Person responsible:	Deadline:			
There.	<u> </u>				
Item 3: Curriculum Status and Review/ Cou	rse Outcome Summary (C	OS)			
<b>Discussion:</b> During the last meeting, the body agreed to wait for the submission of Scott Scheife Course Outcome Summary to have a comprehensive review of the auto curriculum status. Scott was ready this time to finally and extensively present the three (3) Course Outcome Summaries (COS) namely $-$ ( $\underline{a}$ .) Automotive Fundamentals; ( $\underline{b}$ .) Electrical Systems and Power Accessories ( $\underline{c}$ .) Heating and Air Conditioning. Long discussion ensued. Becky Alsup requested the members if they can submit their comments in 2 weeks after complete details of these said COS would be e-mailed to them.					
Action items:	Person responsible:	Deadline:			
Members will undertake to review in 2 weeks.	Scott Scheife	2 weeks			

### Item 4: NATEF 2.5 Year Review

## MILWAUKEE AREA Technical College

**Discussion:** Scott Scheife gave the body a preview of NATEF (National Automotive Technicians Education Foundation) and its impact on MATC to improve the quality of automotive technician training programs. The Course Outcome Summaries (COS) previously discussed would, according to Scott Scheife, support NATEF accreditation of automotive programs. NATEF is the educational partner of ASE (National Institute for Automotive Service Excellence), a non-profit organization by the automotive industry to improve the quality of vehicle repair and service through the voluntary testing and certification of automotive repair technicians.

or automotive repair teerinicians.			
Action items:	Person responsible:	Deadline:	
None.			
Item 5: Quality Review Process (QRP)			
<b>Discussion:</b> Becky Alsup and Scott Scheife explained mainly has a "work plan" in placed. So far, there was no		ear program and	
Action items:	Person responsible:	Deadline:	
None.			
Item 6: Student Outcome Assessment (SO	4)		
Discussion: No discussion was held on this item. It will	be addressed at the Spring mee	ting.	
Action items:	Person responsible:	Deadline:	
None.			
Item 7: Technical Skills Attainment (TSA)			
<b>Discussion:</b> Becky Alsup and Scott Scheife both explained to the body that the Technical Skills Attainment (TSA) was actually doing the skill and at the end, taking the testing. Test would be conducted not by the instructor. TSA has relevance on NATEF on the accreditation for technician training programs in order to improve the quality of training offered at secondary and post-secondary, public and proprietary schools.			
Advisory Committee members voiced their support for having skill standards and complimented the College for working to implement this initiative.			
Action items:	Person responsible:	Deadline:	
None.			
Item 8: Capital Equipment (FY 2013)			
<b>Discussion:</b> Scott Scheife informed the body that everything needed by the department was delivered. They have now a 6 new ATEC board electrical, 2 heating pulsating transmission line and cooler flushers, 2 additional MTS vibration analyzers and improved store containers.			
Action items:	Person responsible:	Deadline:	
None.			
D. New Business			

#### Item 1: Operating Budget and Capital Equipment for FY 2014

## MILWAUKEE AREA **Technical College**

**Discussion:** Scott Scheife informed the body that the VCMs were older and a new version that is replacing the older style. In relation to safety issues, he explained the need to acquire an exhaust system. From MONOXIVENT, there were mainly 2 types – one manually operated and the other electric operated. Scott Scheife preferred the manual. Prices ranged from - Spring Retractable Hose Reel 28" drum width \$1,700; Spring Retractable Hose Reel 32" drum width \$1,900; Motor Operated Hose Reel \$2,999.00. Scott explained that we need to look into carbon monoxide and combustible gas detectors for the shops and attached classrooms as a safety issue.

Action items:	Person responsible:	Deadline:
None.		

#### E. Announcements and Meeting Arrangements

#### **Discussions:**

On the DOL Green Jobs Initiative Grant, Becky Alsup advised the body that this was nationally funded intended to increase the number of individuals completing training programs who receive industry-recognized credentials and to increase the number of individuals completing training programs for employment in green jobs. DOL intends to fund national and statewide organizations with local affiliates with existing career training programs to provide technical and basic skills training that lead to green job opportunities like MATC. Gary Beier commented that the unique partnership between industry and education in Wisconsin was one of the primary reasons that we are one of only two cities to be awarded this grant.

Next, Becky Alsup announced the need to have students to be paid as tutors in or out classes in order to enhance the auto industry. Rick Elliot added that they have encouraged their employees/staffs to do this and had given them extra points.

Becky Alsup also announced that MATC hopes to enter into a Cooperative Agreement with Waukesha County Technical College to have a short term programs of 6-10 weeks for the issuance of Commercial Driver's License (CDL). There has been a demand at the job market for commercial truck drivers. Rick Elliot however commented that for one to have a CDL, the person must have a perfect driving record. The Committee voiced its support of this undertaking.

Gary Beier also announced good news about the Pulaski High's AYES program receiving two new electric cars for their training lab. This is the first known high school program of this kind in the nation. Also, Wisconsin's AYES program ranks in the top ten nationally for its 2012 summer interns program that created over 40 part time learning positions this year.

On other matters, student De' Angelo Tatum asked the body a question on why it was taking brake courses longer to finish than engine courses. Scott Scheife explained the reasons. Long discussion ensued. Becky Alsup appreciated the concern and requested everyone to give their inputs on Scott Scheife three (3) Course Outcome Summaries (COS) to make the auto program more responsive to the job market.

Action items:	Person responsible:	Deadline:

F. Next Meeti	ng Date		
<b>Discussion:</b> On motion duly seconded, the body approved that the next meeting will be on 07 March 2013 at 3:00 p.m.			
Action items:	Person responsible:	Deadline:	
Approval next meeting.	Committee		

C	Adjournment	
G.	Aujourninent	

# MILWAUKEE AREA Technical College

Discussion: Meeting adjourned at 4:30 p.m.			
Action items:	Person responsible:	Deadline:	

## I. Summary of initial discussions with other WTCS districts offering a similar or same program

MATC staff has met with WCTC, Dean of T& I Mike Schiels and instructors, to share our intent to pursue this program offering. In the meeting discussion WCTC share with us some opportunities as well as the challenges of this type of program. However, WCTC expressed no concerns with MATC developing and offering the Truck Driving program. There are many employers and a number of jobs going unfilled in this industry.

There has been a conversation with the Fox Valley, Dean on the Curriculum information for the training. MATC's, TAS Dean has had conversation with the State Consultant for Transportation Sandra Schmit as the college's intent to develop the Truck Driver training program.

## EDUCATIONAL SERVICES MANUAL November 2012

## 4.10.3.9 OCCUPATIONAL PROGRAM PROCEDURES

□ <u>CONCEPT REVIEW</u>		
□ <u>PROGRAM APPROVAL</u>	Wisconsin Colleg	Technical e System
System Office Response (TC-OCCCRPA-1B	3)	
Date Received: Pro	ogram Number:	
Program Title:		
District:		
Date Routed:		
Check One:  Associate Degree (Code 10)  Apprenticeship (Code 50)  Primary Education Director Recommendation  Comments:	_ Technical Diploma (Code 31) Technical Diploma (Code 32) n: Approve Disapprove	
Signed: Primary Education Director	Date:	
Associate Vice President	Date:	

Upon approval of Concept Review, district may continue with Program Approval. Upon Program Approval, District may submit electronic course files.

#### **Attachment FPO - 6**

### MEMORANDUM OF UNDERSTANDING BETWEEN MILWAUKEE AREA TECHNICAL COLLEGE AND THE MILWAUKEE AREA TECHNICAL COLLEGE FOUNDATION, INC.

This agreement is made between Milwaukee Area Technical College ("MATC" or "the College" and the Milwaukee Area Technical College Foundation, Inc. ("the Foundation"). Both parties are collectively referred to as "the Parties."

#### **RECITALS**

Whereas, the Foundation was organized and incorporated for the purpose of raising and managing private resources that support the mission and priorities of the College, provide educational opportunities for students of the College, and enhance institutional excellence;

Whereas, the Foundation is an established non-profit, public charity pursuant to Section 501(c)(3) of the Code;

Whereas, the College is a postsecondary educational institution created pursuant to Chapter 38 of the Wisconsin Statutes;

Whereas, the Foundation Board of Directors is responsible for the control and management of all assets of the Foundation, including the prudent management of all gifts consistent with donor intent; and

Whereas, working together, the Parties have developed informal practices and procedures that have assisted greatly in achieving their respective goals and objectives. The Parties desire to formalize their relationship through a written agreement that expresses agreed upon standards of operations and to preserve the privacy and independent status of the Foundation;

NOW, THEREFORE, the College and the Foundation make the following agreements:

### I. Foundation's Commitment to the College

1. Exempt Status. The Foundation shall conduct its activities in such a manner as to maintain its exempt status under Section 501 (c)(3) of the Code.

2. <u>Fundraising</u>. The Foundation shall conduct fund-raising on behalf of and for the benefit of the College, and shall endeavor to increase the levels of private support for the mission and priorities of the College. The Foundation, in consultation with the president of the College, is responsible for planning and executing a comprehensive fund-raising and donor-acquisition program in support of the College's mission and consistent with the College's long range, strategic facilities and master plans. College representatives will coordinate fund-raising, including major gifts solicitation, with the Foundation.

In particular, the College will coordinate its fundraising activities on behalf of Milwaukee Public Television (MPTV) with the Foundation, so as not to interfere with or disrupt the fundraising activities of the Foundation or MPTV. The Foundation and MPTV development staff, employees of the College, will coordinate requests for major gifts and underwriting from corporate sponsors.

- 3. <u>Disbursements</u>. The Foundation's responsibilities shall include management and disbursement of assets received, held by or entrusted to the Foundation, in support of the College and in accordance with this Agreement. Support of the College shall include, but not be limited to, providing scholarships for students and providing funds for educational activities and programs. The Foundation will administer and disburse scholarship funds, distinct from Financial Aid which is administered by the College. The Foundation may also support the College's mission and vision through property and capital acquisition and development, as appropriate.
- 4. <u>Asset Management</u>. The Foundation Board of Directors is responsible for the control, investment and management of all assets of the Foundation, including the prudent management of all gifts in a manner consistent with donor intent. All Foundation assets will be managed, invested and expended consistent with donor intent, the Uniform Prudent Management of Institutional Funds Act ("UPMIFA") and Section 501(c)(3) of the Code.
- 5. <u>Bylaws/Articles</u>. The Foundation has established and will maintain Bylaws and Articles of Incorporation governing the operation of the Foundation.

The Foundation will provide the president of the College with an advance copy of amendments or additions to the Foundation's Articles of Incorporation or Bylaws. Governance of the Foundation shall be the responsibility of the Foundation's Board of Directors.

- 6. Operations. The Foundation Board of Directors is responsible for the performance and oversight of all aspects of the Foundation's operations. Such performance and oversight is guided by the Foundation's Bylaws and the Foundation's fiduciary responsibilities, including expectations of individual Board members.
- 7. Governance. The Board of Directors of the Foundation will be appointed/selected or elected in a manner consistent with the Foundation's Bylaws. The Foundation's Board of Directors is independent from the College and shall make all decisions regarding the business and affairs of the Foundation to ensure consistency with the Foundation's articles of incorporation and by-laws. Due to the shared interests of the College and the Foundation, the College president and a member of the College's Board of Directors shall serve as members of the Foundation's Board of Directors. The authority and privileges of the College president and board member shall be as set forth in the Foundation's by-laws.
- 8. <u>Nondisparagement</u>. The Foundation agrees to refrain from any conduct, practice, business or activity that would harm the College's reputation or be inconsistent with the College's mission. The Foundation agrees that all of its promotional and advertising material shall clearly and conspicuously disclose that donations are being provided to the Foundation as distinct from the College.
- 9. Expense Reimbursement. In consideration for the services provided by the College to facilitate operations of the Foundation, as described in this Agreement, the Foundation shall pay to the College an annual fee to reimburse the College for some or all of the operational expenses related to the Foundation. The amount of such fee shall be calculated and approved by the Foundation based upon several factors including, but not limited to: a) the Foundation's ability to pay; b) the fair market value of College-owned

- property utilized by the Foundation, including office space, furniture, equipment, and utilities, as estimated by the College's business office; and c) the fair market value of administrative and other professional services provided by the College to the Foundation.
- 10. Accounting. The Foundation shall retain a separate and independent accountant paid by the Foundation and that is not a member of the College staff. Foundation funds shall be kept separate from College funds. No institutional funds, assets, or liabilities may be transferred directly or indirectly to the other without the approval of each Party. The Parties acknowledge that authority to initiate and approve the transfer of funds shall reside with the Executive Director of the Foundation and the Vice President of Finance of the College, consistent with each Party's policies and practices.
- 11. External Audit. The Foundation shall utilize a firm of certified public accountants to perform a separate external audit of the Foundation's books, records and accounts. Such external auditing services may be provided to the Foundation by the independent audit firm that provides services to the College at the expense of the College. Copies of final audit reports, including the financial statements, opinion letter, management letter, internal control letter and other documents prepared by such auditor shall be furnished to the College's District Board. The College and Foundation shall separately prepare annual financial statements in accordance with the Government Accountability Standards Board (GASB) and the Financial Accounting Standards Board (FASB).
- 12. <u>Donations</u>. The Foundation shall accept and acknowledge receipt of donations, including in-kind donations. All donations, including in-kind donations, offered to and approved for acceptance by the College will be received by the Foundation and transferred to the College, as appropriate, unless donor restrictions prevent such transfer.
- 13. <u>MPTV</u>. The Foundation shall establish and maintain a designated restricted fund specifically for the benefit of Milwaukee Public Television (MPTV). Donations designated for MPTV, including pledges to support MPTV, will

be maintained in a separate fund and administered pursuant to the endowment agreement between MPTV and the Foundation.

# II. The College's Commitment to the Foundation

- 14. <u>Board Membership</u>. Consistent with the Foundation's by-laws, the College president shall serve as a member of the Foundation's Board of Directors. The president of the College and other employees of the College, as appropriate, shall share with the Foundation the College's strategic plans, institutional priorities, projects and resource requirements so that the Foundation may represent the direction and needs of the College to donor prospects and do its best to align its programming and fund-raising campaigns with the objectives of the College. A member of the College's District Board of Directors shall also serve as a member of the Foundation's Board of Directors.
- 15. <u>Cooperation</u>. The College values the Foundation's unique ability to carry out a variety of community related activities that advance the mission and vision of the College. The College, including its District Board, acknowledges the independent status of the Foundation and the Foundation acknowledges and accepts the independent and separate nature of the College. Each party agrees to cooperate with the other in the advancement and support of the College's programs, and to coordinate fundraising activities. College representatives will coordinate all fund-raising initiatives, particularly major gift solicitations, with the Foundation.
- 16. Conflict of Interest. Because the College is the Foundation's sole beneficiary and the College's well-being is the sole mission of the Foundation, conflicts of interest are not expected to occur between college officials and the Foundation. In the rare and unusual circumstance of an apparent or real conflict of interest, the Parties agree to engage the services of a mutually agreed upon independent mediator to resolve any dispute.
- 17. <u>Support</u>. In consideration for the continuing benefit the College has derived and continues to receive from the Foundation's fund-raising, fiduciary and other services, the College shall provide to the Foundation the various

financial and in-kind support described below. The College reserves the right in its sole discretion to terminate or modify any or all of the following items if it is determined by the District Board that termination or modification is in the best interests of the College:

- a. Executive Director. The College shall appoint an Executive Director to serve as a nonvoting member of the Foundation's Board of Directors. The Parties agree that the Executive Director shall serve as the chief executive officer of the Foundation and have general charge and control of the business and affairs of the Foundation. The Executive Director shall report to the president of the College, and his/her performance shall be evaluated annually by the College president, in consultation with the Foundation's Executive Committee, as appropriate. The College president shall be responsible for directing the employment of the Executive Director, including the authority to hire, fire or discipline the Executive Director. The College president agrees to promptly inform and consult with the Foundation's Executive Committee prior to making any significant changes with respect to the employment of the Executive Director, including decisions with respect to hiring and firing.
- b. Foundation Staff. The College may assign such other employee(s) of College, on whom the Parties mutually agree, to perform work for the Foundation and support its purpose, and who shall work at the direction and under the control of the Executive Director. The College president may also make College staff available on an intermittent or periodic basis to assist the Foundation in specific fund-raising activities, as needed.
- c. Office Space. The College shall furnish and maintain in good condition for use by the Foundation such offices, furniture and equipment for the use of the Foundation as the College in its discretion determines to be appropriate and in the best interests of the College.
- d. Services. The College shall provide such telephone, internet, computer, copying, utility and printing services for use by the Foundation as the College may in its discretion determine to be appropriate and in the best

- interests of the College. The terms of use of such services shall be established by the College.
- e. Records. The College shall provide the Foundation with access to data and records reasonably necessary to support the Foundation's purposes, including, but not limited to, the names and contract information for students, alumni and current and retired faculty and staff. The Parties agree that to the extent the Foundation gains access to confidential information protected by the Family and Educational Rights and Privacy Act (FERPA) that the Foundation is acting as a school official on behalf of the College, and/or based upon consent of the individual. The Parties agree that they will comply with all requirements of FERPA to protect against disclosure and redisclosure of protected information.
- f. Payroll/Benefit Administration. The College, not the Foundation, shall be responsible for withholding, reporting, depositing and/or payment of all employment taxes associated with employee(s) the College assigns to support the Foundation's activities; maintaining worker's compensation and complying with all other applicable federal, state and local laws and regulations governing such employment. As noted in paragraph 9 above, the Foundation may reimburse the College for certain expenses, including the services of the Executive Director and staff.
- g. Use of Logo. The Foundation shall be entitled to use the name of the College, logo, and other marks that identify it as a Foundation whose mission is to support the College, provided the Foundation act in accordance with the terms and conditions of this Agreement and its Bylaws.

#### III. Indemnification and Insurance

18. <u>Indemnification of College</u>. The Foundation agrees to indemnify, defend, save and hold harmless the College, as well as its directors, officers, employees and agents, against any and all claims, damages, liabilities and court awards including costs, expenses, and attorneys' fees incurred as a result of any act or omission by the Foundation, or its directors, employees,

- agents, subcontractors or assignees, relating to the provisions of this Agreement.
- 19. <u>Indemnification of Foundation</u>. The College agrees to indemnify, defend, save and hold harmless the Foundation, as well as its Board of Directors, officers, employees and agents, against any and all claims, damages, liabilities and court awards including costs, expenses, and attorneys' fees incurred as a result of any act or omission by the College, or its employees, agents, subcontractors, or assignees, relating to provisions of this Agreement.
- 20.<u>Insurance</u>. The Parties agree that they shall each maintain comprehensive general liability insurance, directors and officers insurance and other insurance coverage as may be necessary or appropriate for liabilities which may arise in connection with their operations, in amounts acceptable to each party. Evidence of insurance coverage will be reasonably provided to the other party upon request. Each party agrees to name the other party as an additional insured.

# IV. Independence

- 21. <u>Separation of Liabilities</u>. The Parties acknowledge and agree that the College and the Foundation are independent entities and neither will be liable for the other's contracts, torts, or other actions or omissions, or those of the other's directors, officers, employees or agents. The Parties shall not make any contract or representation, nor incur any liability or obligation whatsoever, on behalf of or in the name of the other Party.
- 22. Non-Assumption. Neither Party shall, by entering into this Agreement, assume or become liable for any of the existing or future obligations, liabilities, debts directly or indirectly attributable to the other Party.
- 23. Fund Separation. College funds shall be maintained separately and segregated from Foundation funds. Foundation funds shall be managed and controlled by the Foundation's Board of Directors. College funds shall be controlled by the District Board, in accordance with Chapter 38 of the Wisconsin Statutes.

#### V. Term

- 24. <u>Term.</u> The term of this Agreement shall commence on the date on which it has been executed by both Parties and shall be effective for a period of one (1) year. Thereafter, unless terminated by the Parties, this Agreement shall automatically renew for successive one-year periods, on the same terms and conditions, unless modified by the Parties in writing. The Parties agree to periodically review the terms of this Agreement biannually, or at the time of any change in the employment of the College President. If either Party believes that the Agreement should be amended, the Party shall give written notice to the other Party of such belief and the Parties shall work cooperatively to discuss amending this Agreement. Either Party may, upon ninety (90) days written notice, terminate this Agreement. This Agreement is terminable without cause.
- 25. <u>Return of Property</u>. In the event either Party terminates this Agreement, the Foundation, College and any employees assigned by the College to perform services under this Agreement shall promptly return any tangible or intangible property in their possession, custody or control to the owner thereof, and cooperate in transitioning the executive director functions to one or more person(s) identified by the Foundation.
- 26. <u>Termination</u>. In the event the Foundation ceases to exist, all assets and monies and items of value received by or held by the Foundation for the benefit of the College or any of its constituent parts shall immediately be transferred to the College or a designee consistent with federal and state laws, and consistent with such restrictions as may have been imposed by donors.

#### VI. Miscellaneous

- 27. Entire Agreement. This Agreement constitutes the entire agreement between the Parties with respect to this subject matter, and supercedes any and all written or oral agreements relating to this subject matter.
- 28. <u>Dispute Resolution</u>. In the event of any dispute between the College and the Foundation as to their relationship or any of the terms or conditions of this

Agreement, notice of such dispute shall be given to the District Board and the Board of Directors of the Foundation. Following such notice, the president of the College and the Chairperson of the Board of Directors of the Foundation will meet and attempt to resolve the dispute. If they are unsuccessful, the Parties will attempt non-binding mediation to resolve their dispute, with the costs of such mediation shared equally by the Foundation and the College. In the event that mediation is unsuccessful, the Parties retain their respective rights to pursue resolution through any other forum.

- 29. <u>Governing Law</u>. This Agreement shall be governed by the laws of the State of Wisconsin.
- 30. Notices. Any and all notices, demands and communications provided for in this Agreement shall be given in writing and shall be deemed given to a Party when mailed to such Party by regular or certified mail. Notice to the Foundation should be provided to the Chairperson of the Board of Directors for the Foundation. Notice to the College is to be provided to the College president.
- 31. Non-Waiver. Inaction or failure to demand performance of any term of this Agreement shall not be deemed a waiver of the rights of either Party under this Agreement.
- 32. <u>Authority</u>. The Parties represent that each has the authority to execute this Agreement, to enter into the transactions contemplated by this Agreement and to perform its obligations under this Agreement.
- 33. <u>Assignment</u>. This Agreement shall be binding upon, and shall inure to the benefit of the Parties hereto and their respective permitted successors and assigns. Neither Party shall assign any of the duties, rights or obligations of this Agreement without the written consent of the other Party.
- 34. <u>Severability</u>. If, for any reason, any provision of this Agreement is held invalid, such invalidity shall not affect any other provision of this Agreement not held invalid, and every other provision hereof shall remain in full force and effect. If any provision of this Agreement shall be held invalid

in part, then the rest of such provision, together with all other provisions of this Agreement, shall continue in full force and effect.

- 35. <u>Headings</u>. Paragraph headings in this Agreement are for convenience only and shall not be relied upon in construing the intent of the Parties to this Agreement.
- 36. Counterparts. This Agreement may be executed in counterpart originals, each of which when duly executed and delivered shall be deemed original and both of which taken together shall constitute one and the same Agreement.

In witness whereof, the undersigned Parties, through their authorized representative have executed this Agreement.

Milwaukee Area Technical College
By:
Its: President
Date:
Milwaukee Area Technical College
By:
Its: Chairperson of the District Board
Date:
Milwaukee Area Technical College Foundation, Inc.
By:
Its: President
Date:

#### **Attachment FPO - 7**

# MILWAUKEE AREA TECHNICAL COLLEGE BUDGET VARIANCE REPORT FIVE (5) MONTHS ENDED NOVEMBER 30, 2012

### **CAPITAL EXPENDITURES**

# FY2012-13 CAPITAL EXPENDITURES AS OF NOVEMBER 30, 2012

	Revised Budget	1				
Construction	18,287,995	1,488,429	\$	16,799,566		
Equipment	20,384,039	7,638,271	\$	12,745,768		
	38,672,034	9,126,700	\$	29,545,334		

Construction projects appear to be behind scheduled spending using a monthly average basic of \$1.5 million. An inquiry will be conducted of project statues. Equipment spending appears to be on track.

#### OPERATING FUND

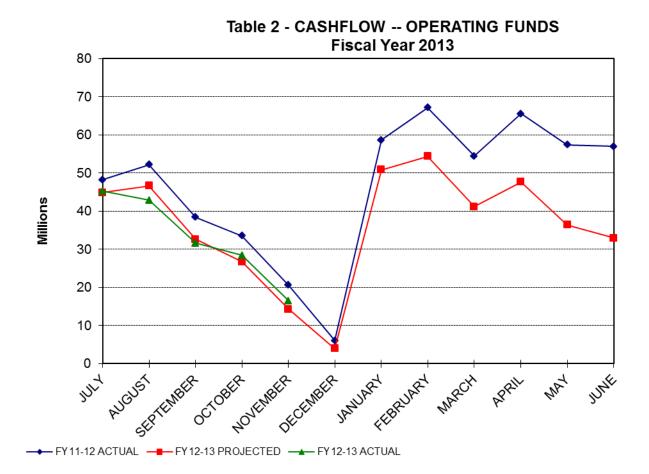
Five months into the new fiscal year there is less than \$500,000 variance between the annual forecast performed by the Business Office using monthly actual and the revised annual budget. Both project 18% ending balance at June 30, 2013.

TABLE 1 – GENERAL FUND SUMMARY AS OF November 30, 2012									
	Revised Forecast	Year-to-Date Revised Budget	Variance						
Revenue	171,845,433	172,251,200	(\$ 405,767)						
Salary	116,980,,938	116,215,579	765,359						
Fringe Benefits	47,348,969	47,827,337	(478,368)						
Operating Expense	17,252,876	18,432,336	(1,179,460)						
Operating Results	(9,737,350)	(10,224,052)	\$486,702						
Transfer to Enterprise Fund									
Total Gen. Fund Results	(9,737,350)	(10,224,052)	\$486,702						
July 1, 2012 Reserve	40,512,724	40,512,724							
Transfer to Enterprise Fund									
Projected June 30, 2013 Reserve	30,775,374	30,288,742							
Reserve Percentage	17.91%	17.58%							

Vacant position savings as of November 30, 2012 is \$ 1,208,825, compared to a target of \$ 3.2 million. We are less than \$ 125,000 off the five month target of \$ 1,333,000.

# GENERAL FUND CASH FLOW MANAGEMENT AS OF NOVEMBER 30, 2012

The GF actual cash postion is \$ 16.52M compared to a budget of \$ 14.25M. See Table 2 below. The green dot represents the actual balance at November 30, 2012.



		CURRENT MONTH	1		YEAR-TO-DATE	r		DIFFE	RENCE	DIFFE	RENCE	
OPERATING RESULTS	PRIOR	THIS	THIS	PRIOR	THIS	THIS	TOTAL	CURRENT	Y-T-D		Y-T-D BUDGET	
NOVEMBER	YEAR	YEAR	YEAR	YEAR	YEAR	YEAR	YEAR	то	то	Y-T-D	то	
FY 2012 - 2013	ACTUAL	BUDGET	ACTUAL	ACTUAL	BUDGET	ACTUAL	FORECAST	BUDGET	BUDGET	BUDGET	FORECAST	
REVENUE												
Tax Levy	951	499	191	3,945	2,240	12,191	98,998,208	(308)	9,951	98,988,257	9,951	
State Aid	1,278,059	3,252,044	2,966,030	11,246,896	13,247,377	13,262,060	18,324,373	(296,014)	14,683	18,609,690	(285,317)	
State Aid Prior Year Adjustment	0	0	0	0	0	0	0	0	0	0	0	
Federal Aid	0	0	385,600	413,687	410,000	385,600	895,915	385,600	(24,400)	517,315	378,600	
Student Fees and Tuition	288,874	290,891	1,095,917	26,222,487	26,687,994	27,076,034	48,923,747	805,026	388,040	49,095,702	(171,955)	
Other	413,059	447,319	257,901	1,969,808	1,685,240	1,542,170	4,703,191	(189,418)	(143,070)	5,040,236	(337,045)	
TOTAL REVENUE	1,980,943	3,990,753	4,705,640	39,856,823	42,032,851	42,278,055	171,845,433	714,887	245,204	172,251,200	(405,767)	
EXPENDITURES				Į į						0		
SALARIES										0		
Instructors	6,656,915	6,834,952	6,588,726	23,520,441	24,827,909	23,735,148	57,324,643	(246,226)	(1,092,761)	58,575,937	(1,251,294)	
Technical	1,389,419	1,503,925	1,412,556	6,664,911	7,438,175	6,822,235	17,136,534	(91,369)	(615,940)	17,757,303	(620,769)	
Ciencal	600,138	748,736	667,213	3,068,899	3,710,935	3,333,293	8,479,690	(81,523)	(377.642)	8,856,921	(377.231)	
Service/Maintenance	501,618	606,375	533,606	2,454,663	2.929,088	2,722,357	6,796,634	(72.769)	(206.731)	7.003,357	(206,723)	
Administrative	731,300	762,893	742,859	3,768,354	3,779,785	3,731,833	8,957,398	(20,034)	(47,952)	9,016,012	(58,614)	
Adjunct Instructors	2,290,502	2,003,728	2,290,401	7,961.990	7,966,465	7,800,973	18,549,907	286,673	(165,492)	18,765,294	(215,387)	
PT Staff/Other	255,331	313,929	292,298	1,174,700	1,296,471	1,118,469	2,859,064	(21,631)	(178.002)	3,046,440	(187,376)	
Student Salaries	27,609	43,023	23,700	96,858	176,388	104,672	362,796	(19.323)	(71,716)	434,518	(71,722)	
Reduce Ed Asst & NR to 43 wks	0	0	0	0	0	0	0	0	0	0	0	
Position Vacancy	0	0	0	0	0	0	0	0	0	0	0	
Position Reduction	0	0	0	0	0	0	0	0	0	(3,200,000)	3,200,000	
Position Additions	0	0	0	0	0	0	0	0	0	0	a	
Cepitalization & Transfers	(250,654)	(350,281)	(168.566)	(873,997)	(1.350.388)	(795,935)	(3,485,729)	181,715	554,453	(4.040.203)	554,474	
TOTAL SALARIES	12,202,178	12,467,280	12,382,793	47,836,819	50,774,828	48,573,045	116,980,938	(84,487)	(2,201.783)	116,215,579	765,359	
										0		
FRINGE BENEFITS										0		
Health & Dental Insurance	3,412,419	3,269,067	3,679,189	13,643,647	13,234,156	12,820,191	26,757,154	410,122	(413,965)	27,198,862	(441,708)	
Life Insurance	19,765	21,509	22,833	91,332	93,259	91,678	255,106	1,324	(1,581)	256,667	(1.561)	
Retirement	1,186,791	1,270,958	1,280,513	4,759,037	5,309,999	4,913,930	12,241,344	9,555	(396,069)	12,655,300	(413.956)	
LTD insurance	37,533	42,960	46,320	188,390	215,471	193,170	469,116	3,360	(22.301)	491,449	(22,333)	
Fice Tax	769,347	797,354	788,302	3,233,800	3,410,165	3,589,089	8,651,406	(9.052)	178,924	8,484,859	166,547	
Position Additions/Reductions - Fringe	0	0	0	0	0	0	0	0	0	0	0	
Misc.	(71.317)	0	(65,439)	(234,246)	0	(233,593)	(1.025,157)	(65,439)	(233,593)	(1.259,800)	234,643	
TOTAL FRINGE BENEFITS	5,354,538	5,401,848	5,751,717	21,681,960	22,263,050	21,374,466	47,348,969	349,869	(888.584)	47,827,337	(478.368)	

MILWAUKEE AREA TECHNICAL COLLEGE													
		CURRENT MONT	4		YEAR-TO-DATE			DIFFE	RENCE	DIFFE	DIFFERENCE		
OPERATING RESULTS (PAGE 2) NOVEMBER FY 2012 - 2013	PRIOR YEAR	THIS YEAR	THIS YEAR	PRIOR YEAR	THIS YEAR	THIS YEAR	TOTAL YEAR	CURRENT TO	Y-T-D TO	Y-T-D	Y-T-D TO		
FT 2012 - 2013	ACTUAL	BUDGET	ACTUAL	ACTUAL	BUDGET	ACTUAL	FORECAST	BUDGET	BUDGET	BUDGET	FORECAST		
OTHER EXPENSE				Ì									
Supplies - Non-Instructional	240.763	297,138	364,028	1,845,396	2,079,404	1,544,752	3,889,763	66,890	(534,652)	4,536,942	(647,179		
Supplies -instructional	96,550	93,761	88,381	637,194	693,728	561,457	966,502	(5,380	(132,271)	1,096,684	(130, 182		
Faculty Credentials	(3.657)	(2,876)	450	82,277	122,720	58,124	108,199	3,326	(64.596)	172,796	(64,597		
Bad Debt Expense	166,908	166,600	166,608	833,575	833,200	833,333	2,000,133	8	133	2,000,000	133		
Travel	12,418	15,410	10,574	30,083	47,137	46,939	143,817	(4,836	(198)	142,464	1,353		
Public Information	1,962	2,224	1,475	261,004	276,867	255,362	317,979	(749	1 1	333,077	(15,098		
Building Repairs	11,900	28,803	6,617	94,834	323,694	57,086	238,032	(22.186	(266,608)	294,639	(56,607		
Equipment Repair	23,458	31,777	34,359	479,636	545,392	430,809	699,447	2,582	(114.583)	811,512	(112.065		
Rental Expense	47,795	38,939	10,165	1,326,871	1,716,254	1,272,020	1,640,247	(28,774	(444,234)	1,704,480	(64,233		
Jithties .	240,012	223,600	155,138	1,153,587	1,031,030	1,062,301	3,018,918	(68,462	1 1	2,987,648	31,270		
Felephone	19,779	26,837	45,436	259,455	134,217	212,600	400,551	18,599	78,383	322,172	78,379		
Contracted Services	143,931	333,681	38,468	1,410,998	1,382,706	878,610	1,550,639	(295,213	1 1	1,768,898	(218.259		
nsurance	16,561	14,123	(54.400)	1,377,633	1.530,170	1,281,155	1,419,333	(68.523	1 1	1,668,335	(249,002		
nitiatives	0	0	0	0	0	0	0	0	0	0	0		
.egal Services	1,223	17,511	138,544	374,730	470,112	476,735	859,316	121,033	6.623	592,689	266,627		
TOTAL OTHER EXPENSE	1,019,602	1,287,528	1,005,842	10,167,274	11,186,631	8,971,283	17,252,876	(281,686	(2.215,348)	18,432,336	(1.179,460)		
								0	1	6			
OTAL EXPENSE	18,576,318	19,156,656	19,140,353	79,686,053	84,224,509	78,918,794	181,582,783	(16,303)	(5,305,715)	182,475,252	(892,469)		
								0	0	0	71.27.22		
REVENUE OVER (UNDER) EXPENSES	(16.595.375)	(15,165,903)	(14,434,714)	(39,829,230)	(42,191.658)	(36,640,739)	(9.737.350)	731,189	5,550,919	(10,224 (052)	486,702		
Seginning Balance for Operations	43,356,605	40,512,792	40,512,792	43,356,605	40,512,794	40,512,794	40,512,724	0	0	40,512,794	0		
Revenue Over (Under) Expenses	(16,595,375)	(15,165,903)	(14,434,714)	(39.829,230)	(42,191,658)	(36,640,739)	(9.737.350)	731,189	5,550,919	(10,224,052)	486,702		
Other Sources (Uses)	0	0	0	0	. 0	0	0	0	0	0	0		
ise - Transfer to Enterprise Fund	(828,028)	0	0	(602.138)	0	0	0	0	0	0	C		
Ending Balance for Operations	25,933,202	25,346,889	26,078,078	2,925,237	(1,678.864)	3,872,055	30,775,374	731,189	5,550,919	30,288,742	486,702		
4 OF REVENUE							17.91%		1				

	***************************************	MILV	VAUKEE	AREA TE	CHNIC	AL COL	LEGE	<del></del>			
	CURRENT MONTH				YEAR-TO-DATE			GROWT	H RATE %	DIFFE	RENCE
ENTERPRISE FUNDS NOVEMBER FY 2012 - 2013	PRIOR YEAR ACTUAL	THIS YEAR BUDGET	THIS YEAR ACTUAL	PRIOR YEAR ACTUAL	THIS YEAR BUDGET	THIS YEAR ACTUAL	TOTAL YEAR FORECAST	CURRENT TO PRIOR YEAR	Y-T-D TO PRIOR YEAR	CURRENT TO BUDGET	Y-T-D TO BUDGET
BOOK STORES											DOUGLI
TOTAL REVENUE	39,953	56,924	25,143	5,328,572	5,501,715	5,284,873	10,202,528	-37.1%	-0.8%	(31,781)	(216,84)
TOTAL EXPENSE	137,750	308,325	79,479	4,806,855	5,045,610	4.595,327	9,179,048	-42.3%	-4.4%	(228,846)	(450,28)
REVENUE OVER (UNDER) EXPENSES	(97,797)	(251.401)	(54,337)	521,717	456,105	689,546	1,023,480	-44.4%	32.2%	197,064	233,44
FOOD SERVICE - OAK CREEK											
TOTAL REVENUE	0	0	0	0	0	0	0	N/A	N/A	0	
TOTAL EXPENSE	0	0	0	0	0	0	0	N/A	N/A	0	(
REVENUE OVER (UNDER) EXPENSES	0	0	0	0	0	0	0	N/A	. N/A	0	(
FOOD SERVICE											
TOTAL REVENUE	207,312	122,257	190,400	803,936	670,140	723,409	1,959,149	-8.2%	-10.0%	68,143	53,269
TOTAL EXPENSE	321,008	260,852	227,014	1,160,895	1,115,827	1,031,732	2,982,629	-29.3%	-11.1%	(33,838)	(84.09)
REVENUE OVER (UNDER) EXPENSES	(113,696)	(138,595)	(36,614)	(356,959)	(445,687)	(308.323)	(1.023,480)	-67.8%	-13.6%	101,981	137,364
CHILD CARE											
OPERATING REVENUE	7,329	7,582	107,126	377,230	400,099	367,902	1,652,546	1361.7%	-2.5%	99,544	(32,19
TASK FORCE REVENUE	0	0	0	0	O	0	0	N/A	N/A	0	(
TOTAL REVENUE	7.329	7,582	107,126	377,230	400,099	367,902	1,652,546	1361.7%	-2.5%	99,544	(32 197
TOTAL EXPENSE	174,217	157,412	190,012	717,290	764,627	804,386	1,652,547	9.1%	12.1%	32,600	39,759
REVENUE OVER (UNDER) EXPENSES	(166,888)	(149,830)	(82.887)	(340,060)	(364.528)	(436.483)	0	-50.3%	28.4%	66,943	(71,956
MEC CENTERS TOTAL REVENUE	20.000	00.004	07.000	100.010							
TOTAL EXPENSE	28,068	26,691	27,382	139,343	132,510	142,292	468,093	-2.4%	2.1%	691	9,782
REVENUE OVER (UNDER) EXPENSES	22.714 5,354	35,507 (8,816)	51,619 (24,237)	140,010 (667)	187,051 (54.541)	204,952 (62,660)	516.883 (48,790)	127.3% -552.7%	46.4% 9294.3%	16,112 (15,421)	17,901 (8,115
ENTERPRISE MANAGEMENT											
TOTAL REVENUE	0	o	0	0	o	0	0	N/A	N/A	0	(
TOTAL EXPENSE	0	o	0	o	0	0	0	N/A	N/A	ا م	(
REVENUE OVER (UNDER) EXPENSES	0	0	0	0	0	0	0	N/A	N/A	0	(
TELEVISION											***************************************
TOTAL REVENUE	33,567	16,660	68,546	2,836,796	3,418,615	5,643,768	20,677,414	104.2%	98.9%	51,886	2,224,953
TOTAL EXPENSE	552,373	678,532	927,848	3,214,994	3,700,482	7,396,787	20,677,414	68.0%	130.1%	249,316	3,696,305
REVENUE OVER (UNDER) EXPENSES	(518,806)	(661,872)	(859.302)	(378,198)	(281.667)	(1.753.020)	20.017,414	65.6%	363.5%	(197,430)	(1,471,353
LESS: REDUCE TELEVISION RESERVE	0	0	o	0	0	0	0	N/A	N/A	(197,430)	(1,411)
		0	0	0	ō	0	0	N/A	N/A		,
NET REQUIREMENT FROM GERERAL FUND	(518.806)	(661,872)	(859,302)	(378,198)	(281,667)	(1.753.020)	0	65.6%	363.5%	(197,430)	(1,471,350
OTHER ENTERPRISE FUNOS											
TOTAL REVENUE	170,662	582,484	58,075	367,342	1,067,539	331,767	2,658.706	-66.0%	-9.7%	(524,409)	(735,772
TOTAL EXPENSE	106,857	328,602	26,151	415,313	999,103	298,013	2,658,705	-75.5%	-28.2%	(302,451)	(701.090
REVENUE OVER (UNDER) EXPENSES	63,805	253,882	31,923	(47,971)	68,436	33,753	0	-50.0%	-170.4%	(221,959)	(34,68
ENTERPRISE PROFIT/(LOSS)	(828,028)	(956,632)	(1,025,454)	(602.138)	(621,882)	(1,837,187)	(48,791)	23.8%	205.1%	(88,822)	(1,215,30

MILWAUK	EE AREA T	ECHNI	CAL CC	DLLEGE	
	C	URRENT MONT	н	% GROWTH	DIFFERENCE
RECEIVABLES	PRIOR	THIS	THIS	CURRENT	ACTUAL
NOVEMBER	YEAR	YEAR	YEAR	то	то
FY 2012 - 2013	ACTUAL	BUDGET	ACTUAL	PRIOR YEAR	BUDGET
DUE FROM STUDENTS	14,600,066	14,600,066	15,401,726	5.5%	801,660
DUE FROM AGENCY	1,193,956	1,193,956	574,900	-51.8%	-619.056
DUE FROM CONTRACTS	126,373	126,373	92.963	-26.4%	-33,409
DUE FROM AGENCY IN COLLECTION	-3,333	-3,333	-2,425	-27.2%	908
ACCOUNTS RECEIVABLE OTHER	112,660	112,660	116,634	3.5%	3,974
DUE FROM GRANTS	o	0	0	N/A	٥
DUE FROM MATCH FOUNDATION	40,000	40,000	-2,600	-106.5%	-42,600
TAX LEVY RECEIVABLE	-1	-1	96,870	-6774228.0%	96,871
INTEREST RECEIVABLE	0	0	0	N/A	0
TOTAL RECEIVALBE	16,069,720	16,069,720	16,278,068	1.3%	208,349
ALLOWANCE FOR DOUBTFUL ACCOUNTS	-7,861,943	-7,861,943	-6,764,908	-14.0%	1,097,035
GENERAL FUND RECEIVABLE	8,207,777	8,207,777	9,513,161	15.9%	1,305,384
TELEVISION RECEIVABLE FRIENDS 10/36	3,887	3,887	0	-100.0%	-3,887
TELEVISON RECEIVABLE OTHER	0	0	0	N/A	0
BOOKSTORE RECEIVABLE	0	0	0	N/A	o
FOOD SERVICE RECEIVABLE	o	0	0	N/A	o
MEC NORTH RECEIVABLE GROSS	0	0	0	N/A	0
ALLOW FOR DOUBTFUL MEC NORTH	o	0	0	N/A	0
NET MEC NORTH RECEIVABLE	o	0	0	N/A	0
MEC SOUTH RECEIVABLE GROSS	25,314	25,314	17,203	-32.0%	-8,110
ALLOW FOR DOUBTFUL MEC SOUTH	-6,790	-6,790	-8,058	18.7%	-1,268
NET MEC SOUTH RECEIVABLE	18,524	18,524	9,145	-50.6%	-9,379
ENTERPRISE FUND RECEIVABLE	22,411	22,411	9,145	-59.2%	-13,266
TOTAL ACCOUNT RECEIVABLE NET	8,230,188	8,230,188	9,522,306	15.7%	1,292,118

	С	URRENT MONT	Н	% GROWTH	DIFFERENCE
INVENTORY	PRIOR	THIS	THIS	CURRENT	ACTUAL
NOVEMBER	YEAR	YEAR	YEAR	то	то
FY 2012 - 2013	ACTUAL	BUDGET	ACTUAL	PRIOR YEAR	R BUDGET
BOOK STORE OAK CREEK	559,821	559,821	347,080	-38.0	(212,741)
BOOK STORE MEQUON	208,124	208,124	76,903	-63.09	(131,221)
BOOK STORE MILWAUKEE	634,376	634,376	579,880	-8.69	(54,496)
BOOK STORE WEST ALLIS	207,290	207,290	164,733	-20.5	(42,556)
FOOD SERVICE	0	0	0	N/	A 0
OTHER	0	0	0	N/	A 0
INVENTORY RESERVE	(100,000)	0	0	-100.0	% O
TOTAL INVENTORY	1,509,610	1,609,610	1,168,596	-22.6	(441,015)

# CAPITAL EXPENDITURES ACTUAL

### MILWAUKEE AREA TECHNICAL COLLEGE

ACTUAL	[		CURRENT				I		(			T			T		
FY 2012 - 2013	BUDGET	MODIFICATIONS	BUDGET	JULY	AUGUST	SEPTEMBER	OCTOBER	NOVEMBER	DECEMBER	JANUARY	FEBRUARY	MARCH	APRIL	MAY	JUNE	TOTAL YEAR	BUDGET REMAINING
BY LOCATION AND ACOUNT			.,														
OAK CREEK REMODLING	1,884,000	462,850	2,346,550	5.152	14,188	36,737	62,597	55,404	0	0	٥	0	0	0	٥	174,077	2.172,473
OAK CREEK EQUIPMENT	1,239,072	171,791	1,410,863	30	4,436	135,959	126,968	73.087	o o	0	0	0	0	0	0	340,480	1,070,383
TOTAL DAK CREEK	3,123,072	634,341	3,757,413	5,182	18,623	172,696	189,565	128,491	0	0	0	0	0	0	٥	514,557	3,242,856
			0														
MEQUON REMODELING	2,425,000	477,777	2,902,777	10,507	69,966	50,188	26,324	81,848	0	0	0	o	٥	0	0	238.830	2,883,947
MEQUON EQUIPMENT	1,472,016	262,321	1,734,337	0	45,232	234,020	75,002	45,465	0	0	0	0	a	0	0	399 720	1,334,617
TOTAL MEQUON	3,897,016	740,098	4,637,114	10.507	115,198	284,208	101,326	127,311	0	0	Q	٥	o o	0	c	638,550	3,996,564
			0													0	0
MILWAUKEE REMODELING	7,181,000		12,399,816	87,266	192,009	218,846	141,604	360,676	0	0	0	٥	٥	0	0	1,000,400	11,399,416
MILWAUKEE EQUIPMENT	24,739,355	(7.960,046)	16.759.310	603, 185	2,962,906	1,176,345	1,125,274	771,349	a	0	0	0	0	0	0	6.639,058	10,120,252
TOTAL MILWAUKEE	31.920,355	(2.761.229)	29,169,126	690,450	3,154,914	1,395,190	1,266,879	1,132,025	o o	0	0	0	0	0	G	7,639,458	21,519,668
WEST ALLIS REMODELING	510,000	128,862	638.852	21,174	7,626	23,597	5,879	16,847	O.	0	a	_	_	0		0	500 700
WEST ALLIS EQUIPMENT	369,605	119,924	479,529	21,174	9.742	99.383	65,034	84,854	0	0	٥	٥	,	0		75,122	563,730
TOTAL WEST ALLIS	869,606	248,776	1,118,381	21,174	17,369	122,980	70,913	101,701	0	0	,	٥	,		0	259,013	220,516
10122 11201 1220		240,110	1,110,301	£1,174	11,309	122,900	70,813	101,701	٠	v	·	١	١	U	"	334,136	784,245
TOTAL REMODELING	12,000,000	6,257,995	18,287.995	124,097	283,789	329,368	236,404	514,772	۱	0	0	ا	۰	n		1,488,429	16,799,566
TOTAL EQUIPMENT	27,810,048	(7.426,009)	20,384,039	603,216	3,022,315	1,645,706	1,392,279	974.756	0	0	0	ا ا	ů	0		7,638,271	12 745,768
TOTAL	39,810,048	(1,138,014)	38,672,034	727,313	3,306,104	1,975,074	1,628,683	1,489,528	0	Q	0	o	·	· · · · · · · · · · · · · · · · · · ·	i	9,126,700	29,545,334
BY DEPARTMENT										<del>-</del>						0,120,700	28,540,554
Capital Project Funds	12,000,000	6,286,387	18,286,387	124,097	283,789	329,368	236,404	514,772	0	٥	٥	0	٥	0	0	1,486,429	16,797,958
Building Reper	0	0	c	o	0	0	0	0	0	Q.	0	0	٥	0		0	0
Equipment-A/V	1,295,236	211,810	1,507,048	a	39,568	493,179	218,296	122,376	٥	0	٥	0	٥	0	اه	873,418	633,628
Equipment-V/P Acedemic Affeirs	45,350	1,111,380	1,156.730	6	0	0	0	0	0	0	0	o o	٥	0	0	0	1,156,730
Equipment-IT, Client Services	2,050,000	96,851	2,145,861	245,208	617,684	66,361	65,306	109,987	٥	e e	9	o	0	Q	0	1 104,546	1,041,305
Equipment-Business Office	16.030.048	(12,500-016)	3,530,032	142,542	1,100,000	C C	126,945	17,520	٥	0	0	0	٥	0	a	1,387,007	2,143,025
Equipment-PTV, Aidable	0	12.658	12,658	٥	0	0	0	G	o	٥	0	0	0	0	0	0	12,666
Equipment-Business/Graphic Art	1,143.276	319,274	1 462,560	0	18,570	28,234	88,752	109,459	0	0	0	0	٥	0	0	245 015	1,217,535
Equipment-T & I	2,352,850	164,520	2,517,370	30	75	10,190	187,107	167,730	0	0	0	0	0	0	0	366,132	2,152,238
Equipment-High School Services	43,472	5,500	48,972	0	0	0	0	0	٥	0	0	G	G.	0	0	٥	48,972
Equipment-Liberar Arts	256,694	7	258,701	0	4,500	21,392	9,439	11,618	٥	0	0	0	0	0	0	46,949	209,752
Equipment-Instructional Design	٥	Q	٥	O.	٥	0	٥	G	0	٥	0	٥	С	0	0	0	0
Equipment-Health	219,000	173,386/	145,614	٥	٥١	23,422	3 <del>9</del> ,177	57.049	0	٥	0	0	0	0	٥	119,647	25,967
Equipment-IT, Technical Svcs	2,380,000	1,456,344	3,816,344	154,869	1,120,178	446,637	408,177	185,199	0	٥	0	٥	٥	0	0	2,315,060	1,501,284
Equipment-Student Services	50,000	63,572	133,572	0	0	65,960	0	64,560	0	0	0	0	G	0	0	130,520	3,052
Equipment-Library	81,000	68,000	149,000	0	0	0	٥	3,872	0	0	0	0	0	e	c	3,872	145,128
Equipment-Marketing	0	4	4	0	0		0	_ 0	0	0	0	0	0	o	0	0	4
Equipment-Operations		33, 183	33,183	0	0	6,287	10,998	7,299	0	0	0	0	0	0	٥	24.583	8,600
Equipment-Telecesting	110,000 21,160	22,104 8,530	132,104	0	0	13,777	٥	٥	0	0	٥	٥	0	0	0	13,777	118,327
Equipment-Auxiliary Equipment-Construction Svcs	1,035,430	256,486	29,690 1,291,915	*	73,397	155.045	140.057	20,100	0	0	0	0	0	0	٥	0	29,690
Equipment-President's Office	1,000,400	200,400	6.294;310 A	52,568	73,397	156,948	143,957	39,190 n	0	0	0	0	٥	0	0	466,060	825,855
Equipment-Legel Office	٥	712,637	712,637	۵	18,643	2,105	20,704	0	0	0		C	0	0	0	0	0
Equipment-MEC	,	1 (2,00)		6	10,043	2,108	20,704	,	, l	١	0	0	0	0	0	41,451	671,186
Equipment-Dean, BIT	0	206,114	206,114		١	^	^	0	٥	0	0	ů	0	0	0	0	0
Equipment-IT, Desidop Services	716,532	247,005	963,537	7.997	20,372	302.558	73,321	78,396		٥	٥	0	٥	0	0	0	206,114
Equipment-Sustainability	0	134,023	134.023	a	9,328	8,658	102	0,500	0			0	١	,	0	483,146	480,391
TOTAL BY DEPARTMENT	39,810,048	(1,138,014)	38,672,034	727,313	3,306,103	1,975,074	1,628,683	1,489,528		0	0	0		0	0	18,086 9,126,700	115 935 29,545,334
Class: WI=Work Improvement, CI=Cost Im	<del></del>	h			-,,	,,-,-,-,-,1		Priority: 1.2,3 w					Status OP = O;			9,128,790	29,040,334
						·			1			· · · · · · · · · · · · · · · · · · ·	Unatua OF - O		UPINORFICERIOC		

#### Attachment FPO - 8

## MILWAUKEE AREA TECHNICAL COLLEGE DISTRICT Fiduciary Fund - MATC Post-Employment Benefits Trust November 30, 2012 Statement of Fiduciary Net Assets

Assets Current assets Cash and cash equivalents Marshall & Ilsley Bank Seaway Bank & Trust Company Charles Schwab Investments	\$	5,168 231,465 19,778,168 20,014,801
Prepaid Expenses Interest Receivable Accounts Receivable Total current assets	_	- - - - 20,014,801
Total Assets	\$	20,014,801
Net Assets Current Liabilities Accounts Payable IBNR Payable Held in trust for Post employment benefits	\$	445,165 19,569,636
Total Net Assets	\$	20,014,801

# MILWAUKEE AREA TECHNICAL COLLEGE DISTRICT Statement of Changes in Fiduciary Net Assets Fiduciary Fund - MATC Post-Employment Benefits Trust For The Five Months Ended November 2012

Additions	
Contributions	
MATC	\$ 12,973,658
Retiree Contributions	1,095,168
Total Contributions	14,068,826
Unrealized Gain/(Loss) on Investments	10,020
Interest Income	149
Total additions	14,078,996
Deductions	
Adminstration	105,167
Benefit payments	3,919,239
Total deductions	4,024,407
Change in net assets	10,054,589
Net assets Held in Trust for Post Employment Benefits- Beginning of the year	9,515,047
No. 10 Hills To 10 Doing to 10 Doing to 10 House	•
Net assets Held in Trust for Post Employment Benefits- End of the year	\$ 19,569,636