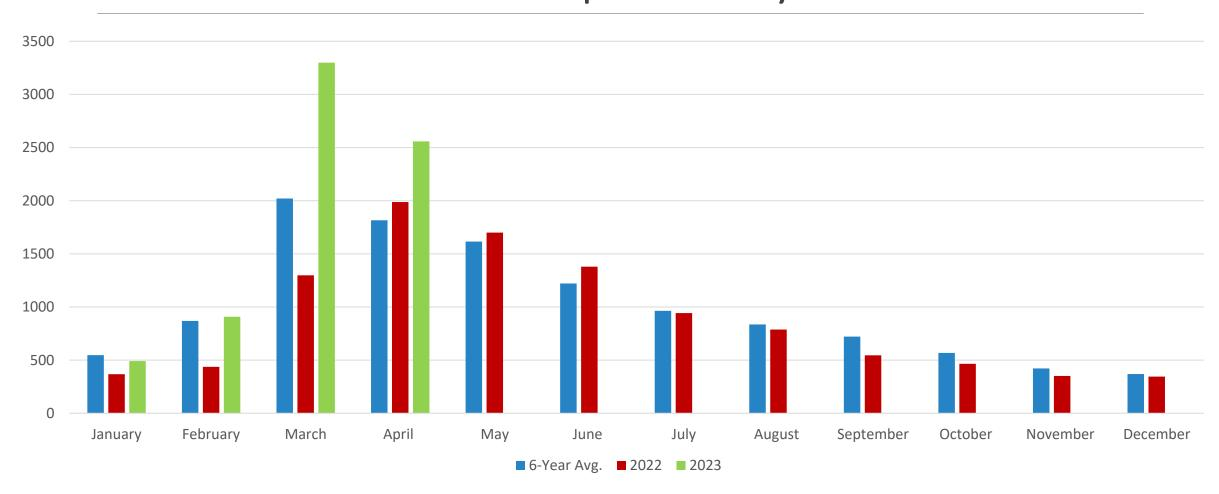
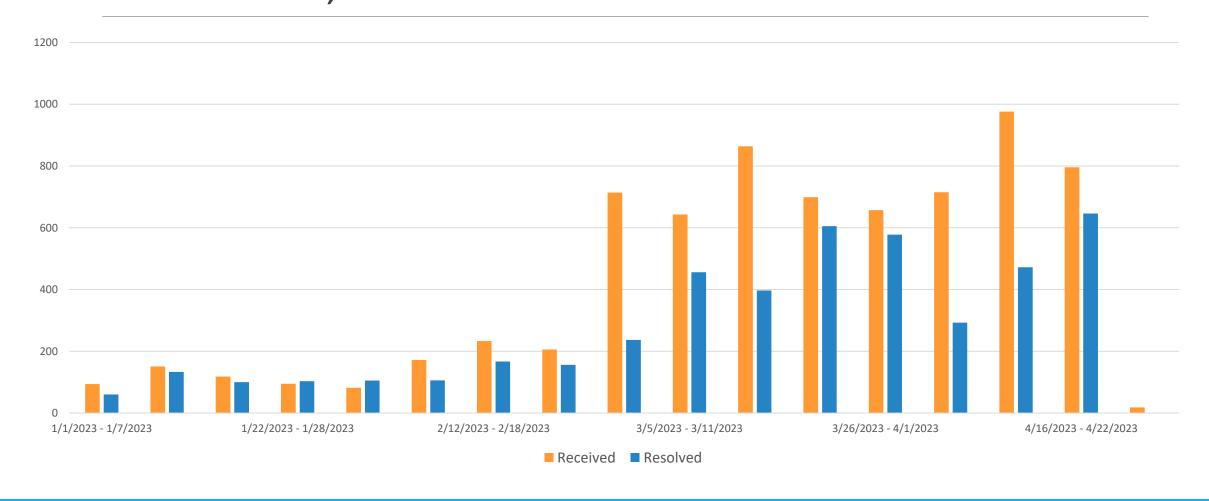
DPW – Street Maintenance

2023 POTHOLE REQUESTS/RESPONSES

Pothole Service Requests by Month



Weekly Pothole Requests Received vs. Resolved, 2023



Pothole Requests Resolved

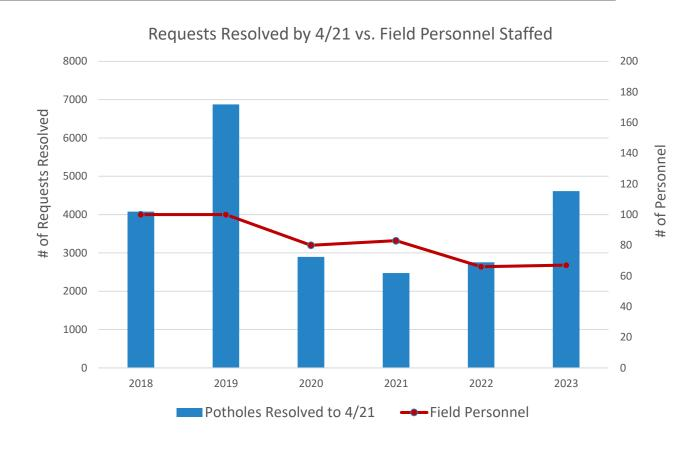
Year	Pothole Requests Resolved by 4/21	Field Personnel	Requests Resolved/Person Staffed
2018	4078	100	41
2019	6877	100	69
2020	2895	80	36
2021	2473	83	30
2022	2756	68	41
2023	4614	67*	69

^{*85} budgeted in 2023

Average Response Time

• 2022: 8.8 days

2023 to date: 6 days



2023 Potholes Resolved – Central District

Boundaries

- Greenfield to Keefe, excluding area west of 60th
- Total pothole requests resolved: 1,291

