# Frank Productions - Deer District (Block 3)

## DPD ZONING SUBMITTAL FOR PORTION OF BLOCK 3 OF MILWAUKEE BUCKS ARENA **DEVELOPMENT - GPD**

#### **SHEET INDEX**

AS-1 CONTEXT PHOTOS

#### **CIVIL DRAWINGS**

- PLAT OF SURVEY WITH TOPOGRAPHY
- C102 SITE LAYOUT PLAN
- C104 SITE GRADING PLAN
- C105 SITE UTILITY PLAN

#### LANDSCAPE DRAWINGS

LANDSCAPE PLAN LANDSCAPE DETAILS

#### ARCHITECTURAL DRAWINGS

- FIRST FLOOR TRANSPARENCY PLAN
- FIRST AND SECOND FLOOR PLAN
- **MEZZANINE AND SUITE LEVEL**
- **WEST AND EAST ELEVATION** NORTH AND EAST ELEVATION
- SOUTH ELEVATION AND SITE SECTION
- ARCHITECTURAL RENDERING
- ARCHITECTURAL RENDERING









### DPD ZONING SUBMITTAL

PROJECT NUMBER: 2-20225-02 09/14/2022

| 4 | 5 | 6

euic

minutation | made on | grounday | domor |

PROJECT INFORMATION

Frank Productions - Deer District (Block 3)

FRANK PRODUCTIONS





ISSUANCE AND REVISIONS

DATE DESCRIPTION

DPD ZONING SUBMITTAL

FOR PORTION OF BLOCK 3

OF MILWAUKEE BUCKS

ARENA DEVELOPMENT - GPD

KEY PLA

3

PROGRESS DOCUMENTS
NOT FOR CONSTRUCTION

These documents reflect progress and intent and may be subject to change, including additional detail. These are not final construction documents and shall not be used for final bidding or construction-related purposes.

SHEET INFORMATION

PROJECT MANAGER

PROJECT NUMBER

CONTEXT PHOTOS

AS-1


© 2022 Eppstein Uhen Architects, Inc.

fisery.forum


BLOCK 3



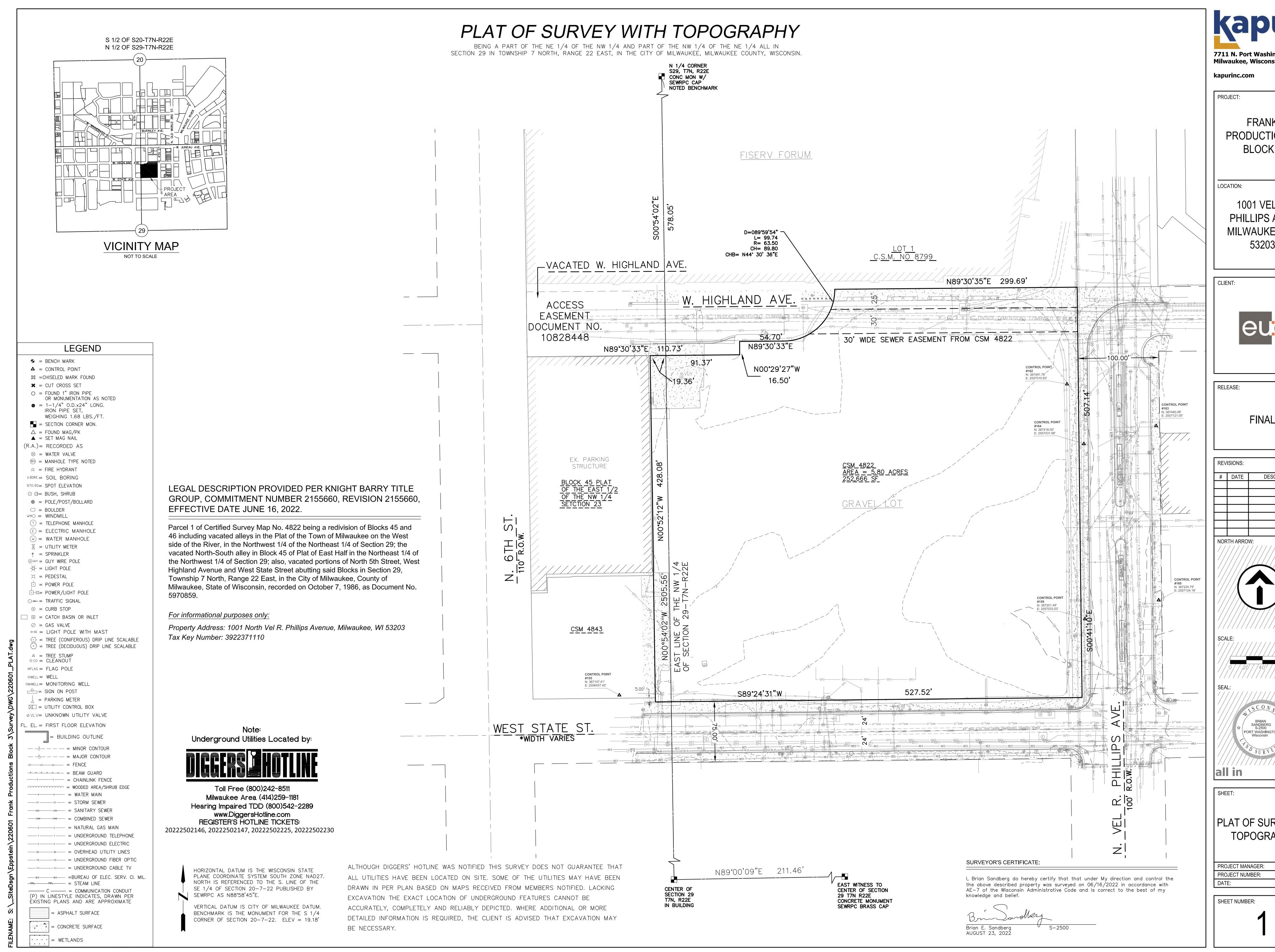
**Aerial View** 



**Looking West from Vel Phillips Ave** 



**Looking West from Vel Phillips Ave** 



7711 N. Port Washington Road Milwaukee, Wisconsin 53217

**FRANK** PRODUCTIONS -BLOCK 3

1001 VEL R. PHILLIPS AVE., MILWAUKEE, WI 53203

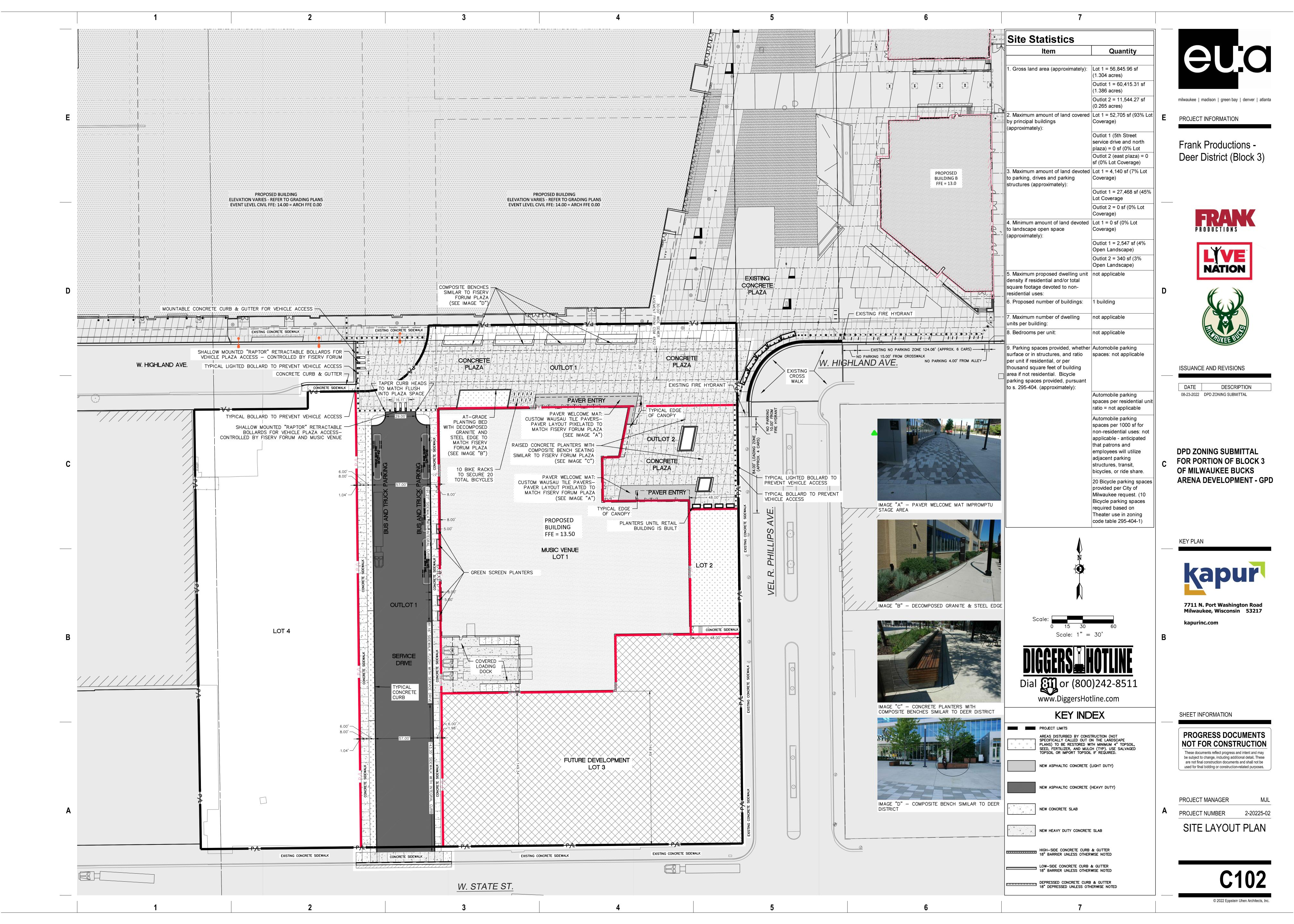


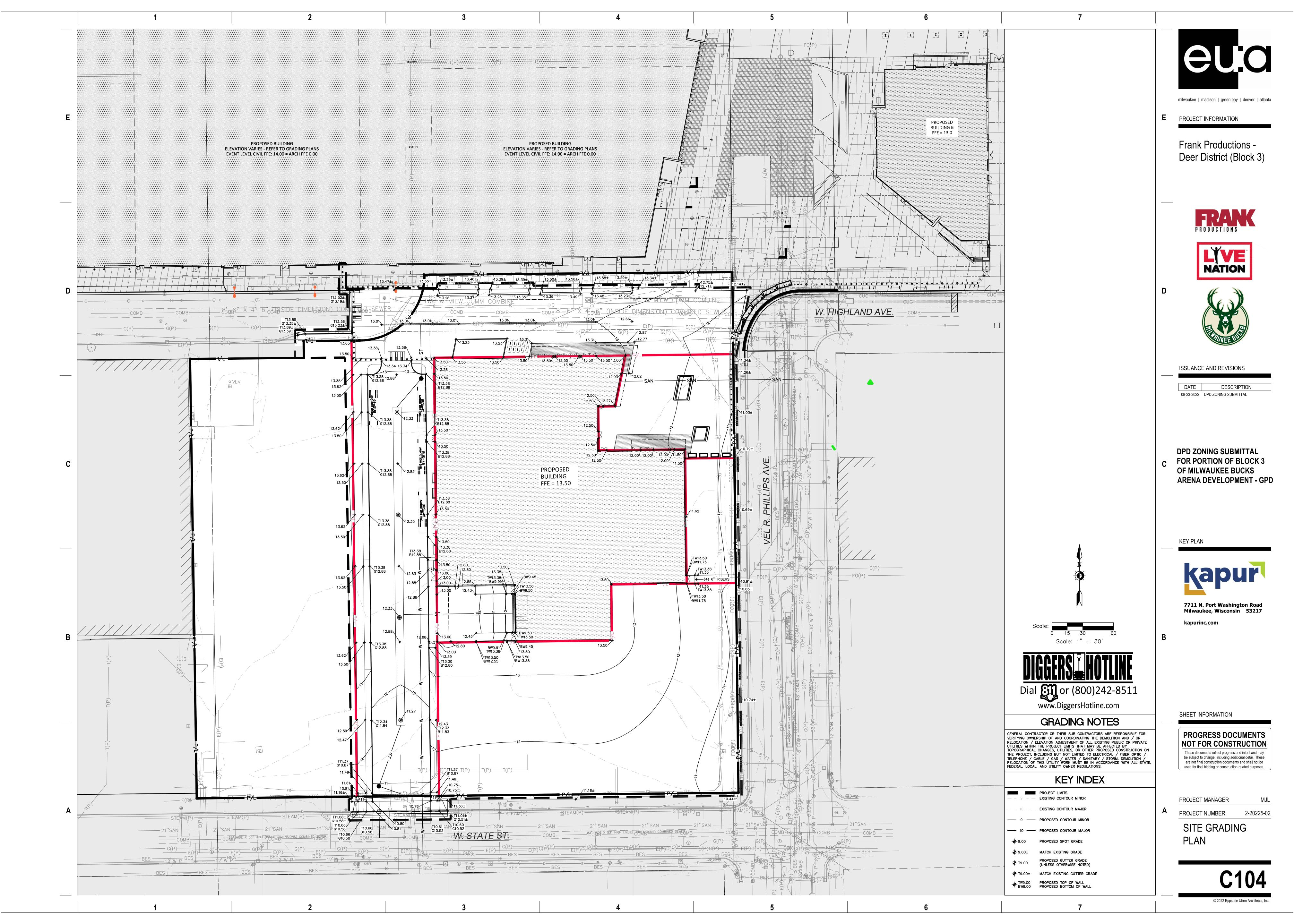
DESCRIPTION

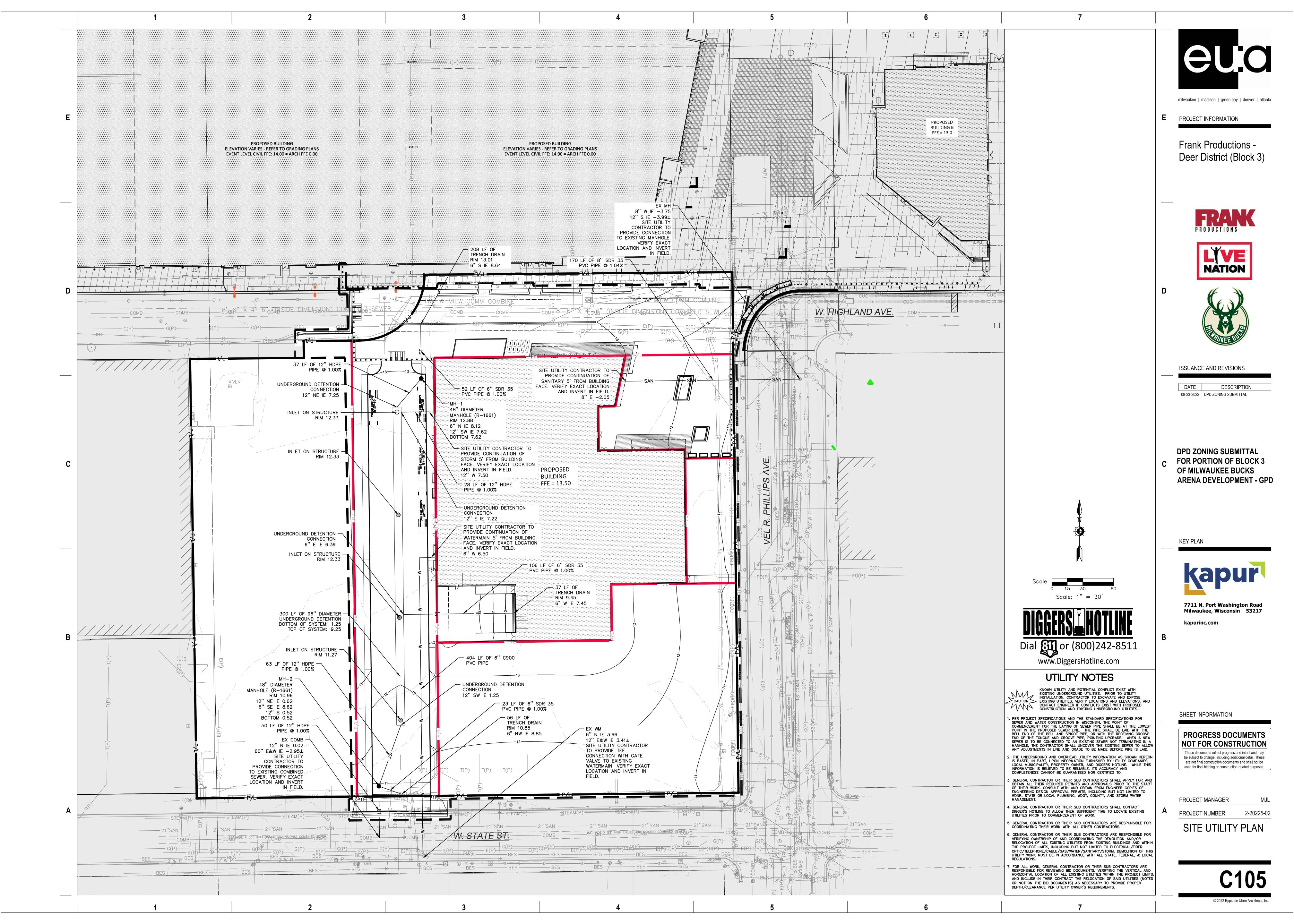
| PLAT OF SURVEY W/ TOPOGRAPHY

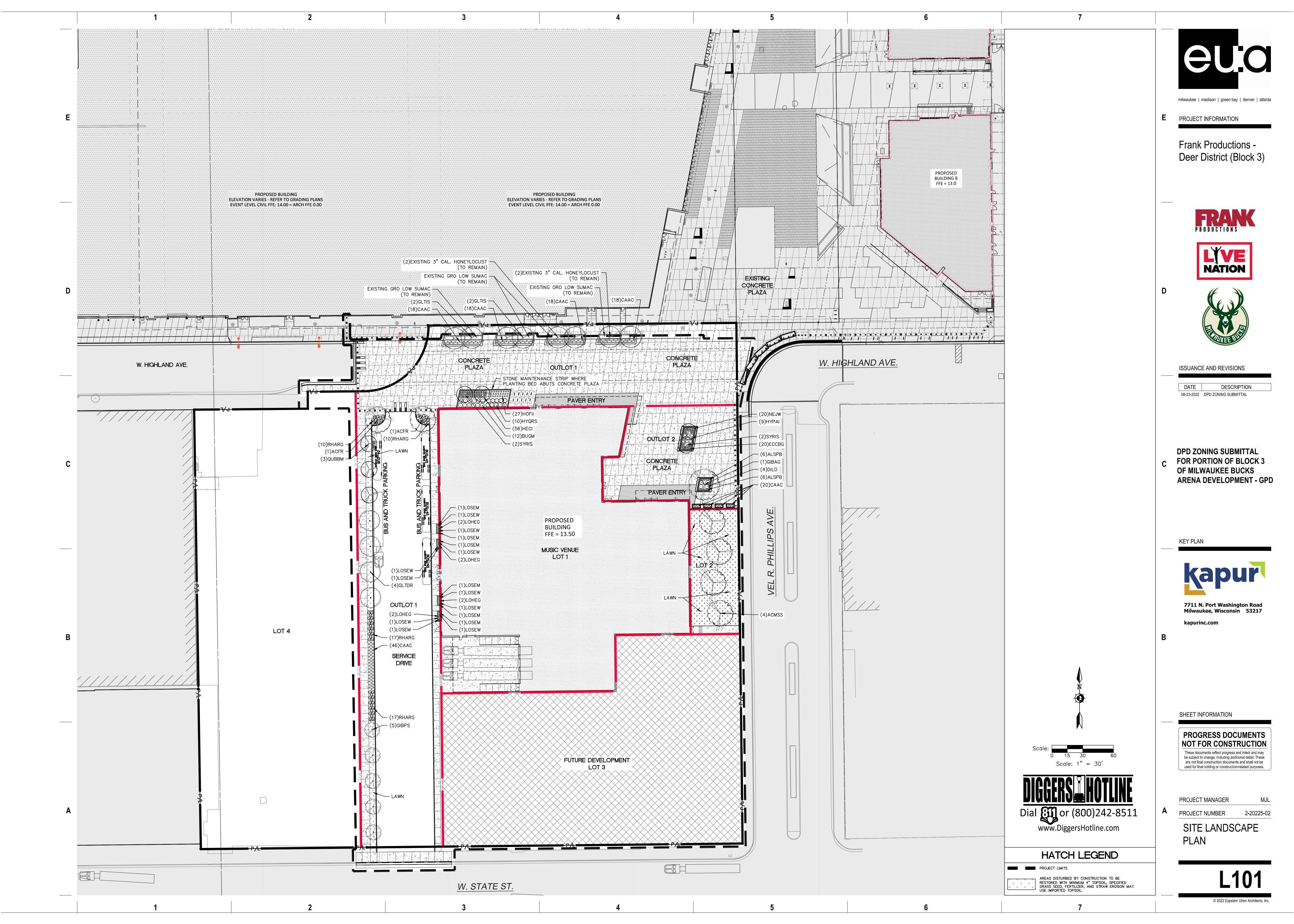
PROJECT MANAGER: PROJECT NUMBER: 22.0601

08/23/2022











milwaukee | madison | green bay | denver | atlanta

PROJECT INFORMATION

Frank Productions -Deer District (Block 3)



GROMMETED SYNTHETIC STRAPS —

AT LEAST 2" WIDE AROUND THE

TREE, ATTACH STRAPPING TO

3 EACH 2"X2" WOOD ——

STAKES SET A MINIMUM 12"

STAKE WITH WIRE

INTO SUBSOIL

ROOT

BALL

SET ROOT COLLAR 2" -

ABOVE FINISHED GRADE

INSTALL MULCH 3" THICK.

RETURN EXISTING SOIL

AMENDED PER SPECS

BALL SEATED FIRMLY ON

FERTILIZER PACKETS PER

INSTALL ONE SLOW RELEASE -

SCARIFIED UNDISTURBED SUBGRADE

SHRUB, BENEATH THE ROOT BALL.

KEEP 2" AWAY FROM TRUNK.

/ INSTALL 3 SLOW RELEASE

6' TREE AND ABOVE,

AWAY FROM TRUNK

BALL TO PIT EDGE.

SPECIFIED SOIL MIXTURE

-BALL SEATED FIRMLY ON -

FERTILIZER PACKETS PER

ADJACENT TO ROOT BALL.

- in open turf install 3'-0"  $-\!-$ 

DIA SHREDDED HARDWOOD BARK MULCH RING, 3" THICK, KEEP 2"

—BACKFILL PLANTING PIT WITH —

SCARIFIED UNDISTURBED SUBGRADE

PREPARE SOIL IN THE ENTIRE BED USING PROCEDURES OUTLINED IN THE SPECIFICATIONS

engagagagaga

\_\_\_ | | | \_\_\_ | | | \_\_\_ |

— BIND EXISTING SOIL WITH NEW |

PERENNIAL PLANTING
N.T.S.

SOIL AND AMENDMENTS

--- ROUGHEN SOIL SURFACE TO

BALLED AND BURLAPPED PLANT

SET ROOT COLLAR -

SLIGHTLY ABOVE

FINISHED GRADE

RETURN EXISTING

SOIL AMENDED

PER SPECS

DECIDUOUS TREE PLANTING, STAKING, & PLANTING ON A SLOPE

CONTAINER PLANT

- INSTALL MULCH 1"

3" THICK OUTSIDE

LEAFY CANOPY OF

PERENNIAL

THICK, INCREASE TO

—EXISTING UNDISTURBED SUBSOIL — -PROVIDE 12" CLEARANCE FROM ROOT-

12" ROOT 12

REMOVE PLANT FROM POT.

ABOVE FINISHED GRADE

MMM PAVING

— BEFORE PLANTING, ADD 3" TO 4"

OF AMENDMENTS TO BED AND TILL

-LOOSEN AND PULL OUT ROOTS TO

SCARIFIED UNDISTURBED SUBGRADE

PREVENT PLANT FROM BECOMING

INTO TOP 2" OF PREPARED SOIL

REFER TO SPECIFICATIONS

— BALL SEATED FIRMLY ON

- INSTALL ONE SLOW RELEASE FERTILIZER PACKETS PER SHRUB,

BENEATH THE ROOT BALL.

ROOT BOUND

SET ROOT COLLAR SLIGHTLY



ISSUANCE AND REVISIONS

DATE	DESCRIPTION
08-23-2022	DPD ZONING SUBMITTAL

**DPD ZONING SUBMITTAL** FOR PORTION OF BLOCK 3 OF MILWAUKEE BUCKS **ARENA DEVELOPMENT - GPD** 

KEY PLAN



7711 N. Port Washington Road Milwaukee, Wisconsin 53217

kapurinc.com

SHEET INFORMATION

#### PROGRESS DOCUMENTS NOT FOR CONSTRUCTION

These documents reflect progress and intent and may be subject to change, including additional detail. These are not final construction documents and shall not be used for final bidding or construction-related purposes.

PROJECT MANAGER

PROJECT NUMBER

SITE LANDSCAPE **DETAILS** 

© 2022 Eppstein Uhen Architects, Inc.

Plant Schedule Code Scientific Name **Common Name** Quantity | Spacing | Install Size **Mature Size** (Height/Spread) Canopy Trees: (Install according to detail 3/L201) 40'-50'/35'-40' ACFR Acer x freemanii 'Jeffersred Autumn Blaze Maple Per Plan 2.5" caliper B&B 4" caliper B&B 50'/40' ACMSS Acer miyabei 'Morton' State Street Miyabei Maple Per Plan Ginko biloba 'Autumn Gold' Autumn Gold Ginko (male) Per Plan 2.5" caliper B&B 50'/30' 40'/15' Ginkgo biloba 'Princeton Sentry' Princeton Sentry Ginkgo Per Plan 2.5" caliper B&B 45'/20' 2.5" caliper B&B Gleditsia triacanthos 'Draves' Street Keeper Honeylocust Per Plan 60'/35' Gleditsia tricanthos 'Shademaster' PP1,515 Per Plan 2.5" caliper B&B Shademaster Honeylocust Per Plan QUBBM Quercus bicolor 'Bonnie and Mlke' Beacon Swamp White Oak 2.5" caliper B&B 35'/15' Ornamental Trees: (Install according to detail 3/L201) Ivory Silk Japanese Tree Lilac Per Plan 2.5" caliper B&B 25'/15' SYRIS Syringa reticulata 'Ivory Silk' Deciduous Shrubs: (Install according to detail 4/L201) DILO Diervilla lonicera 2'-3'/4'-5' Dwarf Bush Honeysuckle Per Plan 18" tall pot HYPAI Hydrangea paniculata 'ILVOBO' PP22,782 18" tall pot 3'/3'-4' Bobo Hydrangea 9 Per Plan HYQRS Hydrangea quercifolia 'Ruby Slippers' 3.5'/4'-5' Ruby Slippers Oakleaf Hydrangea Per Plan 18" tall pot RHARG Rhus aromatica 'Gro-Low' Gro-Low Sumac 54 Per Plan 18" spread pot 2'-3'/6'-8' Evergreen Shrubs: (Install according to detail 4/L201) 12 Per Plan 3' tall B&B 5'/3' BUGM Buxus x 'Green Mountain' Green Mountain Boxwood Perennials: (Install according to detail 5/L201) ALSPB Allium x 'Summer Peek-a-Boo' 8"-12"/18"-24" Summer Peek-a-Boo Globe Lily 12 Per Plan #1 cont. 138 5'-6'/18"-24" Calamagrostis x acutiflora Karl Foerster Karl Foerster Reed Grass Per Plan #1 cont. ECCBG Echinacea x 'CBG Cone 2' PP18,546 20 14"-20"/12"-18" Pixie Meadowbrite Coneflower Per Plan #1 cont. 56 12"-14"/14"-18" Heuchera 'Citronelle' PP17,934 Per Plan #1 cont. Citronelle Coralbells HOFII 27 12"-18"/24" Hosta x 'Fire and Ice' Fire and Ice Hosta Per Plan #1 cont. LOHEG Lonicera x heckrotti 'Gold Flame' Gold Flame Honeysuckle Vine Per Plan #1 cont. 15'/3'-5' Lonicera sempervirens 'Magnifica' 4'-7'/1'-6' Per Plan #1 cont. Magnifica Honeysuckle Vine LOSEW Lonicera sempervirens 'Major Wheeler' 6'-10'/5'-10' Major Wheeler Honeysuckle Vine Per Plan #1 cont. 20 15"-18"/30"-36" Nepeta x 'Junior Walker' Junior Walker Catmint Per Plan #1 cont. NOTE: Installation contractor is responsible for verifying plant count from plan. Plan quantities take precedence over list.

REFER TO SPECIFICATIONS FOR ADDITIONAL INFORMATION

- 1. ALL PLANT MATERIAL SHALL BE OBTAINED FROM A NURSERY LOCATED IN ZONE 5, CONFORM TO APPLICABLE REQUIREMENTS OF THE CURRENT EDITION OF THE AMERICAN STANDARD FOR NURSERY STOCK, AND BOTANICAL NAMES SHALL BE ACCORDING TO THE CURRENT EDITION OF "STANDARDIZED PLANT NAMES" PREPARED BY THE AMERICAN JOINT COMMITTEE ON HORTICULTURE NOMENCLATURE.
- 2. CONTRACTOR TO PROVIDE TO THE LANDSCAPE ARCHITECT SAMPLES OF ALL BARK AND MINERAL/STONE MULCHES, DECORATIVE GRAVELS, MAINTENANCE STRIP STONE, OR OTHER GROUND COVER MATERIALS FOR APPROVAL PRIOR TO INSTALLATION.
- 3. BARK MULCH TO BE FRESHLY ACQUIRED HARDWOOD SHREDDED BARK MULCH. NOT DOUBLE MILLED, EXCESSIVE DIRT AND DUST LIKE MATERIAL OR OLD MATERIAL IS NOT ACCEPTABLE.
- 4. LANDSCAPE EDGING TO BE STEEL EDGING IN THE COLOR BLACK. MAINTENANCE STRIP EDGING TO BE STEEL EDGING IN THE COLOR BLACK. REFER TO SPECIFICATION 32 93 00 PLANTS FOR ADDITIONAL
- 5. ALL PLANTING AREAS TO RECEIVE A 3-INCH THICK LAYER OF HARDWOOD SHREDDED BARK MULCH OVER TYPAR WEED BARRIER FABRIC WITH EDGING. EDGING TO BE INSTALLED BETWEEN DIFFERENT TYPES OF MULCHES, BETWEEN MULCHES AND TURF, AND/OR WHERE SPECIFICALLY NOTED ON THE PLAN. REFER TO SPECIFICATION 32 93 00 PLANTS FOR ADDITIONAL INFORMATION.
- 6. INSTALL SHOVEL CUT EDGE AROUND ALL INDIVIDUAL TREES AND SHRUBS IN LAWN AREAS AND ALONG PAVEMENT WHERE PLANTING AREAS ABUT TO PREVENT HARDWOOD SHREDDED BARK MULCH FROM SPILLING OUT OF PLANTING AREA.
- 7. CONTRACTOR RESPONSIBLE FOR MAINTENANCE OF PLANT MATERIAL FOR 90 DAYS FROM INSTALLATION, INCLUDING WATERING, WEEDING, ETC. CONTRACTOR IS RESPONSIBLE FOR MAINTENANCE OF SEEDED AREAS FOR 60 DAYS FROM INSTALLATION, INCLUDING WATERING, WEEDING, ETC. CONTRACTOR TO PROVIDE AND REVIEW MAINTENANCE INSTRUCTIONS WITH THE OWNER PRIOR TO THE COMPLETION OF THESE MAINTENANCE PERIODS. REFER TO SPECIFICATIONS FOR ADDITIONAL REQUIREMENTS.
- 8. CLEANLY PRUNE AND REMOVE DAMAGED BRANCHES, DEAD WOOD, AND ROOTS IMMEDIATELY PRIOR TO PLANTING. DO NOT CUT LEADERS OR LEAVE "V" CROTCHES OR DOUBLE LEADERS UNLESS A MULTI-STEM TREE IS SPECIFIED.
- 9. REMOVE BURLAP, WIRE BASKET, ROPE, TWINE, AND ALL SYNTHETIC MATERIAL FROM THE ROOTS, TRUNK, OR CROWN OF PLANT.
- 10. REMOVE EXCESS SOIL ABOVE ROOT COLLAR.
- 11. PLANT TREES AND SHRUBS SO THAT THE ROOT COLLAR IS 2" ABOVE FINISHED GRADE OR SEVERAL INCHES ABOVE GRADE IF PLANT IS INSTALLED IN POOR SOILS.

- 12. PLANT TREES AND SHRUBS WITH SAME ORIENTATION AS WHEN HARVESTED FROM THE NURSERY OR TO SHOWCASE THE MOST AESTHETIC VIEW.
- 13. PLANT ALL TREES WITH THREE SLOW RELEASE FERTILIZER PACKETS, SPACED EQUIDISTANT AROUND THE EDGE OF THE ROOT BALL.
- 14. PLANT ALL SHRUBS WITH ONE SLOW RELEASE FERTILIZER PACKET, PLACED BELOW THE ROOTING SYSTEM.
- 15. WATER AND TAMP BACKFILL AND ROOTS OF ALL NEWLY SET PLANT MATERIAL SO THE SOIL AND ROOTS ARE THOROUGHLY SOAKED AND AIR POCKETS ARE REMOVED.
- 16. FOR INDIVIDUAL TREES & SHRUBS PLANTED IN TURF AREAS, PROVIDE CONTINUOUS 3" SOIL SAUCER TO CONTAIN WATER & MULCH (TREES ON SLOPES SHALL BE SAUCERED ON THE DOWNHILL SIDE)
- 17. INSTALL 3" THICK SHREDDED HARDWOOD BARK MULCH RING 3'-0" DIA. FOR DECIDUOUS TREES AND ALL INDIVIDUAL SHRUBS IN LAWN AREAS, 5'-0" DIA. FOR TREES. KEEP MULCH 2" AWAY FROM TRUNKS.
- 18. STAKING ONLY STAKE EVERGREEN TREES 5'-0" OR GREATER IN HEIGHT OR TREES THAT ARE UNABLE TO REMAIN UPRIGHT AFTER PLANTING. TREES WILL BECOME STRONGER FASTER WHEN THE TOP 2/3 OF THE TREE IS FREE TO SWAY. DO NOT ATTACH WIRE DIRECTLY TO TREES OR THROUGH HOSES — UTILIZE GROMMETED, SYNTHETIC STRAPS AT LEAST 2" WIDE AROUND THE TREE, ATTACH STRAPPING TO STAKE WITH WIRE. STAKE ONLY WHEN NECESSARY. STAKES SHOULD BE DRIVEN DEEPLY INTO THE GROUND TO PREVENT DISLODGING. CHECK AT LEAST EVERY THREE MONTHS FOR BINDING OR OTHER PROBLEMS. STAKES AND TIES SHOULD BE REMOVED SIX MONTHS TO ONE YEAR AFTER PLANTING.
- 19. STONE MAINTENANCE STRIP TO BE 3-INCHES DEEP OVER WEED FABRIC WITH STEEL EDGING WHERE MAINTENANCE STRIP ABUTS LANDSCAPE AREA. (NO STEEL EDGING WHERE MAINTENANCE STRIP ABUTS PAVEMENT OR BUILDINGS.) CONTRACTOR TO INSTALL MAINTENANCE STRIP WHERE INDICATED ON THE SITE LANDSCAPE PLAN SHEETS.
- 20. STONE MAINTENANCE STRIP TO BE SPARDUST RED FROM HALQUIST STONE OR EQUIVALENT. CONTRACTOR TO CONTACT HALQUIST STONE N51 W23563 LISBON ROAD SUSSEX, WI 53089 TELEPHONE (262)246-9000 EMAIL: INFO@HALQUISTSTONE.COM.
- 21. REFER TO SPECIFICATIONS 32 93 00 PLANTS AND 32 92 00 TURF AND GRASSES FOR ADDITIONAL INFORMATION.