

## CERTIFICATE OF APPROPRIATENESS APPLICATION FORM

Incomplete applications will not be processed for Commission review.

Please print legibly.

	oress of property: 2729 N. Therman B	lo el	
<b>NAM</b> Nam	ME AND ADDRESS OF OWNER:  ne(s): Morvin Eldrid	ga Rich	6/5
Addr	ress: 2729 N. Shar man	Plod-	
City:	ill: Echols m@gmail. Co	State: Wij	ZIP: 53210
Ema	ill: Echols m@gmail. Co	6br	
Teler	phone number (area code & number) Day	rtime: 414-44	1-1390 Evening: 50 mc
APP	PLICANT, AGENT OR CONTRACTOR: (if	f different from owr	ner)
Nam	ne(s):		
Addr	ress:		
City:		State:	ZIP Code:
Emai	ail:		
	ail:ephone number (area code & number) Day		
Teler ATT at 41	ephone number (area code & number) Day  **ACHMENTS: (Because projects can vary 14-286-5712 for submittal requirements)	rtime:	Evening:
Telep	Pephone number (area code & number) Day  FACHMENTS: (Because projects can vary 14-286-5712 for submittal requirements)  REQUIRED FOR MAJOR PROJECTS	rtime:	Evening:, please call the HPC Office
Teler ATT at 41	ephone number (area code & number) Day  **ACHMENTS: (Because projects can vary 14-286-5712 for submittal requirements)	rtime:	Evening:
Teler ATT at 41	Pephone number (area code & number) Day  FACHMENTS: (Because projects can vary 14-286-5712 for submittal requirements)  REQUIRED FOR MAJOR PROJECTS	vime: in size and scope  3: des of the building ull size and 1 reduce	Evening:, please call the HPC Office  (annotated photos recommended to 11" x 17" or 8 ½" x 11")
Teler ATT at 41	Phone number (area code & number) Day  ACHMENTS: (Because projects can vary 14-286-5712 for submittal requirements)  REQUIRED FOR MAJOR PROJECTS  Photographs of affected areas & all sides  Sketches and Elevation Drawings (1 for	vime:  in size and scope  S:  des of the building  ull size and 1 reductings is also request	Evening:, please call the HPC Office  (annotated photos recommended to 11" x 17" or 8 ½" x 11")
Teler ATT at 41	Photographs of affected areas & all sic Sketches and Elevation Drawings (1 fu A digital copy of the photos and drawings)	rtime:	Evening:, please call the HPC Office  (annotated photos recommended to 11" x 17" or 8 ½" x 11")
ATTA at 41	Phone number (area code & number) Day  TACHMENTS: (Because projects can vary 14-286-5712 for submittal requirements)  REQUIRED FOR MAJOR PROJECTS  Photographs of affected areas & all sic  Sketches and Elevation Drawings (1 for A digital copy of the photos and drawing Material and Design Specifications (see	vitime:	Evening:, please call the HPC Office  (annotated photos recommended to 11" x 17" or 8 ½" x 11") ed.

PLEASE NOTE: YOUR APPLICATION CANNOT BE PROCESSED UNLESS

<u>BOTH PAGES</u> OF THIS FORM ARE PROPERLY COMPLETED

AND SIGNED.

## 5. DESCRIPTION OF PROJECT:

Tell us what you want to do. Describe all proposed work including materials, design, and dimensions. Additional pages may be attached via email.



6. SIGNATURE OF APPLICANT:

Mour	l ren	A	Pehols	_
Signature				

May V/M Please print or type name 8-11-2022

print or type name

This form and all supporting documentation MUST arrive by 4:00 pm (11:59 pm via email) on the deadline date established to be considered at the next Historic Preservation Commission Meeting. Any information not provided to staff in advance of the meeting will not be considered by the Commission during their deliberation. Please call if you have any questions and staff will assist you.

Mail or Email Form to:

Historic Preservation Commission City Clerk's Office 841 N. Broadway, Rm. B1 Milwaukee, WI 53202

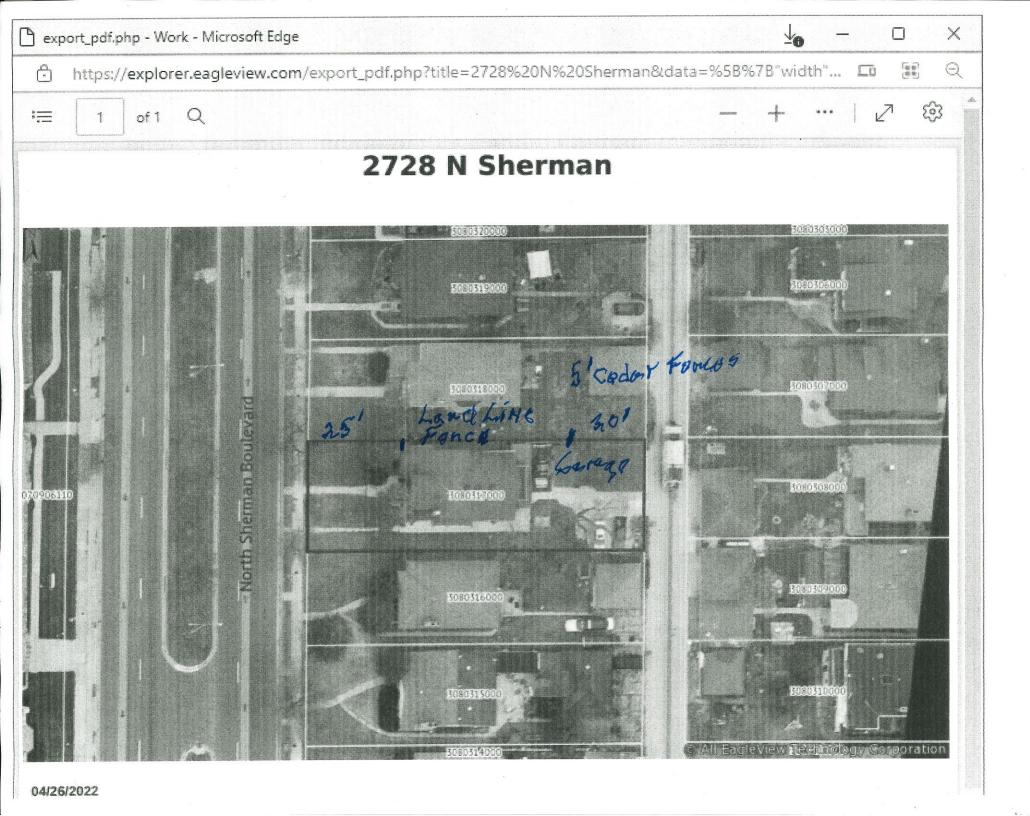
PHONE: (414) 286-5712 or 286-5722


hpc@milwaukee.gov

www.milwaukee.gov/hpc

Or click the SUBMIT button to automatically email this form for submission.








## **Fences**



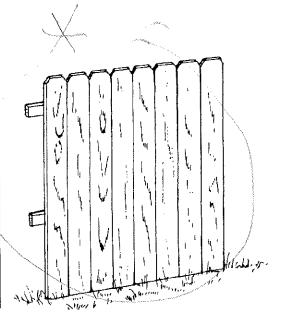


Board and lattice, also called a "treillage fence"



## **Common Privacy Fences**

A privacy fence, which is intended to obstruct the view into a yard, should only be built in rear yards. The privacy fences on this page are compatible with most houses built before 1940. Most of these styles are available at building supply stores in readymade sections or can be built from stock lumber. The finished side of a privacy fence must always face out to the public right-ofway or the neighboring property.



Dog Ear Vertical Board

