

### **Vision Zero Action Plan Draft**

























# Agenda

- Vision Zero Overview
- Impact of Traffic Violence on Our Community
- Community Engagement in the Planning Process
- Strategies and Actions
- Implementation & Next Steps



#### Vision Zero Overview

The goal of zero deaths or lifechanging injuries from traffic crashes

#### **Benefits include:**

- Prevent unnecessary harm
- Expand safe transportation options
- Prioritize efforts with data

#### Vision Zero Core Tenets





Humans make mistakes





Responsibility is shared





Redundancy is crucial



#### What is traffic violence?

Traffic Violence is a term that focuses on the human impact, including injuries and death that are caused by traffic crashes.

Vision Zero seeks to center the human health impacts of transportation, not crashes or property damage



# Why use the term "crash" and not "accident"?

"Crashes are not 'accidents' but a preventable and violent public health crisis. While we will not end this crisis with words, they do matter. The first step to putting in place the systematic solutions to end this epidemic is to recognize that we have a problem that we can fix," according to Amy Cohen, co-founder of Families

for Safe Streets.

### Where is traffic violence happening?

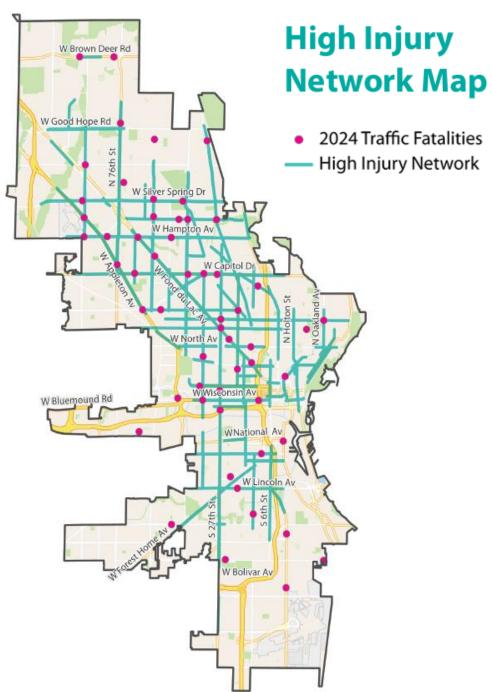
9% of streets account fo

59% traffic deaths



The City of Milwaukee does not own or control all streets in the high injury network.

High injury networks (HINs) are the street segments where the most people are killed or injured in traffic crashes.



### Who is impacted?

People walking or biking are disproportionately likely to be killed or seriously injured in crashes

> When in a crash, the chance of dying or being severely injured is:

if you were walking



if you were biking



**17% 6.7% .83%** 

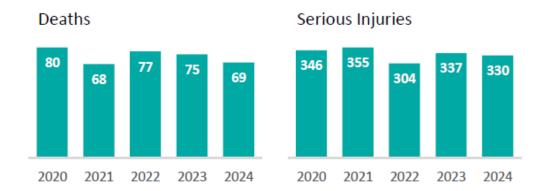
if you were driving



Moreover, pedestrian and bicyclist crashes that occur in the dark and in low-light conditions are especially severe. 2

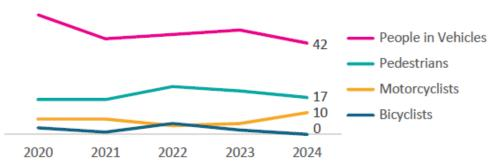


#### City of Milwaukee Preliminary 2024 Traffic Violence Summary



|   | 5-Yr Annual Avg<br>(2020-2024) | 2023 | 2024 | Change from<br>Previous Year |
|---|--------------------------------|------|------|------------------------------|
| Deaths                                  | 73.8                           | 75   | 69   | 8% Decrease                  |
| Serious Injuries                        | 334.4                          | 337  | 330  | 2% Decrease                  |
| Deaths and Serious<br>Injuries Combined | 408.2                          | 412  | 399  | 3% Decrease                  |

#### Deaths by Mode

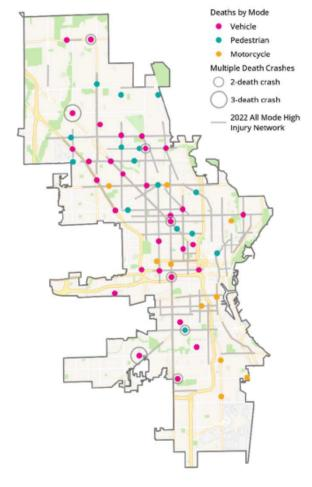


**59%** 

of 2024 traffic deaths occurred on the High Injury Network 49%

of 2024 traffic deaths were speeding-related

#### 2024 Deaths





# The Plan

- Community driven
- 7 overarching goals
- 100 action items

#### **Plan Process**



Brainstorm and Problem Identification

Thousands of residents have shared hundreds of ideas for safer streets in the last decade.

Review previously adopted plans and progress.



Community **Engagement Round** 

Launch Vision Zero **Community Advisory** Committee

Community Survey & Outreach

Launch Mayor's Workgroup



Review and Select Strategies & Actions

Leaders from City Departments refined and selected the most important and feasible strategies from past plans and community engagement round 1



Draft Plan



Community Engagement Round 2




Community Members review the plan, strategies and actions to make sure it reflects community priorities

Adoption

#### Informed by Almost 2,000 Residents

- •3 Open Houses at Milwaukee Public Library-Mitchell Street Branch, Office of African American Affairs, Independence First
- In-person surveying at libraries, parks and community meetings
- An online survey
- •Two Advisory Groups:
  - Vision Zero Community Advisory Committee
  - Mayor's Vision Zero Workgroup



### **The Community Wants**

- Streets that are designed for safety over speed
- 2. Traffic laws enforced
- 3. Alternatives to driving improved
- 4. High-tech solutions explored

#### **Key Survey Findings**

- 71% would walk or bike more if it was safer.
- 72% avoid certain streets because of traffic safety issues
- 61% know someone who has been seriously impacted by traffic crashes in the City of Milwaukee or have been seriously impacted themselves.

# The Vision Zero Action Plan is here – share your feedback!

With **7 strategic goals** and **100 actions** to eliminate traffic deaths and serious injuries, this plan aims to make streets safer for all.



View the draft plan and share your opinions.



#### WFBINAR

Join us for a webinar to explore the Action Plan! A recording will be available after the event.

Monday, April 7 12pm-1pm

https://bit.lv/MKEVZWebinar

#### IN-PERSON

Attend an Open House for 15 minutes to an hour with no formal presentation. (Spanish translation provided)

Tuesday, April 15 • 4pm-7pm Northside Open House

Villard Square Library, 5190 N. 35th St.


Tuesday, April 22 • 4pm-7pm Southside Open House

Mitchell Street Library, 906 W. Historic Mitchell St.

Reasonable accommodations provided for persons with disabilities upon request. Call 414-286-3475 or email ADACoordinator@milwaukee.gov.



View the plan and take the online survey: milwaukee.gov/VisionZero






## **Action Plan Recommendation Summary**

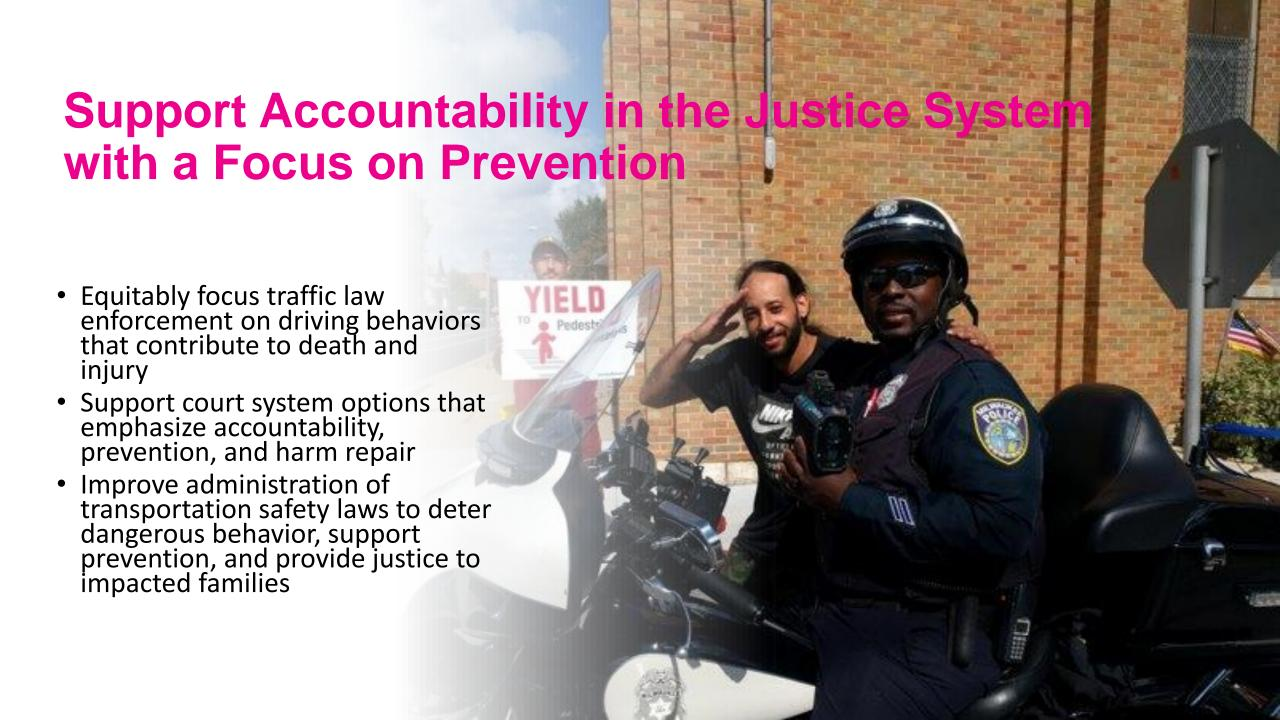
| Vision Zero Overarching Goals |  | Primary Department  |  |
|-------------------------------|--|---|--|
| 1                             | Build Safe Streets for All Users, Prioritizing the High Injury Network (HIN) | Department of Public Works  |  |
| 2                             | Support Accountability in the Justice System with a Focus on Prevention      | City Attorney, Milwaukee Police Department,<br>Municipal and Criminal Court |  |
| 3                             | Create Vibrant, People Centered Places                                       | Department of City Development  |  |
| 4                             | Promote Traffic Safety through Communication, Encouragement, and Education   | Multiple  |  |
| 5                             | Ensure Timely and Effective EMS and Medical Care                             | Milwaukee Fire Department,<br>Milwaukee Health Department                   |  |
| 6                             | Advocate for Safer Vehicles  | Intergovernmental Relations Division, Fleet                                 |  |
| 7                             | Champion State Law Changes   | Intergovernmental Relations Division,<br>City Attorney                      |  |



# Build Safe Streets for All Users, Prioritizing the Most Dangerous Streets

- Prioritize Safety Improvements on the High Injury Network (HIN)
- Operationalize the Complete Streets Handbook
- Proactively address safety concerns in highrisk areas
- Improve lights, signs, and signals to reduce speeds and promote pedestrian safety
- Utilize the Citywide Transportation and Mobility Plan to prioritize projects and address action items in the VZAP
- Prioritize transportation options





# Foster Vibrant, People-Centered Places

- Enact land use policies that support dense, mixed-use development and encourage public transit
- Reimagine streets (and alleys) as places for people



Promote Traffic Safety through Communication, Encouragement, and Education

- Conduct proactive community outreach on street projects
- Educate the public on traffic laws, slower speeds, traffic violence, traffic calming effectiveness, and Vision Zero
- Build a culture of safety, centering those most impacted by traffic violence
- Support transportation education for all ages, transportation methods, and abilities







# Next steps

Adopt Implement Build on Community Assets





### **Build on community assets**

































MILWAUKEE COUNTY PARKS



# Questions? THANK YOU

Access the plan:



milwaukee.gov/VisionZero